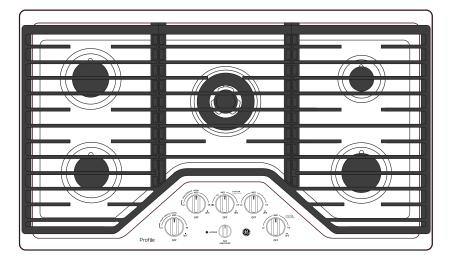
### PGP9036SL

GE Profile<sup>™</sup> 36" Built-In Tri-Ring Gas Cooktop with 5 Burners and Extra-Large Integrated Griddle

#### FEATURES AND BENEFITS

18,000-BTU Power Boil Tri-Ring Burner More cooking, less cookware Maximize your cooking space Precision simmer burner Spend less time cleaning up Dishwasher-safe grates White LED backlit heavy-duty knobs Control lock capability MAX burner system Fit Guarantee Included Griddle – JXGRIDL236 Model PGP9036SLSS – Stainless steel



#### **GUARANTEED FIT**

Replacing a similar cooktop from GE Appliances or another brand? GE cooktops are guaranteed for an exact fit or GE Appliances will pay up to \$100 toward modifications

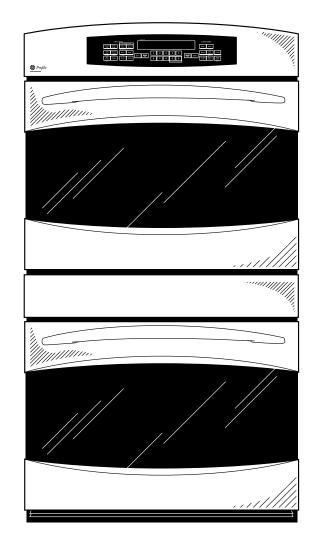
Visit geappliances.com for more info



### PT956SR GE Profile™ 30" Built-In Double Convection/Thermal Wall Oven

### **Features and Benefits**

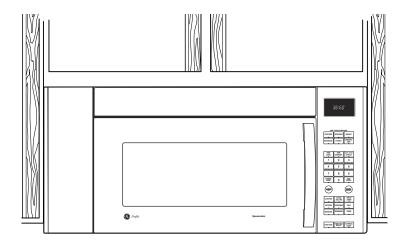
- Glass touch controls–Smooth controls are easy to use and add a sophisticated style to the kitchen
- Black gloss oven interior–Black oven interior adds a stylish touch to any kitchen
- PreciseAir<sup>™</sup> convection system–A reversing fan circulates heat and air for evenly browned and baked foods
- Heavy-duty roller rack–Racks provide easy access to items inside the oven by simplifying loading and unloading
- Flat back convection–Convection fan system is only 1" deep to provide additional room for cookware
- Convection Bake–This setting is optimal for baking casseroles or lasagnas, yeast breads, pies and pizzas with no need to turn the pan
- Convection roast–Optimal for larger cuts of meat, this setting rotates the heat around all sides, sealing in the juices, producing rotisserie results at up to 25% faster than a conventional oven
- Hidden bake oven interior–Conceals the lower oven bake element to eliminate hard-to-reach areas that collect food and spills for easy cleaning
- Upfront halogen lights–Halogen lights makes checking on the progress of your cooking effortless
- Self-clean oven–Self-clean allows you to spare yourself from the trouble and effort it takes to scrub the oven interior
- Model PT956SRSS Stainless steel







### JVM3670SK – GE Profile<sup>™</sup> 36" Spacemaker<sup>®</sup> 1.8 Cu. Ft. Over-the-Range Microwave Oven



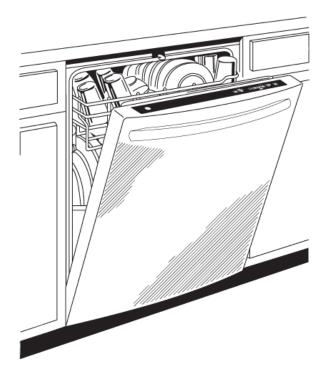
### **Features and Benefits**

- 1.8 cu. ft. Cavity/Powerful 1100 Watts\*
- New GE Profile<sup>™</sup> Appearance and Sculptured Handle
- Electronic Touch Controls
- Custom Pads and One Touch Sensor Cooking Controls for Chicken, Fish, Beverage, Popcorn, Potatoes, Reheat and Vegetables
- Recessed Turntable (On/Off) and Removable Cooking Rack
- SmartControl System with Interactive Electric Scrolling Digital Display
- Three Speed, High-Capacity Exhaust Fan with Boost (300 CFM)/Halogen Cooktop Lighting and Halogen Cavity Light
- Auto Defrost/Time Defrost/Quick Defrost
- Display On/Off (Bilingual)
- Express Cook (1-6 mins.) with Instant-On Controls
- CircuWave<sup>™</sup> 1100 with 10 Power Levels
- Clock and AM/PM Pad
- Complete Cooking Reminder with Beeper Volume Control
- Easy Mount Installation
- Bright View Window and Designer-Style Handle
- Model JVM3670SK Stainless steel
- \*IEC-705 Test Procedure

### GDWT308/368V GE® Stainless Steel Interior Dishwasher with Hidden Controls

### **Features and Benefits**

- 5-stage filtration with Piranha<sup>™</sup> hard-food disposer 5 self-cleaning filters ensure clean dishes
- Dedicated Silverware Jets Highly pressurized spray jets target the silverware area for improved cleaning
- Steam PreWash Loosens tough soils before any cycle virtually eliminating the need for soaking or pre-rinsing dishes
- Auto wash cycle Cycle automatically adjusts to soil level to maximize energy savings and ensure clean dishes
- Natural convection heated dry option A drying element effectively dries dishes reducing the need to towel dry after unloading
- 52 dBA sound level Nearly silent two-pump system cleans dirty dishes without disruption
- Two-pump system One small pump for washing/rinsing and one small pump to remove soils provide excellent wash performance with reduced sound
- ENERGY STAR<sup>®</sup> qualified and CEE Tier II rated Meets or exceeds federal guidelines for energy efficiency for year-round energy and money savings
- Pearlescent gray deep-tiered rack with ball-tip tines and Stem Safe Long-lasting, durable racks resist rust and secure dishes
- Lower rack fold-down tines Flexible loading options handle today's dishes and cookware of all shapes and sizes
- Model GDWT368VSS Stainless steel (shown)
- Model GDWT308VWW White on white
- Model GDWT308VBB Black on black





### WM3470H\_A

## **LG** Life's Good

# BUCKLE YOUR SEATBELT: TURBOWASH™ IS FAST!

You've got better things to do than spend all day doing your laundry. LG's amazing TurboWash™ Technology allows you to save 20 minutes per load, even on larger loads! This state-of-the-art washer showcases supercharged steam cleaning that virtually eliminates dirt and wrinkles, plus ColdWash™ powered by 6Motion™ technology to save you some bucks. With so many amazing features, you might be sorry that it all happens so quickly!

#### SPECIFICATIONS

- 4.0 cu. ft. Ultra Large Capacity with NeveRust™ Stainless Steel Drum
- Direct Drive Motor with 10-Year Limited Warranty
- 1,200 RPM
- 12 Washing Programs
- 5 Temperature Settings (All Cold Rinses)

#### STYLISH DESIGN

- Upfront Electronic Control Panel with Dual LED Display and Dial-A-Cycle™
- Chrome Rimmed Glass Door with Dark Blue Tinted Cover
- Extra Wide Door Opening
- Stackable with Matching Dryer (Stacking Kit Sold Separately)
- Optional Matching Drawer Pedestal

#### INNOVATIONS

- TurboWash™ Technology
- Steam Technology
- AAFA Certified Allergiene™ Cycle
- NSF Certified Sanitary Cycle
- ColdWash<sup>™</sup> Option
- 6Motion™ Technology
- SmartDiagnosis™
- TrueBalance<sup>™</sup> Anti-Vibration System
- Magnet Ventilation
- ENERGY STAR Most Efficient 2012
- LoDecibel™ Quiet Operation
- SenseClean™
- Delay Wash (Up to 19 Hours)
- 10° TilTub™





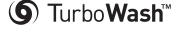








CLG



#### TurboWash™ Technology

Tired of spending hours on end finishing your family's laundry? Now, those days are gone. LG's revolutionary **TurboWash™ Technology** allows you to save 20 minutes on larger loads<sup>\*</sup>, with outstanding cleaning performance! It's like pressing the fast forward button on your laundry.

#### Ultra Large Capacity

Towers of towels, piles of sweatshirts, and a mountain of jeans? Go for it. The **ultra large capacity (4.0 cu.ft.)** tub lets you do more laundry in fewer loads. That's time saved and sore backs avoided.

#### **Steam Technology**

There's no clean like a steam clean. Our **Steam Technology** gently but powerfully penetrates fabrics to virtually eliminate dirt, odors and wrinkles.

\* Based on AHAM-HLW-1-2010 test protocol. Cotton/Normal or comparable cycle at default settings, 8-lb loads, front load washers only. Excludes other LG manufactured products. Excludes quick wash or comparable cycles intended for small. lightly soiled loads only.

# DLEX3470\_/DLGX3471\_

# ALWAYS STAY EFFICIENT

Efficiency can mean a lot nowadays, and this dryer knows it. Its ultra large capacity will handle extra-large loads, so you finish your laundry faster. The Intelligent Electronic Controls with Dual LED Display make it easier to get the settings right, so you can just "set it and go." Plus, the Sensor Dry System will detect the level of moisture in the fabric and automatically adjust drying time and temperature. If you appreciate efficiency, so does this dryer.

#### **SPECIFICATIONS**

- 7.3 cu. ft. Ultra Large Capacity with NeveRust™ Stainless Steel Drum
- 12 Drying Programs
- 5 Temperature Settings

#### STYLISH DESIGN

- Upfront Electronic Control Panel with Dual LED Display and Dial-A-Cycle™
- Large Chrome Rimmed Glass Door with Dark Blue Tinted Cover
- Reversible Door
- Stackable with Matching Washer (Stacking Kit sold separately)
- Optional Matching Drawer Pedestal

#### INNOVATIONS

- TrueSteam<sup>™</sup> Technology
- SteamFresh™ Cycle
- SteamSanitary<sup>™</sup> Cycle
- ReduceStatic<sup>™</sup> Option
- Easylron™ Option Sensor Dry System
- Precise Temperature Control with Variable Heat Souce
- LoDecibel™ Quiet Operation
- SmartDiagnosis<sup>™</sup>
- 3 Minute Installation Check
- FlowSense<sup>™</sup> Duct Clogging Indicator
- Wrinkle Care Option
- Anti-Bacterial Option
- Damp Dry Signal





# DIAGNOSIS™

#### **Ultra Large Capacity**

Do laundry a little less often. With 7.3 cubic feet of capacity, this dryer handles really large loads, saving you time and energy.

#### **Steam Technology**

A lot of those drying headaches can be a thing of the past. Our **TrueSteam™** Technology generates real steam to reduce wrinkles and odors, and practically eliminates the need for ironing.

#### SteamFresh<sup>™</sup> Cycle

Late for the party and no time to iron your favorite outfit? The SteamFresh™ Cycle refreshes and reduces wrinkles in up to five garments at a time with one 20-minute dryer cycle.

