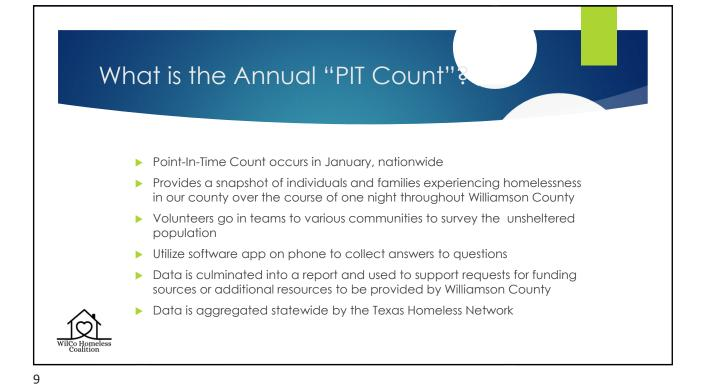


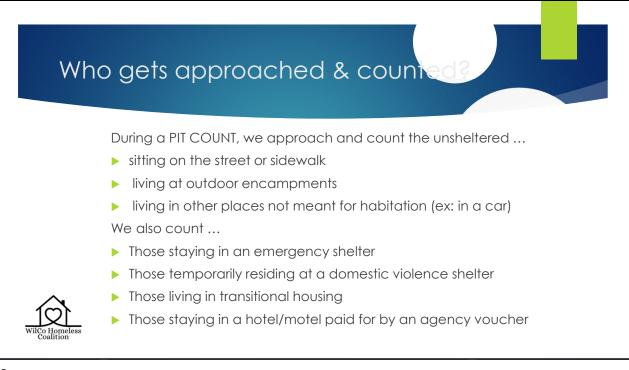




How do	We Connect with Others?		
•	Community Outreach – direct meetings with local government and local agencies		
•	Monthly Meetings of multiple agencies and providers		
•	Partner with Texas Homeless Network		
•	 Utilize "Unite Us" database 		
•	Come together to perform the "PIT Count"		
Co Homeless Coalition			



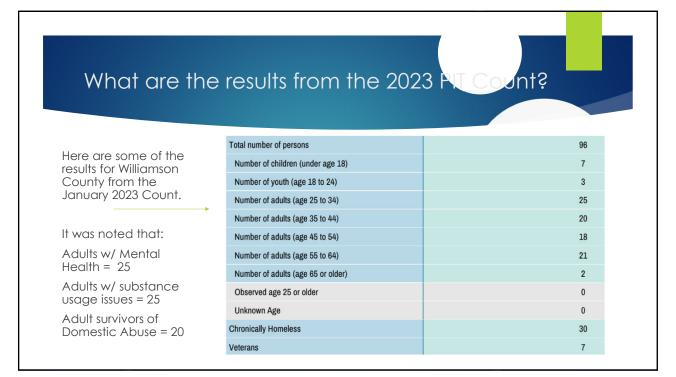




PIT COUNT TEAM

Point In Time Count Teams receive training and, while encountering unhoused individuals, they deliver donations of clothing and hygiene products to them.









Mobile Shower Unit coming soon!



Recently, a mobile shower unit was procured by the Taylor Community Access & Navigation agency.

The unit has 2 individual showers and a washer and dryer on board.

Plans are being developed for how the unit can travel throughout the county and collaborate with nonprofits to sponsor it.

15

The Need is Growing ... data sampling

We will continue to collect data from agencies from the entire county.

Organization	Clients Assisted	Food Assistance	Homeless Assisted
Brighter Days	240 families/wk	4,123 people/40%incr	\$12,000 housing & utilites
Caring Place	8,206 to date 2023	25,339 / 123% incr	249 individuals
Hill Country (Leander)	2,800/mo; 28% incr	1,058,5911bs 2023	20 families; \$6700 fam.
Neigh. Serv. Neigh.	Bartlett & area	500 families	
Operation Lib. Hill	3,758/mo	\$36,903 to date	516 / \$48K financial asst.
Round Rock Area Ctr	87,401 in 2022	1,047 vouchers Oct.	\$1M+ 2022 rent/utility
Shepherds Heart(Tay)	586 families 2023		\$130K 10months
St. Wms. St. Vincent	\$6,533 to 590	500 people in Sept	

