Everyday English Grammar and Composition

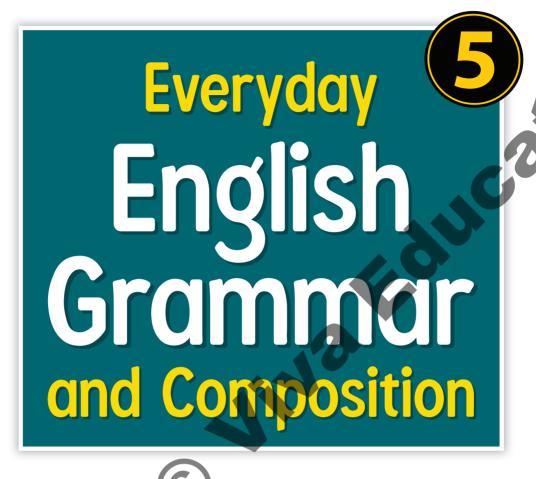
Vocabulary Enrichment
Comprehension & Composition
Creative Writing
Puzzles & Word Searches
Well-graded Exercises

Worksheet Pages for Practice

Online Support www.vivadigital.in



copyright. ©



Author Vandana Sood

Series Editor
Chandra Nisha Singh



Information contained in this book has been obtained by its authors from sources believed to be reliable and is correct to the best of their knowledge. However, the publisher and its authors shall in no event be liable for any errors, omissions or damages arising out of use of this information and specifically disclaim any implied warranties or merchantability or fitness for any particular use.

Every attempt has been made to trace holders of copyright. Where the publishers have not heard from them at the time of going to press or where, in the absence of complete information, it has not been possible to identify the sources of materials used, the publishers would be grateful for any information that would enable them to make appropriate acknowledgements in future reprints/editions of this book.

The reproduction of registered trademarks and logos and references to proprietary software or any other commercial product in this publication are for educational purposes only. We gratefully acknowledge each individual intellectual property owner.

Copyright © Viva Education

All rights reserved. No part of this book may be reproduced, stored in a retrieval system, or transmitted in any form or by any means, electronic, mechanical, photocopying, recorded or otherwise, without the written permission of the publishers.



4737/23, Ansari Road, Daryaganj, New Delhi 110 002 Tel. 011-42242200, Email: vivaeducation@vivagroupindia.net

New Delhi • Mumbai • Chennai • Kolkata • Bengaluru • Hyderabad • Kochi • Guwahati Ahmedabad • Indore • Jaipur • Jalandhar • Lucknow • Nagpur • Nashik • Patna • Pune • Ranchi

> www.vivadigital.in www.vivagroupindia.com

Preface

Everyday English Grammar and Composition is a series of grammar books for classes 1 to 8. This systematically graded series introduces concepts of grammar in a creative and friendly manner. Proficiency in the spoken and written forms of English can be achieved only with the confidence of correctness. Everyday English Grammar and Composition familiarizes learners with the structures and usage to develop accuracy and finesse in the use of English.

The features of the series include progressively graded exercises, easy definitions, interesting puzzles and games, picture-based tasks, group activities, review exercises and attractive illustrations.

The exercises in these books are organized in a logical order from the easy to the difficult offering varying levels of challenge to learners of different abilities and skills. The simple, jargon-free language of the instructions will make grammar a likeable subject for children. Puzzles, crosswords and grammar games in these books are based on the concept of knowledge through fun. Vocabulary exercises and basic comprehension tasks make *Everyday English Grammar and Composition* a varied language-learning package. The books can be used both in the classroom and at home since the learning tasks require minimal supervision.

Each book is complemented by worksheet sets that carry extra exercises for practice. The worksheets help learners perfect their understanding of each concept learned in the corresponding chapters.

We are confident that *Everyday English Grammar and Composition* will become a reliable resource for teachers and give students an enjoyable learning experience.

Contents

	Contents		
1	Nouns	1	
2	Singular and Plural Nouns		30
3	Nouns and Gender		
4	Pronouns	3	
5	Verbs		
6	Adjectives and Comparison		
	Worksheets 1–11		
	Test 1		
7	The Hare and the Tortoise (Again!)		
	COMPREHENSION A	45	
8	Present Tense		
9	Past Tense		
10	Future Tense	60	
11	Adverbs	63	
	Worksheets 12–17		
	Test 2	75	
12	On Becoming a Climber COMPREHEN	ISION B 77	
	Friends	78	
13	Articles	8o	
14	Punctuation	84	
15	Sentences	88	
16	Negative Sentences	93	
17	Prepositions	96	
13	Conjunctions	100	
19	Direct and Indirect Speech	102	
20	The Boy Who Never Told a Lie		
	COMPREHENSION C	109	
21	Idioms	111	
22	Vocabulary	113	
	Worksheets 18–25	118–129	
	Test 3	130	
23	Writing	132	
24	The Tower COMPREHENSION D	138	

A noun is the name of a person, place, animal, thing, idea or emotion. In short, it is a naming word.

Common and Proper Nouns


• Common nouns are the general names of people, places or things of the same kind. They do not refer to particular people, places or things. They usually begin with a small letter.

school train gardener toy box picture

• Proper nouns are the names of particular people, places or things. They always begin with a capital letter.

Rahim Mount Abu Thursday Pepsi

- A Underline the nouns in the following sentences. Write CN above common nouns and PN above proper nouns.
 - 1. Munshi Premchand was a great writer.
 - 2. He wrote many books in Hindi.
 - 3. One of his famous books is *Godan*.
 - 4. His books are generally set in the villages of northern India.
 - 5. His books have been translated into many languages.
 - 6. Godan is available in Urdu, Hindi and English.



- The words in each of the following rows are specific examples of a larger group. Write the names of the groups they belong to.
 - yellow, orange, blue
 peacock, woodpecker, eagle
 - 3. football, hockey, badminton
 - 4. tea, cold drinks, coffee

5.	Ganges, Yamuna, Tapti	••••••
6.	table, chair, bed	•••••
7.	Tokyo, Mumbai, Los Angeles	•••••
8.	mango, banana, watermelon	
9.	Sunday, Wednesday, Thursday	
10.	pen, pencil, notebook	
	nd the descriptions given below. Choose from the beat high description and write it in the given space.	ox a name that matches
	vegetarian patriot host optimist optician confectioner pilot actor	pessimist baker
1.	sells sweets and pastries	•••••
2.	flies an aeroplane	•••••
3.	bakes bread	•••••
4.	acts in plays or movies	•••••
5.	always expects good things to happen	•••••
6.	does not eat meat	•••••
7.	always expects bad things to happen	•••••
8.	loves his/her country	•••••
9.	invites guests to a party	•••••
10.	sells spectacles	•••••
llective	Nouns	
Collect	ive nouns are the names of groups of people, animal	s or things.
	team of cricket players	
a	flock of sheep	

a *bouquet* of flowers

D	Cho	ose the correct noun to complete each sentence.
	1.	A bale of fell off the cart. (cotton/boxes)
	2.	We saw a pride of resting near the pond. (crocodiles/lions)
	3.	A gaggle of was swimming in the lake. (geese/fish)
	4.	The child was lost in the crowd of outside the theatre. (monkeys/people)
	5.	A troupe of was invited from Australia. (politicians/dancers)
	6.	The captain could not find an able crew of (whales/sailors)
	7.	Sharif bought a bouquet of for his wife. (grapes/flowers)
	8.	The carpenter carved a beautiful chest of (drawers/desks)
	9.	The boy plucked a bunch of from the vineyard. (grass/grapes)
	10.	The explorer had a fleet of ten
	11.	Akhil recognized a few constellations of (stars/meteors)
	12.	A congregation of assembled to pray. (devotees/customers)
	13.	John ran up the flight of
	14.	The suite of booked for us was huge. (rooms/clothes)
	15.	Suman bought a string of for her mother. (bracelets/pearls)
Ε		rect the mistakes in the use of collective nouns in the following sentences rewrite them.
	1.	A pride of spectators gathered around the winner.
	2.	My suitcase rolled down the flight of chairs.
	3.	Did you find a bouquet of keys on this table?

	4.	The ship had a team of singers aboard.
	5.	Our submarine followed a shoal of geese.
F	Fill	in the blanks with suitable collective nouns from the box.
		class suites audience bench gang clump colony army shoals sheaf
	1.	The clerk tripped and dropped the whole of papers.
	2.	The little boy was frightened by a of ants.
	3.	A of judges sat down to discuss the matter.
	4.	During our scuba-diving session, we saw of fish darting about
	5.	The colonel was very strict with his of soldiers.
	6.	The police are looking for the notorious of robbers.
	7.	The deer hid behind of trees.
	8.	The teacher greeted the of pupils.
	9.	This big building has several of offices.
-	10.	After the programme the dancers bowed to the
G	Fill	in the blanks with suitable nouns from the box.
(C)		mountains wolves actors experts butterflies cows crows directors
	1.	Mr Palanivel is a member of the board of of Ritu Textiles.
	2.	The plane flew over a range of
	3.	A herd ofstood on the road and caused a traffic jam.
	4.	A pack of surrounded the rabbits.

	5.	A panel of	was	appointed to inqui	re about the accident.		
	6.	A swarm of	de	scended on the gard	len.		
	7.	The cast of	rea	ched the location ea	arly in the morning.		
	8.	A murder of	Ca	awed outside my wii	ndow.		
Abstra	ct N	ouns					
No	Nouns that name ideas, qualities and feelings are called abstract nouns. friendship, honesty, happiness • Abstract nouns are often formed from adjectives. The brave armymen fought in the battle. (adjective)						
	The armymen fought with <i>bravery</i> in the battle (noun) In the second sentence, we changed the adjective <i>brave</i> into the abstranoun <i>bravery</i> .						
	•	Ramola <mark>kn</mark>	ows German ver	med from verbs. well. man helped us while	getting around		
		In the second s knowledge.	sentence, we cha	anged the verb <i>kno</i> น	into the abstract noun		
н	Giv	en below is a lis	t of nouns. Circl	e the abstract nour	is among them.		
		crow	porcupine	grief	hope		
	lan	ntern	anger	container	tolerance		
	ha	ppiness	tractor	despair	chalk		
	Cha	nge the words i	n red into abstr	act nouns and use t	hem to fill in the blanks.		
	1.	The courageous	soldiers moved	l ahead. Everyone p	raised them.		
9		Everyone prais	ed the soldiers f	or their			
	2.	We should be keer's show	ind to animals. to a	animals.			

3.	The teacher wa	as <mark>patient</mark> with the chi	ildren.				
	The teacher showed a lot of with the children.						
4.	Lazy people often fail.						
	Some people often fail due to their						
5.	Mr Menon is s	o <mark>gentle</mark> that everyon	e likes him.				
		makes		vone.			
Tiel	(/ () the correct	t abstract nouns from	thoso given in bree	koto			
HICH		t abstract nouns from		kets.			
1.	My teacher gav	ve me a good piece of	(advice/patience).				
2.	The detective's	s (intelligence/kindne	ss) helped him solve	the case.			
3.	(Pride/Choice)	always has a fall.					
4.	Birbal's (wisdo	m/height) made him	famous in Akbar's ki	ngdom.			
5.	Subhas Chand his country.	ra Bose showed great	(patriotism/dishone	sty) and fought for			
6.	(Honesty/Crue	elty) is the best policy					
FIII	in the blanks w	ith verbs and abstrac	t nouns.				
	Verb	Abstract Noun	Verb	Abstract Noun			
1.	. arrive		6	departure			
2.		choice	7. discover	•••••			
3.		invention	8.	destruction			
4.	. invade						
1		•••••	9.	prevention			
5.	defend	•••••	9. 10. interfere	prevention			
5.			10. interfere				
5.		ith abstract nouns for	10. interfere				
5.	in the blanks w		10. interfere	s given in brackets.			
5.	in the blanks w Ambika neede	ith abstract nouns fo	10. interfere rmed from the word to leave the	s given in brackets. e class. (permit)			
5. Fill 1.	Ambika needed The doctors wa	ith abstract nouns for	10. interfere rmed from the word to leave the of the child's	s given in brackets. e class. (permit)			

5.	The	,, of this room is ϵ	exactly the san	ne as its	
	(long, wide)				

6. There was a lot of ______ in the classroom when the teacher announced the picnic. (excite)

Possessive Forms of Nouns

Possessive forms of nouns show belonging or ownership. We put an apostrophe () after a noun to make its possessive form.

- To singular nouns, add an apostrophe (') and s. the dog's food my brother's football
- To plural nouns that end in s, add an apostrophe (') only the dogs' food my brothers' football
- To plural nouns that do not end in s, add an apostrophe (') and s.
 the men's shirts the children's toys
- When something belongs to more than one person and we mention the names of all of them, add an apostrophe (*) to the last noun.

Zahid, Junaid and Sahil's bats

M Add apostrophes (') wherever required in the given sentences.

- 1. The teachers table was painted red, which annoyed her very much.
- 2. My fathers office is near my mothers shop.
- 3. The womens dresses were very expensive even after the discount.
- 4. Anil is packing Anu, Reema and Sanjays lunch.
- 5. Three boys bikes were parked in the driveway.
- 6. Where is Harjinders pencil box?
- 7. I put on Prajiths hat by mistake.

Grammar Game

Divide the class into groups of 6–8 children. Ask the groups to collect nouns from the first page of the day's newspaper. All groups should work on the same page. Each group should then list the nouns in various categories – common, proper, collective, abstract and possessive forms. Discuss the lists in class. The team that has the maximum number of correct nouns is the winner.

Singular and Plural Nouns

BILLES

Singular and Plural Nouns

Singular nouns refer to one person, idea or thing.

Ajit bought a *gift* for his mother.

Plural nouns refer to more than one person, idea or thing.

Ajit bought many *qifts* for his sister.

There are several ways to form plurals of singular nouns.

1. We add -s to make some nouns plural.

chair ~ chairs picture ~ pictures

2. If a noun ends in -s, -ss, -x, -sh or -ch, we add -es to form the plural.

bus ~ buses box ~ boxes church ~ churches loss ~ losses wish ~ wishes

3. If a noun ends in -y and there is a consonant before the -y, we drop the -y and add -ies.

baby ~ babies lady ~ ladies

4. If a noun ends in -y and there is a vowel before the -y, add -s.

boy ~ boys toy ~ toys

5. From most nouns that end in -f or -fe, we drop the -f or -fe and add -ves.

knife ~ knives leaf ~ leaves

6. To most nouns that end in -o, we add -es.

mango ~ mangoes tomato ~ tomatoes

7. Some nouns remain unchanged in the plural.

sheep ~ sheep deer ~ deer

fish ~ fish aircraft ~ aircraft

8. Some nouns change in an irregular manner.

ox ~ oxen foot ~ feet

9. There are some nouns that are always plural.

scissors trousers clothes

10. Sometimes the plural is formed by adding -s to the main word in a compound word.

son-in-law ~ sons-in-law sister-in-law ~ sisters-in-law

Keep in Mind

When we change the singular nouns in a sentence into their plural forms, we often need to make some other changes in the sentence.

a/one cup ~ many cups
this cup ~ these cups
that cup ~ those cups
The cup is red. ~ The cups are red.
The cup was broken. ~ The cups were broken.
The cup has a handle. ~ The cups have handles.
his/her/its cup ~ their cups

- A Change the nouns in red into plurals. Make other necessary changes and rewrite the sentences.
 - An ox is ploughing the field.
 That knife is blunt.
 The child took part in the debate.
 A rabbit has long ears.
 The policeman was running after the thief.
 I don't remember where your photograph is.
- Change the nouns in red into their singular forms. Make other necessary changes and rewrite the sentences.
 - 1. The sons-in-law held a meeting with their fathers.

	2.	The mares gave birt	h to many foals.		
	3.	You must change yo		•	
	4.	The ponies were tire	,	y uphill.	
	5.	The women wore tra	aditional dresses fo		nction.
	6.	The dwarfs were frie	•		
Counta	able	and Uncountable No			••••••
•	nou som	ans. Countable nour ne, any, few or a few be a bird ~ ten birds a book ~ three book an umbrella ~ five u	ns have singular and pefore these nouns as mbrellas	nd plural forms.	us are called countable. We use <i>a</i> , <i>an</i> , <i>many</i> ,
	unc	countable nouns. Un		· ·	S .
•		air information use expressions like refore some uncount		ne, any, little, a l	nusic little, a lot of or plenty
		some food plenty of water	<i>a pinch of</i> salt <i>some</i> advice	<i>a little</i> sugar <i>a piece of</i> advice	ce
			e number of contair		ain these uncountable
		a bucket of water	<i>a can of</i> cola		a spoonful of sugar
		a glass of water	three packets	of salt	two cubes of sugar

two jugs of water

• Some and any can be used with both countable and uncountable nouns.

Given below are some other uncountable nouns and their usage.

bread a loaf of bread a slice of bread furniture a piece of furniture a lot of furniture hair a few strands of hair a strand of hair

ink several bottles of ink many cartridges of ink

tea *a cup of* tea *a kettle of* tea

C Underline the countable nouns and circle the uncountable nouns.

- 1. Alisha likes to eat biscuits with milk.
- 2. Sheetal found a strand of hair in her soup
- 3. Shalini's hair is very long.
- 4. The monkey ate five bananas and some nuts.
- 5. We cannot survive without food and water.
- 6. I have some apples in my bag.
- 7. May I have a glass of water?
- 8. The teacher carried two books with her.
- 9. How much money is needed to buy two litres of sunflower oil?
- 10. Most children love ice cream.

D Underline the correct words from those given in brackets.

- 1. Add (a little/many) salt to the dish.
- 2. Geeta bought (a/a loaf of) bread, six eggs and (a bottle of/much) milk from the shop.
- 3. Jalan had (enough/few) money to buy a new suit.
- 4. The carpenter does not earn (much/many) money.
- 5. The child had (some/few) milk before he went to sleep.
- 6. Deepak felt uncomfortable after having too (many/much) food.
- 7. Do you have (any/many) information about the missing boy?





E Rewrite the following sentences correctly.

1.	There is too many sugar in my cup of tea.
2.	How much books do you have?
3.	My grandmother gave me many advices.
4.	The professor has a lot of knowledges.
5.	There is a few rice left in the plate.
_	
6.	The mason carried much bricks up the stairs.
7.	How many furnitures did you buy for your new house?
0	There are lots of dusts in this room.
8.	there are lots of dusts in this room.
9.	The painting contest was cancelled because there was few participants.
10.	In winter the mountains get covered with snows.
COX	
U	

king

Nouns and Gender

No	ouns	are divided	into four cat	egories acc	ording to t	he gender t	hey refer to.
•	Ar	noun that re	efers to a <mark>mal</mark> e	e is said to	be of the <mark>n</mark>	nasculine ge	ender.
			duke tiger				
•	Ar		efers to a fem			feminine g	ender.
	Δτ		duchess tig			a is said to h	oe of the common
		nder.	all refer to bo	ili a iliale a.	iiu a leiliai	e is saluto t	of the common
	J		parent serv	ant cousir	1		
•	A r	noun that re	efers to a <mark>non</mark>	-living thir	ng that is n	either a ma	le nor a female is
	sai		ne <mark>neuter</mark> gen		1/0		
		car t	cable book	valley	71		
Α	Fill	in the blan	ks with suitab	ole nouns o	f the neut	er gender.	
		grapes	room_	books	cups	plants	tovs
	4	\			-		
			en had scatte				oom.
	2.		need ca				
	3.		do				
	4.	Samarth p	icked a bunch	of	f1	om the bas	ket.
	5.	The childr	en broke the	• • • • • • • • • • • • • •	on th	e table whil	e playing with a ball
	6.	Blessy wer	nt to the libra	ry to borro	w some his	story	•••••••
В	Wri	te nouns of	f opposite ge	nder beside	e the follo	wing nouns	
		milkman					
	1.		• • • • • • • • • • • • • • •	• • • • • • •	6.	peahen	•••••
	2.	hero	• • • • • • • • • • • • • • • •	• • • • • • •	7.	host	• • • • • • • • • • • • • • • • • • • •
	3.	monk		• • • • • • •	8.	emperor	• • • • • • • • • • • • • • • • • • • •
	4.	gander	• • • • • • • • • • • • • • • • •		9.	witch	

bride

10.

gen	idei.
1.	A thief was caught by a policeman.
2.	There are five men living in the hostel at present.
3.	The king and the prince are walking in the garden.
4.	My father has two nieces who live in Bangkok.
5.	The instructor asked the boys to follow him while exercising.
6.	The peacock did not like being in a cage.
7.	The duke had a beautiful white horse.
8.	The wizard turned the goose into a tigress.
9.	The priest blessed the poet.
10.	The milkman was ill, so his daughter delivered the milk.

Rewrite the sentences replacing the nouns in red with nouns of opposite

Grammar Game

Divide the class into 4 teams. Make about 40 cards, each of which will carry a noun indicating gender. Call a child from one team. Let him/her stand with his/her back towards the class. Show any one card to the other children. A child from his/her team will call out the noun opposite in gender to the noun on the card. The child with his/her back to the class has to guess and say the word and write it on the board. If he/she guesses correctly, his/her team wins 5 points.

Pronouns are the words that are used in place of nouns. They help us avoid repetition of nouns. There are various kinds of pronouns. Given below are some pronouns of different kinds.

I, we, me, you, he, him, she, her, it, us, them, they, mine, ours, yours, his, hers, theirs, who, whom, which, myself, yourself, this, that

Personal Pronouns

Personal pronouns are used in place of the names of persons, animals and things. The table below lists the personal pronouns in English.

	Personal Pronouns	Gender
First Person: speaker(s)	I, me, mine (singular) we, us, ours (plural)	common
Second Person: listener(s)	you, yours (singular and plural)	common
Third Person: person(s), animal(s) or thing(s) spoken about	he, him she, her it they, them (plural)	masculine feminine neuter common

A Fill in the blanks with suitable personal pronouns.

- 1. The captain and the team members posed with the trophy. had won again after five years.
- 2. The little boy started crying whenever his mother left _____ alone.
- 3. Robert asked Akhil, 'Can get a cup of coffee?'
- 4. When I entered the office, the guard asked _____ for the identity card.

Possessive Pronouns

Mine, *ours*, *his*, *hers*, *yours*, *its* and *theirs* are possessive pronouns. They replace nouns and also show possession, ownership or belonging. They are written without an apostrophe.

The ball is *his* and the bat is *mine*.

That dress is not *yours*. It is *hers*.

The books are not theirs.

Keep in Mind

Possessive forms of nouns need an apostrophe whereas possessive pronouns don't.

Is that kitten *Aman's*? (possessive form of noun)

Is that kitten *yours*? (possessive pronoun)

- B What are the possessive pronouns that can replace the words in red? Write them in the given space.

 - 2. My umbrella is broken. May I borrow the one that belongs to you (_______)?
 - 3. These pills are my grandmother's ().
 - 4. The red dolls are Nicky and Leela's (______).
 - 5. The bags on the table are the ones belonging to Shirshendu, Sonia and me

Reflexive Pronouns

When the subject in a sentence is also the receiver of the action (object), we use reflexive pronouns to avoid repetition.

The cat saw itself in the mirror.

	Reflexive Pronouns
First Person	myself, ourselves
Second Person	yourself, yourselves
Third Person	himself, herself, itself, themselves

c Fill in the blanks with the reflexive pronouns given below.

herself itself themselves ourselves himself myself yourself

- 1. She hurt _____ during dance practice.
- 2. He taught _____ Japanese by reading books.
- 3. We were satisfied with ______ after painting the wall.
- 4. Some animals clean with their tongues
- 5. The cat licked clean.
- 6. I looked at ______ in the mirror.
- 7. Give _____ more practice if you want to win the match.

Relative Pronouns

Who, whom, whose, which and that are relative pronouns. They are used to join parts of a sentence. Relative pronouns begin a descriptive part of the sentence.

The girl is wearing a red dress. The girl is my sister.

The girl who is wearing a red dress is my sister.

Ravi met an old man on the riverbank. The man is a wizard.

The old man whom Ravi met on the riverbank is a wizard.

Keep in Mind

- Who, whom and whose are used to talk about people.
- That is used to talk about people, animals and things.
- Which is used to talk about animals and things only.

D Fill in the blanks using appropriate relative pronouns.

- 1. Please return the book I gave you.
- 2. The man _____ fell from the stage yesterday was an actor.
- 3. The boy is painting is my brother.
- 4. The lady _____ purse was stolen went to the police.
- 5. The novelist _____ won the prize will visit our city next month.



Е	Join the	sentences	using	relative	pronouns.
---	----------	-----------	-------	----------	-----------

1.	The vase	is blue.	It is from	China.





.....

This is the girl. You gave her a flower.

5. This is the man. His car broke down yesterday.

Demonstrative Pronouns

Demonstrative pronouns *this*, *that*, *these* and *those* show or point out the person or thing to which they refer. They are usually followed by verbs.

.....



This is a mouse.



These are mice.

- Complete the sentences by choosing suitable demonstrative pronouns from those given in brackets.
 - 1. is the room where we practise dance. (These/This)
 - 2. Whose shoes are _____? (these/this)
 - 3. _____ is the most expensive variety of tea available. (Those/This)
 - 4. are the kites I want to buy. (Those/That)
 - 5. Tina's mother said, '...... are your aunts from Guntur. They will be with us for a week.' (These/That)

Interrogative Pronouns

Interrogative pronouns like *who*, *whom*, *whose*, *which* and *what* are used to ask questions. They are usually placed before a verb. As we have already seen *who*, *whom*, *whose* and *which* function as relative pronouns when they are not part of questions.

What was that noise?
Who will introduce the singer?
With whom will you go to the market?
Whose is that blue jacket in the corner?
Which is your school?

G Complete the sentences with suitable interrogative pronouns.

			what	who	whom	which
	1.		will	bring the	books fro	n the shelf?
	2.	••••	are t	he books	s you want	
	3.	With	• • • • • • • • • • • • •	did you	come to th	ne library?
	4.	•••••	will	you do if	nobody br	ings them for you?
	5.	То	Ν	rill you gi	ive the boo	ks after reading them?
	6.	••••	is y o	ur opinio	on about th	e maintenance of this library?
Н	Rep	lace the word	ds in red w	ith pron	ouns and r	ewrite the sentences.
	1.	Amina plays	the veena	and the	guitar very	well.
				• • • • • • • • • • •		•••••
	2.	Mr Sarkar gi	ves lesson	s to <mark>Ami</mark>	<mark>na</mark> every Su	ınday.
			• • • • • • • • • • • • •	• • • • • • • • • • •	• • • • • • • • • • • • • •	
	3.	A <mark>mina</mark> is Mr	Sarkar's f	avourite	student.	
	5	•••••	• • • • • • • • • • • • •	• • • • • • • • • • •		•••••
	4.	This beautifu	ıl veena is	Amina's		
		•••••	• • • • • • • • • • • •	• • • • • • • • • • •		••••••
	5.	Amina hopes	to play <mark>tl</mark>	ne veena	on stage so	ome day.
				• • • • • • • • • • •		

5 Verbs

Verbs express action, being and possession. We cannot form a sentence without a verb. Sometimes we use more than one word to form the verb in a sentence.

Smita walks in the garden. (one word)

Smita is walking in the garden. (two words)

- Some verbs express actions.
 - go sit run crawl scream
- Different forms of the verb *be* tell us what a person or a thing is.
 - is are am was were been being
- Different forms of the verb *have* show possession or belonging.
 - has have had
- The verbs *be*, *have* and *do* can be used both as main verbs and as helping verbs.

He is a handsome boy. (main verb)

Ria is going to school. (helping verb)

Sam *has* a pet dog. (main verb)

Sam has completed his work. (helping verb)

I do my work very fast. (main verb)

He does not go to bed before 9 p.m. (helping verb)

A Complete each sentence choosing the correct verb from the strip.

were has have (2) do does are was (2)

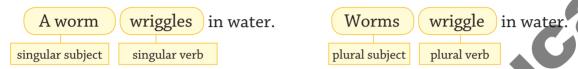
- 1. There a bathtub in the hotel room.
- 2. Where you kept my cap?
- 3. Where the keys to the house?
- 4. How magicians perform their tricks?
- 5. Where Shilpa live?
- 6. How many students paid the fees?



- 7. Roohi eaten all the biscuits?
- 8. Tara said, 'I _____ going to the market. There ____ too many buses on the road causing a traffic jam. I had to come back home.'

Subject-Verb Agreement

The subject and the verb in a sentence must agree in number. Look at the following graphical illustration.



• If the subject in a sentence is singular, the verb should also be singular.

The hen lays an egg.

Rafiq is playing football.

• If the subject in a sentence is plural, the verb should also be plural.

Hens lay eggs.

Rafiq and Joseph are playing football.

• With *you* and *I* we always use a plural verb.

You are happy today.

You type with your eyes closed. Amazing!

I swim very well.

- B Circle the subject in each sentence and tick (✓) the correct verb of the ones given in brackets.
 - 1. The people in my neighbourhood (is/are) very helpful.
 - 2. The plants in the garden (need/needs) to be watered.
 - 3. All students except Susan (plan/plans) to attend the school picnic.
 - 4. Simran (want/wants) to travel around Africa.
 - 5. This book by A.K. Ramanujan (has/have) good stories.
 - 6. Any student who is late to school (is/are) sent home.
 - 7. A few branches of the neem tree in my garden (has/have) broken in the storm.

Transitive and Intransitive Verbs

The object in a sentence is the word that receives the action of the verb.

My father bought a blue car.

verb object

• A transitive verb always takes an object.

The shelf holds. (incomplete without an object)

The shelf holds three books. (complete with an object)

• An intransitive verb does not take an object.

The train arrived on time. (no object is needed)

• Many verbs can be either transitive or intransitive depending on how they are used in a sentence.

The audience watched the play Julius Caesar. (transitive verb)

The cook watched while the vegetables were being cut. (intransitive verb)

verb

An easy way to find out whether a verb is transitive or intransitive is to ask the questions who and what to the verb. If there is an answer, the verb is transitive.

1. Vinnie played cricket.

Vinnie played (who?) - no answer

Vinnie played (what?) – cricket (So the verb is transitive.)

2. Smita slept early today.

Smita slept (who?) no answer

Smita slept (what?) – no answer (So the verb is intransitive.)

- C State whether the verbs in red are transitive or intransitive.
 - 1. The bookseller sold some books to the boy.

2. The little boy <u>cried</u> when his toy broke.

3. The sun rose up in the sky.

4. I took a bus to my uncle's house.

I took a bus to my uncle's house.She understood the question the teacher had asked.

6. Yes, I don't like people who tell lies.

7. I wrote a letter to my friend in England.

8. Sunita bought a new dictionary.



Adjectives and Comparison

An adjective is used to describe a noun or a pronoun. It answers the questions whose, what kind, which one, how many or how much.

My brother is standing alone. (Whose brother?)

The big elephant trumpeted loudly. (What kind of elephant?)

This car belongs to Mr Stephen. (Which car?)

Three birds sat on a branch. (How many birds?)

There was *a lot of* money in the bag. (*How much* money?)

In a sentence, an adjective can be placed at three places:

- before a noun
 - a *beautiful* house

an honest boy

after the various forms of the verb be (is, am, are, was, were, been and being)

Manani is tall. She is smart too.

Rupa has been ill for a week.

• after verbs like *look*, *seem*, *grow*, *feel*, etc.

This looks strange.

She seems *happy*.

A Circle the suitable adjectives in the following sentences.

- 1. (My/This) brother saw a (strange/familiar) creature that looked like a dinosaur.
- 2. Saurabh is so (naughty/obedient) that all the teachers love him.
- 3. The tamarind chutney was so (sweet/sour) that it gave me a sore throat.
- 4. The (proud/modest) athlete gave all the credit to his (few/two) coaches.
- 5. The flowers in the vase were (real/fat).
- 6. (Some/This) archaeologists have found the ruins of an (ancient/energetic) temple near Varanasi.
- 7. (My/Five) sister bought a (lonely/beautiful) hat with a (long/fat) (whiter/white) feather on it.

Adjectives of Quality

Adjectives of quality tell us about the quality of something. They answer the question *what kind*.

There were white swans in the lake.

The Gwalior Fort in Madhya Pradesh is very beautiful.

B Underline the adjectives of quality in the sentence clues. Then complete the crossword with the opposites of the adjectives you have underlined.

L

Across

- 2. The Kite Runner is an interesting book.
- 3. What can children do to help poor people?
- 4. The beautiful princess was not able to sleep at night.
- The cream used for the pudding was very thick.



.....

Down

- 1. We are tired of carrying heavy school bags.
- 2. Children should not play with toys that have sharp edges.
- Rewrite these sentences by replacing the words in red with suitable adjectives from the box. Make appropriate changes in the sentences if required.

dirty witty colourful happy interesting uncomfortable fearless

- 1. Sonalika likes to read books that are able to capture her interest.
- 2. After the football match, Rohan's shoes were covered with dirt.
- 3. After the rains, there appeared a rainbow full of colour in the sky.

••••••

4.	When Varun saw his result, he was full of happiness.
5.	Abhimanyu is a man without fear.
6.	Saransh is intelligent and full of wit.
7.	Farooq's bus journey to Leh was without any comfort.
Adjectives	of Quantity and Number
Adjectiv	ves of quantity answer the question how much. They are usually used with

Adjectives of quantity answer the question *how much*. They are usually used with uncountable nouns.

Give me *some* money.

I don't have *much* work to do.

Adjectives of number answer the question *how many*. They are usually used with countable nouns.

There are seven marbles in the box.

Many birds were flying over the tree.

D Fill in the blanks with suitable adjectives.

- 1. Rubina goes to the gym days a week. (five/enough)
- 2. Mr Malhotra asked, 'How sugar have you put in the tea?' (many/much)
- 3. clouds floated in the sky in the evening. (All/Several)
- 4. David said, 'Give me ice cream. I am hungry.' (some/few)
- 5. There is (several/little) rice in the sack.

Demonstrative Adjectives

A demonstrative adjective points out a specific person, animal, place or thing. It answers the question *which one*. The demonstrative adjectives in English are *this*, *these*, *that* and *those*.

This bike is not mine.

I don't like those curtains.

E Fill in the blanks with the correct demonstrative adjectives.

this that these those

- 1. Why is room so untidy?
- 2. flowers are native to China.
- 3. Who are _____ people standing across the road?
- 4. Will you help me put _____ carton in the cupboard?

Keep in Mind

The words *this*, *these*, *that* and *those* are also used as pronouns. A demonstrative adjective is usually placed before a noun since it qualifies a noun. A demonstrative pronoun is usually placed before a verb.

That is my little sister. (demonstrative pronoun)

That girl is my little sister. (demonstrative adjective)

Possessive Adjectives

Possessive adjectives answer the question *whose*. They show possession, belonging or ownership.

Her suitcase is not properly locked.

My friend lives very close to my house.

Do not confuse personal and possessive pronouns with possessive adjectives. Remember possessive adjectives are always used before a noun.

.	Doves	nal Proi		Possessive			
		Perso	nai Proi	iouns	Pronouns	Adjectives	
First Person	singular	I	me	mine	mine	my	
FirstFerson	plural	we	us	ours	ours	our	
Second Person	singular/ plural	you	you	yours	yours	your	
	singular	he	him	his	his	his	
Third Person		she	her	hers	hers	her	
imra Person		it	it	its	its	its	
	plural	they	them	theirs	theirs	their	

F Underline the possessive adjectives and circle the possessive pronouns.

- 1. John is tall. His feet are big. These shoes are his.
- 2. This letter isn't mine. It is his letter.
- 3. Our parents impart good values to us.
- 4. Are those chocolates yours? My chocolates are in that box.
- 5. My hair is brown. It is not black like yours.

Degrees of Comparison

We use adjectives to compare two or more people, animals or things. The form of the adjective will depend on the kind of comparison we make.

There are three degrees of comparison: the positive degree, the comparative degree and the superlative degree.

- 1. The positive degree of an adjective is used when no comparison is involved.

 Arjun is a *young* man.
- 2. The comparative degree of an adjective compares two people, animals or things. We add -r or -er to most adjectives to form their comparative. In some cases, we add *more* before the adjective. We often use *than* with comparative adjectives.

My box is *larger than* yours.

Arjun is younger than Sushant.

Sushant is *more sensible than* Arjun.

3. The superlative degree is used when we compare more than two people, animals or things. We either add -st or -est to the adjectives or use most before some adjectives to form superlatives. Superlative adjectives are used with the article the before them.

The largest bed belonged to papa bear.

Nihal is *the youngest* of the three boys.

Sushant is *the most sensible* of the three boys.

Note the various ways of forming comparatives and superlatives.

- 1. tall ~ taller ~ tallest (add -er or -est)
- 2. big ~ bigger ~ biggest (double the last letter and add -er or -est)
- 3. easy ~ easier ~ easiest (replace the -y with -i and add -er or -est)
- 4. large ~ larger ~ largest (add -r or -st to words ending in -e)

- 5. cheerful ~ *more* cheerful ~ *most* cheerful (add *more* or *most* to the word)
- 6. bad ~ worse ~ worst (change the word)
- The table below has one form of an adjective in each row. Complete the table by filling in the other two forms in the correct columns.

Positive	Comparative	Superlative
	•••••	tallest
happy	 	
•••••	more difficult	
	younger	
good		
•••••		heaviest
cheap		
comfortable		
)	cleverest
	narrower	

- H Underline the suitable adjectives.
 - 1. An elephant is (big/bigger) than a mouse.
 - 2. David is the (youngest/younger) boy in the class.
 - 3. This is the (easier/easiest) question out of the ten given.
 - 4. The red car is (more expensive/expensiver) than the green one.
 - 5. Today is the (hotter/hottest) day of the season so far.
 - 6. This is the (more beautiful/most beautiful) building in the entire complex.

1	Put	the words in the correct order to form meaningful sentences.
	1.	the Ruchika smartest is student in our class
	2.	biggest an animal is the in the zoo elephant
	3.	
	4.	Mt Fuji higher than in Japan is mountain any other
	5.	Tanushree the swimmer fastest of her team is
	6.	colder December is than October
J	Use	the clues to write sentences with correct superlative adjectives.
	1.	Walter – cute – my class
		Walter is the cutest boy in my class.
	2.	the blue whale – big animal – earth
	3.	dog – faithful – animal – world
	4.	Shruti – fast – runner – team
		X
	5.	Mt Kilimanjaro – high – mountain – Africa

Incorrect Use of Adjectives

T 1	1		• . 1	.1 .		1		1		_		•
Loo	k at two	common	mistakes	that	occur	when	WE.	บรอ ลด	1ectives	tor	comr	narison
LOU.	it at two	COIIIIIOII	IIIIotaiteo	tiiat	occui	VVIICII	VVC	abc aa	J C C C I V C C	101	COIII	ariboii.

Rahim is more taller than Abraham. (*)

Rahim is taller than Abraham. (✓)

Mumbai is the most largest city of India. (★)

Mumbai is the largest city in India. (✓)

Keep in Mind

Never use two comparatives or two superlatives together.

Rewrite the sentences correctly.

tw	o common mistakes that occur when we use adjectives for comparison.
	n is more taller than Abraham. (★) n is taller than Abraham. (✔)
umk	bai is the most largest city of India. (★) bai is the largest city in India. (✓)
n N	Mind
	use two comparatives or two superlatives together.
Rev	write the sentences correctly.
1.	A bag full of aluminium is more heavier than one full of cotton.
2.	Tomato is the most reddest fruit.
3.	The Pacific Ocean is the most deepest ocean in the world.
4.	The sun is more brighter than the moon.
5.	Capsicum is more greener than cabbage.
6.	Eating home-cooked food is more better than eating street food.
7.	June is the bestest month to visit Kashmir.
)	balle to the bedtedt intituit to viole radiinin.

A		derline the common nouns and circle the proper nouns in the sentences en below.
	1.	My sister Supriya studies in Mumbai University.
	2.	My teacher knows English, Telugu and Spanish.
	3.	This gallery is exhibiting the paintings of Jamini Roy.
	4.	The burgers from The Chocolate Club Cafe are delicious.
	5.	The National Library has important documents other than books.
	6.	Why is Deepa going to Tokyo in June?
	7.	The Sahara is the largest hot desert in the world.
	8.	My uncle bought these biscuits from a bakery in Puducherry.
В	Fill	in the blanks by choosing the correct options from brackets.
	1.	The (engineer/clown) was performing at the (hospital/circus).
	2.	Why was the(shopkeeper/gardener) selling defective(floors/goods)?
	3.	Ganga's (actor/professor) asked her to write a twenty-page (essay/dance).
	4.	The (driver/carpenter) was cutting (cake/wood) to make a desk.
	5.	The (soldier/palmist) says he can read your (palm/foot) and tell your future.
	6.	My (tailor/plumber) stitched the silk (shoes/dress) for me.
	7.	I want to meet the (teacher/painter) who made these (dolls/paintings).
7	8.	Mansi wants to be an (archaeologist/astronaut) and go to outer space.

A	Fill	in the blanks by choosing the correct options from brackets.
	1.	A
	2.	The (band/pack) of musicians at the wedding played very loud music.
	3.	The shepherd couldn't find his (pride/herd) of sheep.
	4.	He came out of the room clutching a (chest/wad) of notes in his hand.
	5.	Swapna was wearing a (string/bouquet) of pearls at the party.
В		rect the incorrect use of collective nouns and rewrite the following tences.
	1.	A colony of mountains surrounded the valley.
	2.	My mother feeds seeds to a troop of sparrows every day.
	3.	The army of cobblers was preparing for a battle.
	4.	A litter of dolphins was playing in the ocean.
	5.	My pet cat gave birth to a bundle of kittens this morning.
	6.	A herd of islands surrounds the southern part of the country.
	7.	A regiment of experts was judging the case.
		••••••••••••••••••••••••••••••••

A		nplete the passage by writing the abstract nouns formed from the words en in brackets.
	Mr	Raheja wanted to buy a sari for his wife. His(choose),
	hov	wever, had never impressed Mrs Raheja. Since Mr Raheja had seen the
	••••	(displease) on his wife's face many times, he decided to
	see	k their daughter's help. Their daughter exercised a lot of
	(ра	tient) in the (select) of the sari for her mother. Mrs Raheja,
		seeing the beautiful sari, smiled and hugged her daughter and husband in (happy).
В	Ma	ke sentences according to the directions given in brackets.
	1.	generous (Make a sentence with its noun form.)
	2.	failure (Make a sentence with its verb form.)
	3.	enthusiasm (Make a sentence with its adjective form.)
	4.	mature (Make a sentence with its noun form.)
	5.	fascinate (Make a sentence with its noun form.)
	6.	luck (Make a sentence with its adjective form.)
(7.	satisfy (Make a sentence with its noun form.)
	\	••••••
	8.	decision (Make a sentence with its verb form.)
		•

A	Rev	write the sentences according to the instructions given in brackets.
	1.	Nafisa's sister was sitting on a chair. (Change the singular nouns to plural nouns. Make other necessary changes.)
	2.	The students' books have been misplaced. (Change the plural nouns to singular nouns. Make other necessary changes.)
	3.	singular nouns. Make other necessary changes.)
	4.	Have the child's shoes arrived? (Change the singular nouns to plural nouns. Make other necessary changes.)
	5.	The man's bag was kept on the table. (Change the singular nouns to plural nouns. Make other necessary changes.)
	6.	We would like to buy these shirts. (Change the plural nouns to singular nouns. Make other necessary changes.)
В	Fill	in the blanks with the correct options from brackets.
	1.	My (feet/foot) are aching.
	2.	Many of Sadhna's (cup/cups) have broken.
	3.	Ms Kashyap owns two (estates/estate) in Indore.
	4.	Jyotsna met her two (brother-in-laws/brothers-in-law) last night.
	5.	The sparrow was carrying a (leaf/leaves) in its beak.
	6.	Don't wear the white (trousers/trouser) in the rain.

7	7.	The(aircrafts/aircraft) was taking off half an hour late.
8	3.	Mr Puri's (baby/babies) was crying all night.
C R	lew	vrite the given sentences correctly.
1	1.	Much birds come to my balcony in the evening.
2	2.	Many sands went into my shoes while walking on the beach.
3	3.	Tanvi bought two salts from the market.
4	4.	Mrs Nandi has a few furnitures.
5	5.	Madhavi has had four teas since the morning.
6	õ.	Sukanya has wavy hairs.
7	7.	Few waters have leaked out of the pipe.
8	3.	Several woman were jogging in the park.
-09		
6		

		A	`\ 				В)	
	1.	merr	man			a.	nun			
	2.	waite	er		1	b.	mern	naid		
	3.	fox				c.	lady			7
	4.	husb	and		(d.	wife		C	
	5.	mon	k			e.	waitr	ess		
	6.	lord				f.	vixen			
4.5.6.	plumber driver pianist librarian child				•••••••	• •				
8.	gardener		••••	• • • • • • • • • • • •	• • • • • • • • • •	• •				
	science	cars	flowers	books	piano	lik	rary	pipe	toys	
	•									

A	Fill	in the blanks with suitable pronouns.
	1.	The students returned home late were stuck in the rain for long.
	2.	Sarika and I travel by metro. is a faster mode of travel for
	3.	Tarun hates onions. is allergic to
	4.	When I walked into the airport, the guard asked to show him my passport.
	5.	If I lend you my book, it does not mean it is to keep.
	6.	My father presented me with a sweater presented with a pair of socks as well.
В	Fill	in the blanks by choosing the correct reflexive pronouns from brackets.
	1.	I do not want to drown (himself/myself) while swimming.
	2.	The children were proud of (themselves/yourself) after winning the match.
	3.	Some students do not need tutors and can study by (themselves/ourselves).
	4.	If we care only about (itself/ourselves), we will be called selfish.
	5.	You have to look after your pet because it cannot take care of (itself/yourself).
	6.	Daksh does not want to buy new clothes for (themselves/himself) at Diwali.
	7.	Neeli was looking at (herself/itself) in her class photograph.
7	8.	The professor said to the class, 'You should work hard for

Α	Joir	each pair of sentences using a suitable relative pronoun.
	1.	The book is kept on the table. It is a gift from Mohini.
	2.	My uncle drives a red car. He is a professor.
	3.	Give me the book. It has pictures of elephants in it.
	4.	She is Rani. I met her at the concert.
	5.	A clerk gave me this letter. I need to meet him.
В	Rev	vrite the following sentences correctly.
	1.	Give me the document whom I am looking for.
	2.	Ms Nair is the woman which donated a large sum of money to the charity.
	3.	The man whom mother died last week is a distant relative of mine.
	4.	Dhara wants to go to the tailor who mother is a famous fashion designer.
	?	
	5.	The painting whom is hanging on my bedroom wall was made by my sister.

Α	Fill	in the blanks with the correct pronouns from brackets.
	1.	are the people who were waiting for the bus. is the bus they were waiting for. (That/Those)
	2.	is the book I wanted and are the CDs you had asked for. (this/these)
	3.	is the song we danced to and are the singers who sang it. (this/these)
	4.	is the teacher who asked me difficult questions are the questions she asked. (These/That)
	5.	is the hen that has fallen sick and are the hens that must have caught the infection. (those/this)
В		write the following sentences as questions using interrogative pronouns. The errogative pronouns should refer to the words in red.
	1.	Shekhar is listening to Assamese songs.
	2.	We should give some money to the poor.
	3.	Mr Lodhi was waiting for his wife at the park.
	4.	Shikha wants to buy pansy flowers from the market.
	5.	Dipali is the owner of that stall.
•	6.	Farah is Mrs Ali's daughter.
	7	•

	κ (\checkmark) the correct verbs from brackets to complete the ether they are used as main verbs or helping verbs.	e sentences. Write
1.	Nakul (was/were) feeling dizzy after the ride.	
2.	Nadia and Aami (were/was) building sandcastles.	
3.	Avinash (has/have) a lot of work at home.	
4.	How (are/is) you going to the office today?	
5.	(Has/Have) you seen Raghu since yesterday?	
6.	I (were/was) jogging in the park.	
the	cle the incorrect verbs in the following sentences. We verbs in the blanks provided. Write no mistake if the rect.	
1.	The gardens in Delhi is well maintained.	•••••
2.	A lot of people has left this building after the fire.	•••••
3.	Aastha wants to visit the museum today.	•••••••
4.	The ministers attends this ceremony every year.	•••••
5.	Tanuja often travel by train.	•••••
	derline the transitive verbs and circle the intransitive tences.	verbs in the following
1.	The lady crossed the bridge in a hurry.	
2.	Snehal danced to a beautiful song.	
3.	Margaret wanted pens.	
4.	Tarak slept on the floor yesterday.	
5.	Don't ask me too many questions.	

A		nplete the passackets.	age by filling	in the blank	s with correct o	ptions from						
	••••	(My	/Mine) sister	Juhi was six	years old	(His/Her)						
	friends would often come to (ours/our) house to play with her.											
	The	The(small/high) backyard we had would become the playground.										
	for	for Juhi and her friends. (Dull/Colourful) toys would litter the										
	pla	ce	(twelve/five	e) evenings a	week.	(Lot/Some)						
	flov	wer bushes grew	near the gat	e and the kid	ls would preten	d						
		_				vatch Juhi and her						
	frie	nds play. The	• • • • • • • • • • • • • • • • • • • •	(sweet/bitte	r) memories of	(that/						
	tho	se) days shall ne	ever leave me	e.								
В	Fill	in the blanks by	choosing th	e correct ad	ectives from th	e box.						
		German	creaky	three	delicious	tall						
		enough	new	curly	talented	that						
	1.	Mahendra Sino	th Dhoni is a		cricket	-or						
	2.				a had baked.	.cr.						
		I ate the										
	3.	Mr Kruger is a			zen.							
	4.	Gayatri has		hair.								
	5.		car bro	oke down yes	sterday.							
	6.	My exams are		weel	ks away.							
	7.	The	bı	uilding shatte	ered in the earth	ıquake.						
	8.	You have not p	out	s	ugar in the tea.							
	9.	This door is		•••••								
"	10.	Sadhna wants			ir of shoes.							

Rewrite the following sentences correctly.

	1.	Karim runs fastest than Kunal.
	2.	Birbal was the more loyal minister in Akbar's court.
	3.	Mr Patnaik is an oldest man in our office.
	4	
	4.	Chetna scored the most highest marks in her class.
	5.	Sravasti is the most poorest at studies.
	6.	Pranati has the curlier hair in her family.
	7	Ciroffee are tallest than days
	7.	Giraffes are tallest than deer.
	8.	Don't make me more angrier than I already am.
	9.	Vanya is more better at grammar than her sister.
	10.	The cheetah is fastest animal on land.
CO	₹	
V		

Test 1

Α	Wri	Write the plurals of the following nouns.					
	1.	wolf	• • • • • • • • • •	5.	sister-in-la	w	
	2.	bush	•••••	6.	family		
	3.	hero	••••••	7.	valley		
	4.	passer-by	••••••	8.	photo		
В	B Write the noun of opposite gender beside each given noun.						
	1.	master	••••••	5.	waiter		
	2.	vixen	••••••	6.	peahen		
	3.	bull	•••••••	7.	host	•••••	
	4.	maidservant	••••••	8.	poetess	••••••	
С	Complete the sentences using pronouns.						
	1.	This bag is	. Where	is	?		
	2. Are these gloves ? Rajat found under table.					under the	
	3. A snake never bites (reflexive pronoun)					n)	
	4.	4. Where are the books I have been looking for?					
	5. Neha's grandmother came to visit						
	6.	6. is that person?					
D	Fill	in the blanks with suitable forms of the adjectives given in brackets.					
	1.	Which is the place in the world? (hot)					
	2.	Jupiter is the planet in the solar system. (big)					
	3.	His handwritir	ng is	than hi	s brother's.	(good)	
	4. My bag isthan yours. (heavy)5. Of the two lessons, I will learn theone first. (easy)						
						e first. (easy)	
	6.	He is therunner of his team. (bad)					

E Fill	in the blanks by forming abstract nouns from the words given in brackets.			
1.	Please give meabout the trains from Delhi to Mumbai. (inform)			
2.	The of players depends on their performance. (select)			
3.	The of a stranger saved my life. (kind)			
4.	Hard work is the key to (succeed)			
5.	Edward refused to follow the doctor's (advise)			
6.	There is no of rain today. (possible)			
7.	Takein being yourself. (proud)			
F Fill in the blanks with I or me.				
1.	Iqbal and went to my uncle's house.			
2.	My uncle dropped Iqbal and to the swimming pool.			
3.	Iqbal and met Mrs Gupta there.			
4.	In the evening, my mother and went out for dinner to Mrs Gupta's house.			
5.	Mrs Gupta made mushroom soup for my mother and			
	derline the correct verbs from those given in brackets.			
1.	My father always (burns/burn) the toast.			
2.	Hamid said, 'Father, I (want/wants) to have a cold drink.'			
3.	Nilam, you (is/are) always late!' grumbled John.			
4.	Small seeds (grow/grows) into tall trees.			
5.	Where (has/have) Toto gone?			
607				



Everyday English Grammar and Composition

To speak and write any language confidently, we must know its grammar. Everyday English Grammar and Composition is a comprehensive and learner-friendly textbook series that makes grammar interesting without compromising on the rigour the subject demands. With equal emphasis on the grammatical structures and their application in real-life situations, the lessons explain and exemplify each concept in detail, also accounting for exceptions to the rules. The exercises range from the easy to the highly challenging to test learners of varying levels of competence.

Features of the Series:

- Comprehensive coverage of grammar
- Comprehension, vocabulary and writing lessons to complement the grammar syllabus

- Well-graded
- Learner-friendly
- Colourful, attractive layout
- A wide range of practice tasks and exercises
- Clear instructions
- Online support

Four essential areas of language learning in one comprehensive book

Grammar

Vocabulary

Comprehension

Writing

The Author

Vandana Sood, a postgraduate in English, currently heads the English department at Starex International School, Vasundhara Enclave, Delhi, In 1996, the Lion's Club, Delhi, honoured her with the Best Teacher Award. With a teaching experience of more than 25 years, she is well acquainted with the challenges of English language teaching in Indian situations.

The Editor

Chandra Nisha Singh has a Master's in English Literature, and an M.Phil. and Ph.D. in Comparative Indian Literature from the University of Delhi. She is a Senior Reader in the Department of English at Lakshmibai College, Delhi. She has worked on a series of textbooks in English for primary and secondary classes. She is also one of the editors of the SCERT English textbooks.



Online Support www.vivadigital.in

Download worksheets for additional practice and instructor handbooks from www.vivadigital.in

VIVA EDUCATION

4737/23 Ansari Road, Daryaganj, New Delhi 110 002 New Delhi • Mumbai • Chennai • Kolkata • Bengaluru • Hyderabad • Kochi • Guwahati

ISBN 978-93-87153-09-7