

The Coordination Committee formed by GR No. Abhyas - 2116/(Pra.Kra.43/16) SD - 4 Dated 25.4.2016 has given approval to prescribe this textbook in its meeting held on 8.5.2018 from the Academic Year 2018-19.



STANDARD ONE





Maharashtra State Bureau of Textbook Production and Curriculum Research, Pune.



The digital textbook can be obtained through DIKSHA App on a smartphone by using the Q. R. Code given on title page of the textbook and useful audio-visual teaching-learning material of the relevant lesson will be available through the Q. R. Code given in each lesson of this textbook.

First Edition: 2018
First Reprint: 2019

© Maharashtra State Bureau of Textbook Production and Curriculum Research, Pune - 411 004.

The Maharashtra State Bureau of Textbook Production and Curriculum Research reserves all rights relating to the book. No part of this book should be reproduced without the written permission of the Director, Maharashtra State Bureau of Textbook Production and Curriculum Research, 'Balbharati', Senapati Bapat Marg, Pune 411004.

Chief Coordinator:

Smt. Prachi Ravindra Sathe

English Language Committee:

Dr Prabha Sampath, Chairman

Dr Manjushree Sardeshpande, Member

Dr Rohit Kawale, Member

Dr Muktaja Mathkari, Member

Dr. Lalita Vartak, Member

Dr Shruti Chaudhary, Member

Shri. Shridhar Nagargoje, Member

Shri. Nilesh Kedare, Member

Shri. Santosh Pawar, Member-Secretary

Cover: Snehal Page

Illustrations: Reshma Barve

Co-ordination:

Santosh J. Pawar Assistant Special Officer, English

Production:

Sachchitanand Aphale Chief Production Officer

Sunilkumar Kasbekar Production Officer

Publisher:

Vivek Uttam Gosavi

Controller

Maharashtra State Textbook Bureau, Prabhadevi, Mumbai - 400 025.

Invitee Study Group Members:

- 1. Smt. Sanjivani Pawar
- 2. Smt. Harsha Chavan
- 3. Smt. Mangala Barave
- 4. Smt. Manjusha Bodele
- 5. Smt. Pooja Thakare
- 6. Smt. Suwarna Kulkarni
- 7. Shri. Pradip Patil
- 8. Shri. Rahul Surwase
- 9. Smt. Amruta Bhalerao
- 10. Smt. Ashfiya Siddiqui
- 11. Shri. Gajanan Bodhe
- 12. Shri. Narayan Mangalaram
- 13. Shri. Rakesh Salunkhe
- 14. Shri, Tausif Ahmad
- 15. Shri. Sumit Nale
- 16. Smt. Vinita Narang
- 17. Smt. Neelima Patil
- 18. Smt. Nalini Ghodke

Typesetting:

DTP Section (Languages) Textbook Bureau, Pune.

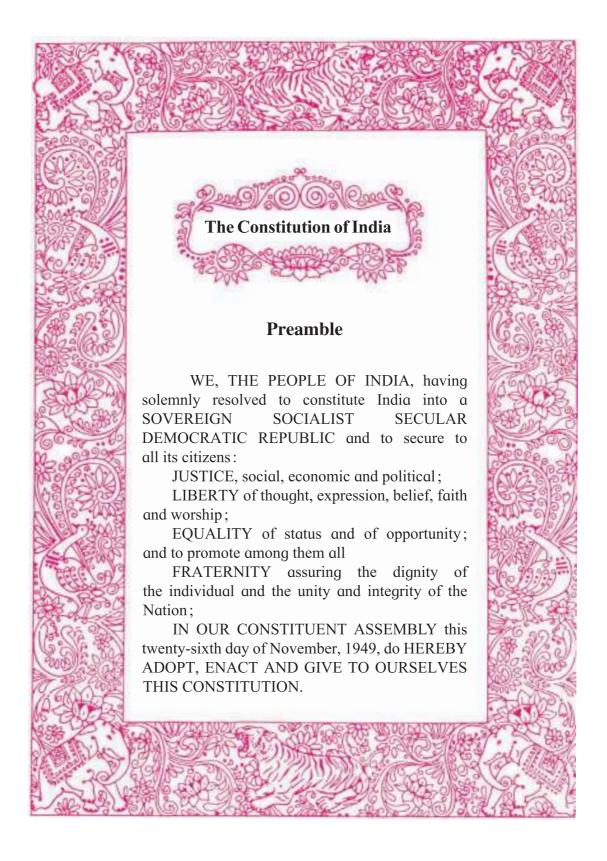
Printer:

M/s Kunal Offset, Ahmedabad

Print Order No. :

N/PB/ 2019-20/Oty 1.00

Paper: 70 GSM Creamwove



NATIONAL ANTHEM

Jana-gana-mana-adhināyaka jaya hē Bhārata-bhāgya-vidhātā,

Panjāba-Sindhu-Gujarāta-Marāthā Drāvida-Utkala-Banga

Vindhya-Himāchala-Yamunā-Gangā uchchala-jaladhi-taranga

Tava subha nāmē jāgē, tava subha āsisa māgē, gāhē tava jaya-gāthā,

Jana-gana-mangala-dāyaka jaya hē Bhārata-bhāgya-vidhātā,

Jaya hē, Jaya hē, Jaya jaya jaya, jaya hē.

PLEDGE

India is my country. All Indians are my brothers and sisters.

I love my country, and I am proud of its rich and varied heritage. I shall always strive to be worthy of it.

I shall give my parents, teachers and all elders respect, and treat everyone with courtesy.

To my country and my people, I pledge my devotion. In their well-being and prosperity alone lies my happiness.

Preface

Dear Children,

Now you are in Standard One. A most hearty welcome! We are happy to place this textbook **My English Book One** for Standard One in your hands.

Standard One is the beginning and foundation of education. To establish this foundation you should be able to speak, read and write in English properly. Until now you have heard English outside the home. Now you have to learn to read and write it. This textbook is full of songs, rhymes, poems, stories and activities. It will make your learning interesting and easy.

There are various types of rhymes and poems. You will be very happy to sing them and dance to them all together. You will enjoy stories also, to listen and tell. It would be great fun to make stories from the given pictures. Everyone will be very happy to listen to your experiences while chatting about pictures in your textbook.

There are many colourful pictures, letters and words you would love to learn. At the beginning, you will surely enjoy the fun of learning words and letters from pictures. Learn to read, to look and to say, to write by tracing again and again; everything is fun. There are also some language games. Learning the language in a playful manner will help to read the words, sentences and stories and to use them easily. From all of these you will have the pleasure of learning on your own, Q. R. Codes have been given to songs, stories, letter groups, picture reading and other activities too. You will definitely like everything.

At the end of the Standard One, I hope you will be able to speak, read and write beautifully. Friends, grow up while studying with joy. Wish you all the best for your studies!

Pune

Date: 16 May 2018 Indian Solar Year: 26 Vaishakh, 1940 SIVAIN

(Dr Sunil Magar) Director

Maharashtra State Bureau of Textbook Production and Curriculum Research, Pune.

For the Teachers

- (1) We are introducing English language in Standard One through simple language and variety of activities by which we focus on to develop the interest and confidence of English language among the children.
- (2) Practise the rhymes and songs with rhythm and actions with proper pronunciations, throughout the year.
- (3) Practise the greetings, requests, commands and simple instructions for conversation according to situations in pair or group work.
- (4) Prepare various types of teaching aids and models to enrich the vocabulary of the children and give visual exposure to the children as well.
- (5) Encourage the children to use simple words, phrases, expressions in English, regularly inside and outside the classroom.
- (6) Help the children to develop their reading and writing skills through preparatory activities.
- (7) Conduct various types of activities and language games throughout the year for the reinforcement of learning with fun / joy.
- (8) Revise all the activities at the end of each unit.
- (9) For reinforcement, fun time activities have been included at the end of every unit.
- (10) Use e-learning material to develop language skills.
- (11) Use simple and easy, maximum English language in and around the classroom. Mother tongue of the children can be used if necessary.
- (12) Use simple instructions while teaching.
- (13) It is not expected that the children always give responses in complete sentences. Accept verbal and non-verbal responses too.

The emojis/icons given below are used in this book for specific purposes.

Listening

Speaking

Reading

Writing

Conversation











The activities given for listening, speaking and conversation should not be used for reading and writing.

My English Book One - Standard One - Learning Outcomes

Suggested Pedagogical Processes	Learning Outcomes		
The learner may be provided opportunities	The learner–		
in pairs/groups/individually and encouraged to-		s and names English words miliar objects and pictures.	
• name common objects such as— man, dog etc. when pictures are shown	alphal	nizes / Identifies letters of the bet and their sounds correctly.	
• use familiar and simple words ('bat', 'pen', 'cat') as examples to reproduce the starting	capita	entiates between small and letters in print.	
sound and letter (/b/, /p/, /k/ etc)develop phonemic awareness through	proper	/ Recites poems / rhymes with r rhythm and actions.	
activities focusing on different sounds, emerging from the words in stories and texts	non-v	s and gives appropriate verbal/erbal responses.	
• sing or recite collectively songs or poems or	and st	estands the sequence of events ories in simple narration.	
rhymes with actions		es out simple instructions,	
• listen to stories, and humorous incidents and interact in English or mother tongue (home language)	01.17.08 Listen	ands and acts accordingly. s to English words, greetings, forms of expression, simple	
• ask simple questions like names of characters from the story, incidents that he/she likes in	or mo	ther tongue.	
the story, etc. (Ensure clear lip movement for children with hearing impairment to lip read.)	pictur	es in English. nouns such as 'boy', 'sun' and	
 draw or scribble pictures and images from the story as preliminary to writing 		sitions like 'in', 'on', 'under'	
• respond in mother tongue (home language)		s simple words like 'fan', 'rat', etc.	
or English or sign language or non-verbal expressions what he/she has understood in	01.17.12 Listen stories	s and enjoys fables and short	
the story or poem	01.17.13 Identi	fies different shapes.	
• listen to instructions and draws a picture		s numbers up to 10.	
• Use greetings like "Good morning", "Thank you" and have polite conversations in		s rhymes, songs and poems. nds appropriately to commands	
English such as "What is your name?", "How are you?" etc.	give	en by teachers etc.	
		stock expressions in face to nteractions.	
• Say 2-3 sentences describing familiar objects and places such as family photographs, shops, parks etc.		tes / Enacts a familiar story or	
1 /1		iates words with pictures.	

Inside the Book...

Unit One

- Welcome Song
- Greetings
- English Words We Know
- Rolly Polly
- Rhyming Words
- Words (b, c, p, t)
- My Name
- Fun Time

Unit Two

- Humpty Dumpty
- Action Time
- Let's Talk
- Daily Words
- Rain, Rain
- Words (d, f, m, n)
- Let's Find

Unit Three

- This is my head
- Requests
- Let's Talk
- Happy Birthday!
- My Fruit Basket
- Have Fun with Animals
- Let's Know New Words

Unit Four

- Clap your hands
- The Game of Addition
- Row, row, row your boat
- Let's Speak
- Two Silly Goats
- Two Wise Goats
- Words (a, e, i, o, u)
- Odd Man Out

Unit Five

- Number Song
- One and Many
- My Grandfather had a Farm
- Words (g, j, k, q)
- Magic Words
- Odd Man Out
- Words (v, w, x, y, z)
- In the Street
- Myself
- Fun Time

Unit Six

- Days of the Week
- Action Time
- Fun Time
- We love vegetables
- A Vegetable Basket
- My Vegetables
- Rainbow and the Colours
- How Are You?
- Let's Play

Unit Seven

- Twinkle, Twinkle, Little Star
- Farm House
- Let's Talk
- Brush your Teeth
- Good Habits
- Fun Time

Unit Eight

- Who are you dear?
- Word Bag
- Bingo
- Traffic Signals
- Dressing Dolly
- Get Ready for the School
- Fun Time
- We Like Cooking
- The Fox and the Crane
- English Letters
- School is over

Teacher's Pages



1. Rhymes, songs and poems

Teacher asks the children to see the picture and he/she sings the rhyme with actions. Children repeat and sing after the teacher with actions. Teacher gives practice to the children to repeat and sing after him, with actions. Teacher gives practice to the children individually and in groups, for proper pronunciation of the words, actions and gestures.

For the rhyme 5.3 teacher may use other animals and their sounds given on the same page.

For the rhyme 6.1 teacher can use flash cards/ word cards of the days of the week and for 6.7 he/she may use flash cards of colours.

For the rhyme 7.4 teacher demonstrates the way of brushing teeth and asks the children to follow the actions.

Teachers are not expected to translate the lines of the rhymes. Children can understand the meanings of the words through associated pictures, actions and gestures.

2. Stories / Skits

Narrating a story or enacting a skit is a very important and natural activity for the development of vocabulary, idiomatic expressions and fluency and stock expressions. While dealing with the stories in the textbook, the teacher should follow the following steps.

Teacher reads the story aloud. Children repeat after him/her. Teacher demonstrates the story with the help of pictures. Teacher performs the story with the help of children in upper classes or other teachers.

Teacher reads the stories / dialogues aloud and reads the narration. Children listen carefully and repeat after him/her. Teacher assigns the roles and children perform the stories/skits with proper actions and expressions.

Teacher gives opportunity to each and every child in the class to enact the stories.

Teacher can initiate discussions in children's mother tongue about the stories and may ask them to narrate the story in their mother tongue.

3. Conversations/Dialogues

A variety of conversations/dialogues included in the textbook, will give maximum exposure and practice for spoken English.

A variety of activities employed in the textbook for conversations/ dialogues include using greetings at appropriate occasions, giving introduction, seeking information, using polite requests, expressing likes and dislikes, talking about themselves, imbibing good habits, making statements, describing daily reactions/pictures/objects, giving appropriate responses in situational conversation etc.

Teacher explains the situations in the conversation with the help of the pictures.

Teacher demonstrates the conversation with the help of one or two children in the class. Teacher reads the conversation aloud and asks the children to repeat after him/her.

Teacher gives practice of the conversation in pairs/groups.

Teacher takes care that each and every child participates in the conversation and encourages them for their performance.

Teacher should see that the children always use expressions like 'Excuse me', 'Please' 'Sorry', Thank you, 'Welcome', 'It's ok', 'See you.Bye!' etc. in appropriate everyday situations.

4. Vocabulary Enrichment

'My English Book One' focuses on enrichment of vocabulary through picture reading, picture-word association activities. The textbook advocates the principle of word as a whole image approach. These words are from children's immediate surroundings, some content and structural words, naming words, action words, some word registers. (vegetables, colours, fruits, numbers etc.)

While handling/dealing with different types of vocabulary enrichment activities, the teacher should use:

- maximum flash cards with pictures
- word stripe charts
- introduction of phonic approach and visuals

Teacher focuses the children's attention on the sounds of the letter in the words. (Initial, middle and final sounds, cluster sounds)

Teacher introduces different words with the help of the pictures, actions, things/objects.

Reads the words aloud and children repeat after him/her.

Teacher prepares sets of flash cards to introduce, to give practice, revise and evaluate the new words.

The teachers should use the words as a whole image and they should not give practice of individual letter in the word as spellings. The teacher should give the practice until each and every word is learnt as a whole image.

Activity of vocabulary development

For the practice of new words, following types of activities are incorporated in the textbook.

- Listen and repeat.
- Listen and say.
- Look and ask.
- Listen and find.
- Say faster and faster etc.

5. Language Games

Maximum exposure to the language can be given through innovative types of 'Language games' at initial stage/years of language learning. Language games help children learn a new language through playway approach and fun. In this book some interesting language games are given.

Throw the Ball

The teacher asks the children to stand in a circle. He/She throws the ball to a child and asks the child to tell it's name. The child who catches the ball, tells its name. Then throws the ball to another child asking the same question. The game will continue until all the children get a chance to answer.

The teacher may use this type of game for other questions. This game can be conducted on the playground, also.

The Game of Addition

This game is given for simple sentence learning and revision of learnt words. This activity is to be employed in a group of children. The first child tells about his likes, the second repeats the first sentence and adds his/her own liking. At each stage the next child goes on increasing/adding his/her likes in some categories of word. (Fruits, vegetables, colours, games etc.) Teacher may use this game frequently for the revision of newly learnt words in a particular category.

Be quick

Teacher asks the children to listen to the words from a particular category (vegetables) and add other names of vegetables to the list. Use the game to prepare the lists of other categories also such as fruits, colours, animals etc.







1.1 Welcome Song



• Listen and repeat.



Sing a welcome song

Ring a joyful bell

Ding dong ding everybody sing


For a new day begins.

Come together one and all

Ding dong ding dong ding

Happy song of joy we bring

Ding dong ding dong ding.






1.2 Greetings



• Listen, repeat and use.









1.3 English Words We Know







1.4 Rolly Polly



1. Listen, sing and act.





Rolly polly rolly polly, up, up, up

Rolly polly rolly polly, down, down, down

Rolly polly rolly polly, in, in, in

Rolly polly rolly polly out, out, out

Rolly polly rolly polly do your left side!

Rolly polly rolly polly do your right side!









2. Say faster and faster.

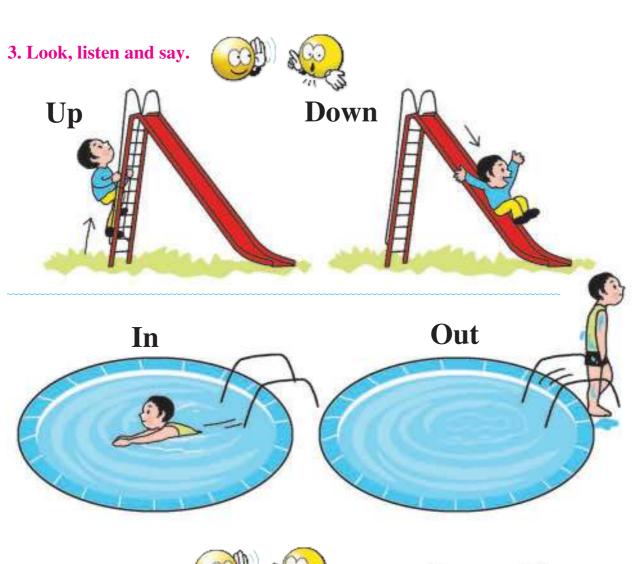


(a) up, up, up

(b) down, down, down

(c) in, in, in

- (d) out, out, out
- (e) left, left, left
- (f) right, right, right

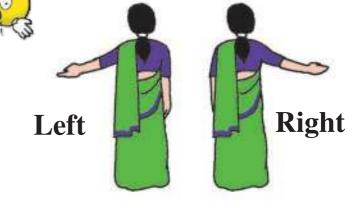


4. Listen and repeat.

cap - tap sing - ring

toy - boy song - dong

cot - pot cat - bat



5. Trace the dots.

		1	- 2	S. A. S.	27-27-12	The state of the state of
# 8 9	 3	Second	1.1	36 N. N.	11 8	A 3 3 3 3
B B 3	 		A	of the the the	1 1	5 2 7 7 7
			1	7 3 3	-	







1.5 Rhyming Words



1. Look at the picture and tell.



bat - cat



bag - tag



clap - tap



table - cable




ball - doll



dog - frog

2. Match the rhyming words.









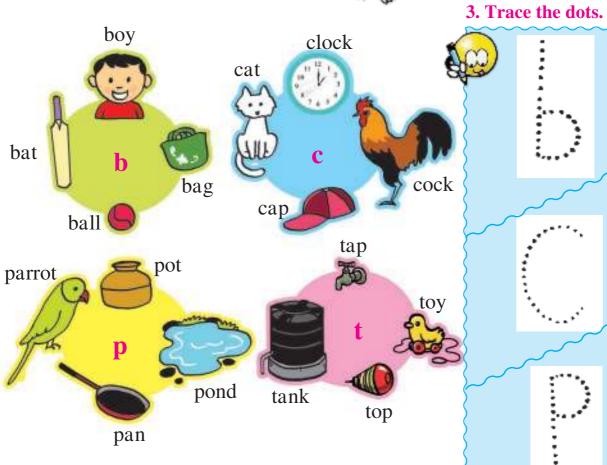
1.6 Look, listen and say



1. Look at the picture and tell.







2. Match the same objects.



























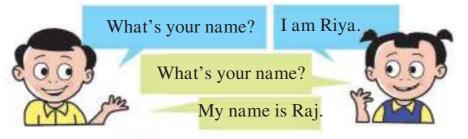


1.7 My Name











Sonal.

2. Look at the board, find and touch your name.



3. Let's talk.




Raj: What's your father's name?

Riya: My father's name is Rajan.

Teacher: Tell me the name of your school.

Riya: Zilla Parishad Primary school.







For example: Tommy













UNIT TWO



2.1 Humpty Dumpty



1. Listen, sing and act.



Humpty dumpty sat on a wall. Humpty dumpty had a great fall; All the king's horses And all the king's men Couldn't put Humpty together again!

2. Listen carefully and repeat. Clap if the words rhyme.



all - tall

fall - fast

clap - tap

pin - tin

pot - pan

humpty - dumpty

toy - boy

wall - fall





2.2 Action Time



1. Listen and act.



Stand up.



Sit down.
















Turn left.



Turn right.



2. Trace the dots.










2.3 Let's Talk

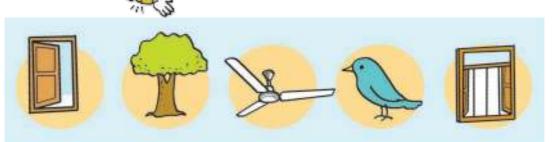



1. Listen and repeat.





2. Look and say.









2.4 Daily Words



• Look and say.







2.5 Rain, Rain







Rain, rain
Come again
We'll play
Another game.

Rain, rain
Do not fail
Paper boats
We'll sail.



2. Listen and repeat.



come

game

sail

fail

paper

boat



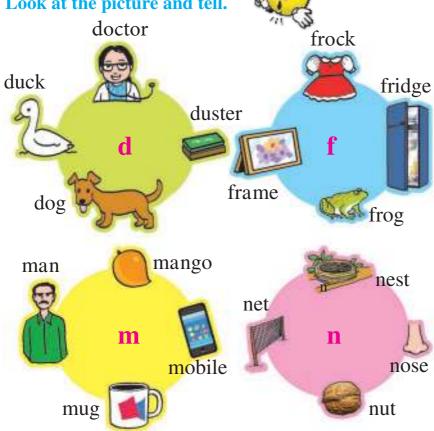


2.6 Look, listen and say.



4. Trace the dots.





2. Listen and repeat.



man - pan - fan

bag - tag

ball - tall - call


nose - rose

net - pet

clap - tap

frame - name

3. Listen and match.







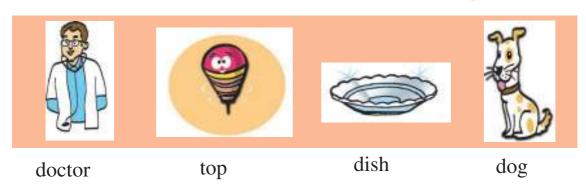


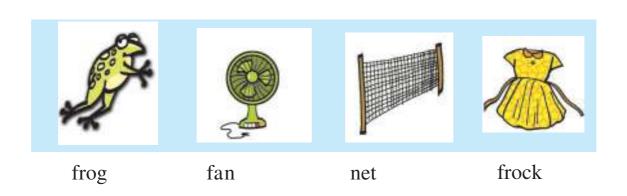
2.7 Let's Find

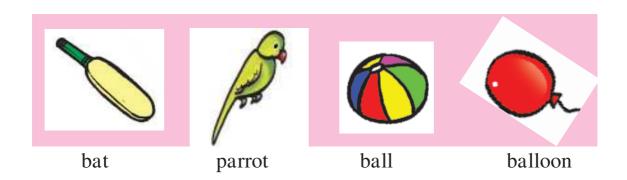


1. Listen, repeat and circle the odd man out.









2. Listen and repeat.

doctor	dish	dog
frog	fan	frock
bat	ball	balloon



UNIT THREE



3.1 This is my head

1. Listen, sing and act.









These are my fingers and these are my toes. This is my head and this is my nose.

These are my ears, on my head at the side.

These are my eyes,

I can open them wide.

This is my mouth and here are my teeth.

These are my knees and my feet are beneath.

I can wave my arms and wiggle my nose.

I can stretch my arms and touch my eyes.

I can hold my hands together, and then.....

It's time to start all over again!













2. Listen and act.

Show me your head. Show me your nose. Show me your knees.



3.2 Requests







Please give me a pencil / an eraser / a ruler...





2. Listen and repeat.

Anuja: Excuse me.

Arnav: Yes?

Anuja: Please give me your book.

Arnav: Here it is. Anuja: Thank you.

Arnav: Welcome. / It's my pleasure.





3.3 Let's Talk



1. Listen and repeat.

Teacher: Do you have a bat?

Raj : Yes. / Yes. I do. / Yes. I have.

Teacher: Do you have a cap?

Riya : No. / No. I don't have.

Teacher: Do you have a bag?

Abha: Yes. / Yes. I do. / Yes. I have.

2. Practise the same question using the following things.















3.4 Happy Birthday!




1. Listen, sing and act.

Happy birthday to you,
Happy birthday to you,
Happy birthday dear little one,
Happy birthday to you.

May God bless you,
May God bless you,
May God bless dear little one.
May God bless you.

Happy long life to you,
Happy long life to you,
Happy long life dear little one,
Happy long life to you.



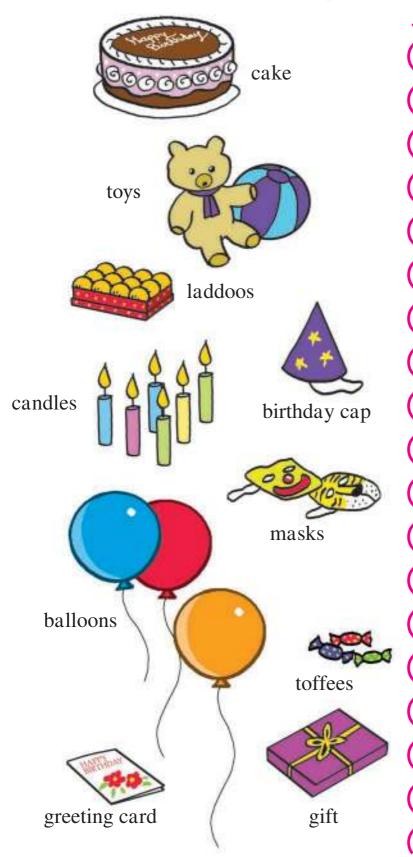
2. Colour the words.

Happy Birthday?

3. Look, listen and say.



4. Trace the dots.










3.5 My Fruit Basket




1. Look at the picture. Listen and learn.



2. Listen, repeat and talk to your friends.

(a) : Do you like apples ?: Yes.Yes, I do.

(b) : Do you like apples ?: No.No, I don't.





3. Look at the pictures and tell.

Pranav has a pineapple.

He has many mangoes. Shreya has a water-melon.

Shreya has a water-melon. She has many oranges.

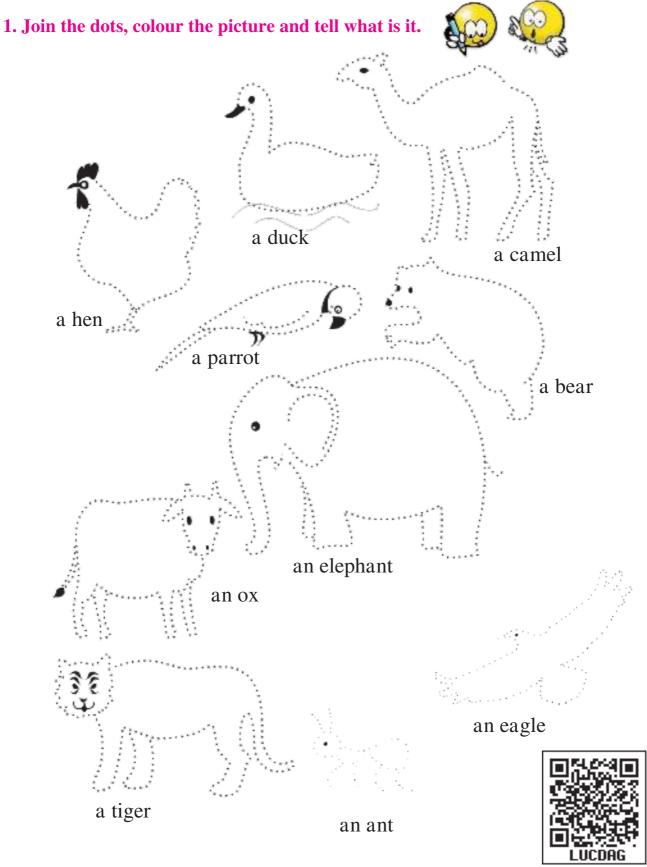






3.6 Have Fun with Animals



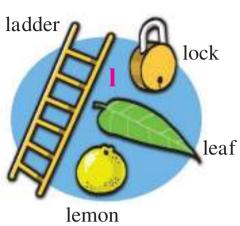




3.7 Let's Know New Words














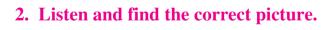




rose









Leela has a lemon and a leaf. Hemant has a hen and a hat. Rashid has a ribbon and a rose. Sonabai has a sack and a sickle.







3. Look, listen and say.







4. Look, listen carefully, repeat and enact.







sit



stand



sleep



smile




speak



swim



start



stop





UNIT FOUR



4.1 Clap your hands



1. Listen, sing and act.







Clap your hands, Clap your hands Listen to the music and Clap your hands.

Stamp your feet, Stamp your feet
Listen to the music and
Stamp your feet.



Turn around, Turn around Listen to the music and Turn around.

Jump up high, Jump up high, Listen to the music and Jump up high.



2. Listen and act.

Leader: I am the leader. Do as I say.

Clap your hands. Touch

Bend down. your head.

Jump in. your eyes.

Jump out. your ears.

Stand up. your nose.

Sit down. your knees.

Close your eyes. your shoulders.

Open your eyes. Tap your feet.





4.2 The Game of Addition



1. Look at the picture. Listen carefully and repeat, then talk to your friends.

Tai : What do you like Priya?

Priya: I like apples.

Tai: Ok, please take one.

Priya: Thank you, Tai! Let's share.

Tai : Oh yes, sharing is fun!

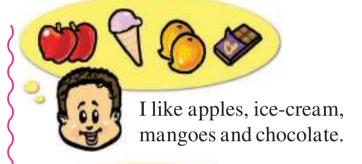



2. Look, listen and speak.













Let's start again.



4.3 Row, row, row your boat



1. Listen, sing and act.



Row, row, row your boat

Gently down the stream

Merily, merily, merily

Life is but a dream.



Row, row, row your boat

Gently down the stream

If you see a crocodile,

Don't forget to scream!

Row, row, row your boat

Gently to the shore

If you see a lion

Don't forget to roar!

2. Listen and repeat the words.

row

stream

dream

life

crocodile

scream

shore

lion

roar





4.4 Let's Speak








Can you draw a ball?



Yes, I can.



No, I can't.









Can you sing?

Yes, I can.

Can you draw a table?

No, I can't.

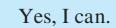


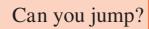






Can you clap?





Yes, I can.













4.5 Story Time - 1




1. Listen carefully and enact.




There were two goats. They were crossing a narrow bridge.







They started fighting and lost their balance.






Story Time -2



2. Listen carefully and enact.

Two Wise Goats

There were two goats. They were crossing the same narrow bridge.



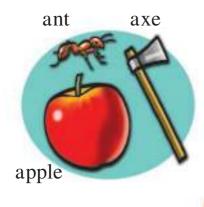



4.6 Let's Know New Words



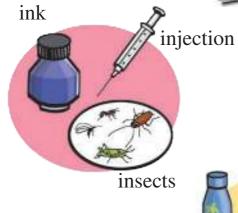






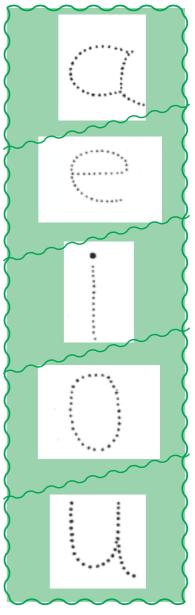


engine















4.7 Odd Man Out



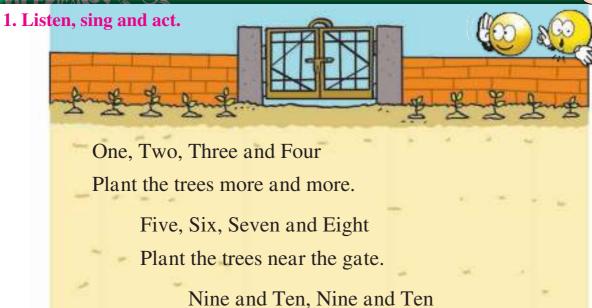





UNIT FIVE



5.1 Number Song





2. Look, repeat. Learn to count in English.

10

nine flowers

ten flowers





5.2 One and Many



1. Look at the picture and repeat after me.





one balloons balloon



one bird



many birds



one kite



many kites

2. Look at the picture. Say with me.


a train		How many trains ?	
a boat		How many boats ?	
a car		How many cars ?	
a bicycle	50 50 50 50 50 50 50 50 50 50 50 50 50 5	How many bicycles?	





5.3 My Grandfather had a Farm





dogs: bow-wow cows: moo-moo hens: cluck-cluck









ducks : quack-quack



cats: meow-meow






5.4 Look, listen and say



1. Look, listen, repeat and learn.



2. Trace the dots.







5.5 Magic Words

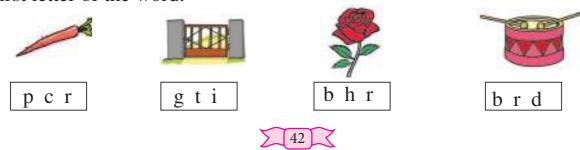


1. Look at the picture and say.



2. Listen, repeat and circle the letter.

Listen, say the name of each object aloud and circle the sound of the first letter of the word.



3. Look at the pictures. Listen, repeat and use.



















5.6 Odd Man Out



1. Look at the pictures. Tell the English words. Find the odd man out.



The word which begins with a different sound.

























2. Look at the pictures. Tell the English words. Find the odd man out.



The word which ends with a different sound.





























5.7 Let's Know New Words



1. Look, listen and repeat.











vulture



woman



watch



violin



axe

OX

mixture

yoke





zero



zip

2. Look, listen, repeat and enact.





















5.8 In the Street



1. Spot the English words in your surroundings.





5.9 Myself



1. Let's speak in English.

Teacher: Riya, tell me something about yourself

Riya : My name is Riya.

I am six years old.

I live in Nashik

I go to Vidyamandir school.

I am in Standard One

I like banana.

2. Now tell me about yourself.

My name is .


I am years old.

I live in .

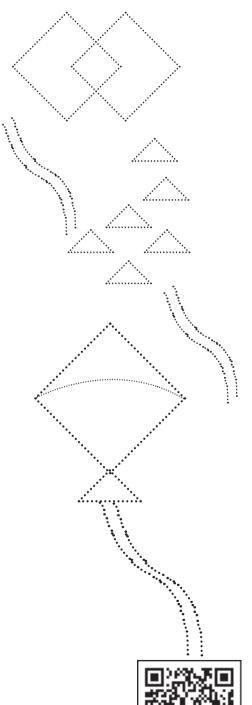
I go to school.

I am in Standard

I like



3. Trace the dots.






5.10 Fun Time



• Join the dots and complete the pictures.









6.1 Days of the Week



1. Listen, sing and act.






Sunday, Monday, Tuesday too.

Wednesday, Thursday just for you.

Friday, Saturday that's the end.

Now let's say those days again!



2. Listen and repeat.





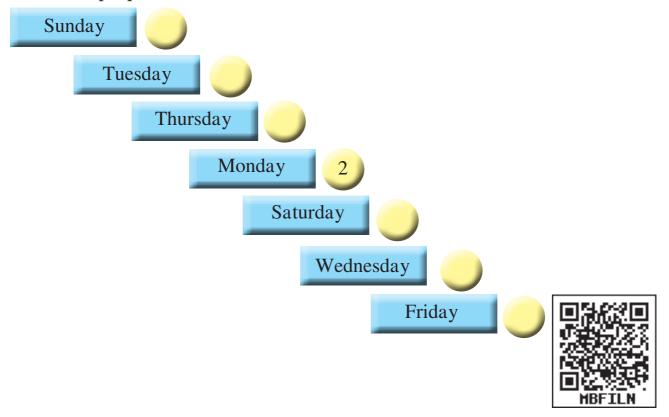
January	July	
February	August	
March	September	
April	October	
May	November	
June	December	

3. Find the names of the days.

JANUARY Wednesday **Thursday Saturday Sunday Monday Tuesday Friday**

4. Look, listen and answer.

- (a) How many Sundays are there in January?
- (b) Look at the calendar and put the days of the week in the proper order.





6.2 Action Time



• Listen and act.

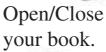




Make a line.

Stand straight.







Put your books in your bag.

Jump on the spot.



Turn around.



Give/Take a pencil/ruler.

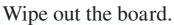



Turn left.



Turn right.












6.3 Fun Time



• Join the dots and complete the pictures and colour them.







6.4 We love vegetables



• Look, listen and learn.







cabbage

cauliflower

carrot







tomato

potato

onion







peas

beans

cucumber







chillies

garlic

ginger







radish

brinjal

pumpkin





6.5 A Vegetable Basket



1. Listen and say. Listen to the names of the vegetables and add other names to it.



Speak! Speak!!

What speak?

Vegetables name, be quick!

Tomato, be quick!

Potato, be quick!

Radish, be quick!

Onion, be quick!

Cauliflower, be quick!

Lady's finger, be quick!

Carrot, be quick!

Peas, be quick!

Ohh! I didn't get it!





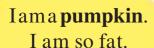






6.6 My Vegetables





Hello my friends, I am a little cook. Who are you?

I am a cabbage. I have lots of clothes on my body.

> I am a potato. I am your favourite one.

I am a cucumber. I am slim

and tall.

I am a chilly. I am hot and spicy.

I am a tomato. I am red and juicy.

I am a **spinach**. I am green and leafy.

I am an onion. You will cry if you cut me.





6.7 Rainbow and the Colours

1. Listen, sing and act.

Red, orange, yellow,
Green, blue, indigo
And violet makes a rainbow.
Let's sing again
Red, orange, yellow,
Green, blue, indigo
And violet makes a rainbow.



2. Join the colours with the things.





4. Look, listen carefully and repeat.

Meena: What colour is the parrot?

Raju: The parrot is green.









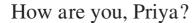




6.8 How Are You?



1. Look, listen, repeat and enact.







Priya breaks a cup.

Priya climbs a hill.

Priya gets a bicycle.







Priya's friend pushes her.

Priya has to go out in the dark.

Priya watches TV at night.







2. Look and tell.



: How's Priya feeling?

: She is feeling sad. / She is sad.



How's Sumit?

: He is happy.





6.9 Let's Play



1. Look at the pictures. Listen and answer.

(1) **Teacher**: What are they playing?

They are playing tipcat. Soham







tipcat



hide-and-seek



marbles



hopscotch



skipping rope



cricket

2. Listen and answer.

Teacher: What do you play?

I play cricket. / We play marbles. **Priya**



cricket



hockey



football



tennis



UNIT SEVEN



7.1 Twinkle, Twinkle, Little Star



1. Listen, sing and act.



Twinkle, twinkle, little star, How I wonder what you are! Up above the world so high, Like a diamond in the sky.

When the blazing sun is gone, When he nothing shines upon, Then you show your little light, Twinkle, twinkle, all the night.

2. Listen and repeat.

little

star

world

high

like

sky

sun

show

light

night






7.2 Farm House



1. Look and find the things from the picture.



2. Look at the picture and answer.

- (a) Who is riding a bicycle? (b) Where are the fishes?
- (c) What is the boy doing?
- (d) Where is the rabbit?





7.3 Let's Talk



• Look and say.







Riya is drawing a picture.



Max is playing football.



Raj is reading a book.



John is singing a song.



Ruhi is sleeping in the bed.



Ali is swimming in the pool.



Priya and Prasad are going to school.





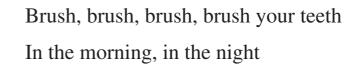
7.4 Brush your Teeth



• Listen, sing and act.







Take the brush and add some paste, Brush your teeth without any haste,

Brush the teeth from left to right, Till the cleaning, feels so right

Brush it up, brush it down,

Move the brush round and round.





7.5 Good Habits



• Listen and speak.

I wake up in the morning.



I do exercise.



I brush my teeth.

I comb my hair.





I wash my hands.







I read a book.



■ AND HE HOYOHZ




7.6 Fun Time



• Join the dots, complete the picture and colour it.







UNIT EIGHT



8.1 Who are you dear?



1. Listen, sing and act.



I see you in the school, Who are you dear? I teach the student, I am a Teacher!





I see you in the hospital, Who are you dear? I treat the patients, I am a Doctor.

I see you in the bus, Who are you dear? I drive the bus, I am a Driver.





I see you on the farm, Who are you dear? I work on the farm, I am a Farmer.

I see you on the border, Who are you dear? I fight for the nation, I am a Soldier.



2. Who is this?











8.2 Word Bag



Pick out one card from each bag and match the picture with word. If the picture card is not matched with the word card ask the child to pick out another picture card. Play the game until you get the picture card matching with the word card.

Picture Bag





8.3 Bingo



• Listen carefully and number the correct picture.

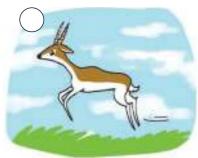








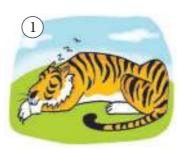







Teacher:

- 1. The tiger is sleeping.
- 2. The deer is running.
- 3. The crow is flying.
- 4. The peacock is dancing.
- 5. *Aaji* is cutting vegetables.
- 6. Sonal is going to school.
- 7. Raju is knocking on the door.
- 8. Sneha is going on a scooter.
- 9. Kapil is driving a bus.













8.4 Traffic Signals



1. Listen and sing.



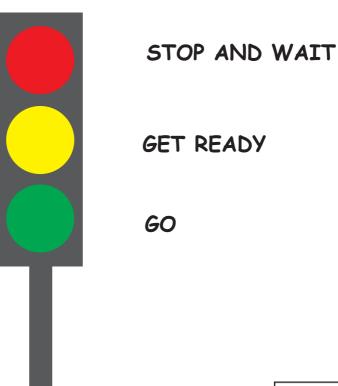


Red light, Red light, What do you say? I say, 'Stop! Stop! right away.'

Yellow light, Yellow light, What do you mean? I mean, 'Wait! Wait! till the light is green.'

Green light, Green light, What do you say? I say, 'Go! Go! right away.'

2. Watch carefully and act accordingly.



3. Draw the traffic signals and tell what they are saying







8.5 Dressing Dolly



• Look at the pictures and tell.





a shirt



shorts



: What shall Dolly wear today?

: A green shirt, black shorts and sandals.

a skirt



a sweater



a dress



shoes



sandals



socks



a frock



a coat



a blouse



a belt



buttons



a scarf



a cap





8.6 Get Ready for the School.




• Look at the pictures. Listen, repeat and enact.



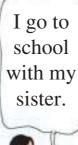
















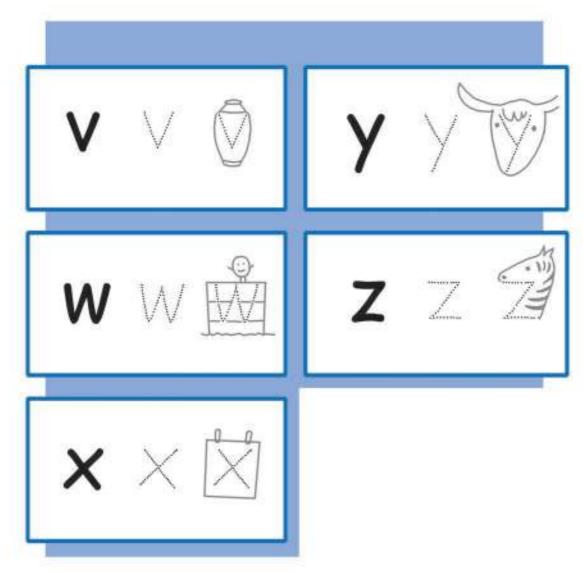


8.7 Fun Time



• Join the dots, complete the picture and colour it.









8.8 We Like Cooking



1. Look, listen, repeat and speak.



Ajoba is shelling peas.



Anil is washing vegetables.



Anita is cutting

carrots.





Aaji is grating cucumber.











2. Listen, repeat and answer.

What's Anil doing?

He is washing vegetables.

What's Anita doing?

She is cutting carrots.

Father is frying puris. Mother is making kheer.

What We Use In Our Kitchen



pots



a pan



a sieve



a knife



a spoon











a tray



a pressure cooker



a mixer



a grater





8.9 The Fox and the Crane



• Look, listen and enact.







Once, a fox met a crane.

"Hello, Crane. How are you?"

"I am fine. Thank you. How are you?"

"I am fine. Crane, do you like *kheer*?"

"Oh, yes. I love kheer."

"Then come to my house. We'll have *kheer*."

Crane went to Fox's house. Fox served *kheer* in two dishes.



"Eat up your kheer quickly. Then, I will give you some more."

Poor Crane!

He could not eat quickly from the dish.



Fox ate up all the *kheer*. He began to laugh, 'Ha, ha, ha!'

Crane said, "Fox, come to my house tomorrow. We will have some more *kheer*."

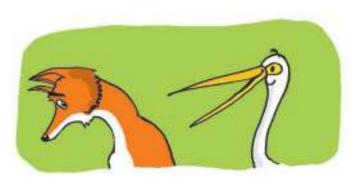
Fox went to Crane's house.

Crane served *kheer* in two tall pitchers.

"Eat up your *kheer* quickly. Then, I will give you some more."

Poor Fox! He could not eat quickly from the pitcher. So Crane ate up all the *kheer*.





Fox learnt his lesson.





8.10 English Letters



1. Look at the English letters.

A a	B	C	D	E	f	g
H	I i	J	K k	L	M m	N
0	P	Q	R	S		U
	V	W	X	y	Z	■ N5YGL1



8.11 School is over.



