

Your Russell County Kentucky Farm Bureau welcomes you to the Russell County Jaycees Fair!



Philip Walker Agency Manager

We appreciate the patronage and support of our local KY Farm Bureau Insurance office from all our current members.

We look forward to continuing to serve you with all your insurance needs.

Did you know that you could save 20% on your property insurance by insuring your auto with us? Call or come by today for a free quote!



234 Steve Drive
Russell Springs, KY
Open Mon-Fri
8:00am - 4:30pm

Call or come by for a quote today! (270) 866-3033

FAIR BOARD

President	Bradly Anderson
1st Vice President	
2nd Vice President	Calvin Kerr
3rd Vice President	Robert Luttrell Jr
Secretary/Treasurer	Dustin Adkins
Fair Manager	Dustin Adkins
Officers Patrick Campbell, Ma	rk Prader, Justin Godsey
Lu	cas Coe, Samuel Gosser

FAIR ADVISORY BOARD

Vocational Agriculture	.Bethany Garmon & Dustin Gosser
4-H Extension Agent	Christy Martin
County Extension Agent for Ag	ricultureJonathan Oakes
Farm Bureau	
Russell County Cattleman's As	sociationJared Foley

LIVESTOCK HEALTH REQUIREMENTS

All livestock/animals offered for the sale or exhibition at Kentucky County fairs shall meet the following regulations according to KRS Chapter 257:

a. 302 KAR 20:040 (Entry into Kentucky)

b. 302 KAR 20:065 (Sale and Exhibition of KY Origin Livestock) Any questions concerning these health regulations should be directed to your local veterinarian or the Kentucky State Veterinarian's office at 502-564-3956. Livestock Health Regulations can be obtained on the Kentucky Department of Agriculture web site: http://www.kyagr.com/statevet/ah/index.htm

Please be advised that Livestock Health Regulations are subject to change at any time.

CORPORATE SPONSORS

SATURDAY, JUNE 5	Bank of Jamestown
	Monticello Banking Company
MONDAY, JUNE 7	Kentucky Farm Bureau
	Tarter Gate
TUESDAY, JUNE 8	Gaddie Shamrock
WEDNESDAY, JUNE 9	Russell County Hospital
	City of Russell Springs
THURSDAY, JUNE 10	Duo Broadband
	Citizens Bank
FRIDAY, JUNE 11	Don Franklin Motors
	Russell County Farm Store
	Branscum Construction
	First National Bank
	The Fruit Market

GENERAL RULES AND REGULATIONS

- Russell County Fair is planned and conducted according to the Kentucky Department of Agriculture regulations for the use of state funds.
- Open classes are open to all exhibitors unless specified otherwise.
- 3. Entries made in 4-H, FFA, and FHA Classes must have been produced in conjunction with an approved project sponsored by these organization.

RUSSELL COUNTY JAYCEES

Dustin Adkins Bradley Anderson Brently Anderson Troy Anderson Joey Antle **Gene Barnes** Ricky Barnes Joe Branscum Michael Bray **Travis Brown Clifton Bunch David Burke Patrick Campbell Dante Carpenter Lucas Coe** Steve Coe **Mark Collins**

Eddie Copley Brian Crow Zach Crow James Dykes Jason Eads **Darry Flatt** Mike Flatt Al Foley **Mickey Garner Justin Godsey** Jonathan Gosser **Matt Gosser Samuel Gosser Matthew Helm** Jason Hughes John Jones Calvin Kerr

Tony Kerr Craig Leach Chris Luttrell Robert Luttrell Jr. Allen McQueary P. John McQueary **Jeff Meyers Robbie Morgan** Ross Morgan **Chad Pendleton** Mark Prater Lyle Rexroat Michael Reynolds **Dwight Richards** Wesley Roberts **Brett Robertson Dean Roy**

Bradley Russell
Charles Shaw
Mark Shepard
Jamie Spaw
Trent Stapp
Troy Stapp
Glenn Whitis
Brian Wilson
Jason Wilson
Joe Todd Womack
Justin Womack

≈ Saturday, June 5 ≈

RUSSELL COUNTY JAYCEES FAIR PAGEANTS

For Information Contact (270) 566-1168

ALL CROWNS FURNISHED BY CHANTILLY BRIDAL AND FORMAL WEAR NORTHRIDGE SHOPPING CENTER, RUSSELL SPRINGS

BABY SHOW - 9:00 A.M.

Registration: 8:00 A.M. **TO** the time of your age group

REGISTRATION FEE: \$10.00 payable at time of registration. CASH ONLY. NO CHECKS, NO EXCEPTIONS, NO REFUNDS.

Categories of Competition

Boys 0 to 6 months
 Girls 0 to 6 months
 Girls 0 to 6 months
 Girls 6 to 12 months

DRESS CODE: *Babies 0-12 months will wear diapers ONLY! No diaper covers. No accessories (hair bows, hair bands, ties, socks, shoes, etc.) *May wear plain rubber band (no color) in their hair. *Babies assigned number must be displayed on parents shoulder. *All judges' decisions are final.

 5. Boys 12 to 18 months
 6. Boys 24 to 36 months

 7. Boys 18 to 24 months
 8. Girls 18 to 24 months

 9. Boys 24 to 36 months
 10. Girls 24 to 36 months

11. Multiples: Ages 0 - 24 months (boys & girls)

DRESS CODE: *Children 12-36 months will wear casual play clothes. Suggested attire includes sundresses, overalls, jumpers and shorts outfits. *All contestants must follow dress code. Assigned numbers must be displayed on parents shoulder, or on left side of contestants hip. *All judges' decisions are final.

AWARDS: *First Place in each category receives a silver plate and ribbon. *First, Second and Third runners-up in each category will receive ribbon.

TINY MISS - 11:00 A.M.

Registration: 8:00 A.M. - 11:00 A.M.

REGISTRATION FEE: \$15.00 payable at time of registration. CASH ONLY, NO CHECKS, NO EXCEPTIONS, NO REFUNDS.

*Contestants must have reached their 3rd birthday and cannot have reached their 5th birthday by midnight of June 2 of current year.

DRESS CODE: *Contestants will appear in Sunday dresses. No floor length dresses. *Violation of these rules will result in a scoring of 0. *No telephone registration will be accepted. *Contestants must be a resident of Kentucky. *All judges' decisions are final. **AWARDS:** *First Place will receive crown, sash and silver plate.

PRINCE AND PRINCESS - 11:30 A.M.

Registration: 8:00 A.M. - 11:30 A.M.

REGISTRATION FEE: \$40.00 payable at time of registration. CASH ONLY, NO CHECKS, NO EXCEPTIONS, NO REFUNDS. *Contestants must have reached their 5th birthday and cannot have reached their 8th birthday by June 30 of current year. *Must enter as a couple and will be judged as a couple. *Must represent the first country fair they win in the given year at the state fair. *All state rules apply.

DRESS CODE: *No props will be allowed. *Girls can wear hair bows. *Short dresses only for girls. Boys do not have to wear a suit and can wear shorts for the local pageant. *Shoes must be worn. *Violation of these rules will result in a scoring of 0. Judges may request interview at Judges tables. All judges' decisions are final.

AWARDS: *Winner will represent Russell County at the state Little Miss and Mister pageant to be held in August at the KY State Fair. *Winner receives crown, sash and silver plate.

MISS PRE-TEEN - 12:30 P.M.

Registration: 8:00 A.M. - 12:30 P.M.

REGISTRATION FEE: \$40.00 payable at time of registration. CASH ONLY, NO CHECKS, NO EXCEPTIONS, NO REFUNDS.

*Contestants must have reached their 8th birthday by June 30 and cannot have reached their 13th birthday by October 31 of current year.

DRESS CODE: *The contestant will appear in evening wear. *There will be a dressing area for contestants and ONE female adult only, no others will be allowed in the dressing area. *All state rules apply. *All judges decisions are final. *Contestants may be disqualified due to any un sportsman like behavior or act unbecoming of Miss Pre-Teen Russell County. *Score sheets will not be given out after the pageant. Contestants may be asked queastions at Judges table.

AWARDS: *Winner will compete at the state pageant competition in October. *Winner receives one night lodging at the state pageant, as well as crown, sash and silver plate.

MISS TEEN - 2:30 P.M.

Registration: 8:00 A.M. - 2:30 P.M.

REGISTRATION FEE: \$50.00 payable at time of registration. CASH ONLY, NO CHECKS, NO EXCEPTIONS, NO REFUNDS. *Contestants must have reached their 13th birthday by October 31 of current year, and cannot have reached their 16th birthday by October 31 of current year. The contestants must be single, never married, never had a marriage annulled and never had children.

DRESS CODE: *The contestant will appear in evening gown. *Interviews begin at 1:30 P.M. Interview attire, Sundays best. *There will be a dressing area for contestants and ONE female adult only, no others will be allowed in the dressing area. *All state rules apply. *All judges' decisions are final. *Contestants may be disqualified due to any un sportsman like behavior or act unbecoming of Miss Teen Russell County. *Score sheets will not be given out after the pageant.

AWARDS: *Winners will receive, crown, sash, silver plate, two nights lodging for state

MISS RUSSELL COUNTY - 4:30 P.M.

Registration: 8:00 A.M. - 4:30 P.M.

REGISTRATION FEE: \$50.00 payable at time of registration. CASH ONLY, NO CHECKS, NO EXCEPTIONS, NO REFUNDS. *Contestants must have reached their 16th birthday by October 31 of current year and cannot have reached their 22nd birthday by October 31 of current year.

DRESS CODE: *The contestant will appear in swimsuit (with shoes) and evening gown. *Interviews will be held on day of pageant at 3:30 P.M. at the fairgrounds. *There will be a dressing area for contestants and ONE female adult only, no others will be allowed in the dressing area. *All state rules apply. *All judges' decisions are final. *Contestants may be disqualified due to any un sportsman like behavior or for any behavior unbecoming of Miss Russell County. Score sheets will not be given out after the pageant. *Winner will compete at the annual convention state pageant in January.

AWARDS: *Winner receives two nights lodging at the state pageant as well as crown, sash and silver plate.

MRS. RUSSELL COUNTY FAIR - 5:15 P.M.

Registration: 8:00 A.M. - 5:15 P.M.

REGISTRATION FEE: \$30.00 payable at time of registration. CASH ONLY, NO CHECKS, NO EXCEPTIONS, NO REFUNDS. *Contestants must be 18 and older and must be married.

DRESS CODE: *The contestant will appear in formal wear only. *All judges' decisions are final. *Contestants may be disqualified due to any un sportsman like behavior or for any behavior unbecoming of Mrs. Russell County. *Score sheets will not be given out after pageant.

AWARDS: *Winner receives crown, sash, and silver plate.

~ Saturday, June 5 ~



Serving Your Financial Needs Since 1899

www.bankofjamestown.com 270-343-3186

Enjoy the R.C. Jaycee Fair! We look forward to seeing you Tuesday Night!!



FDI



CORPORATE SPONSOR

2554 S. Hwy. 127 Russell Springs, KY 42642 270-866-7322 www.bankatmbc.com

Carnival Opens - 6:00 p.m.

PARADISE AMUSEMENTS

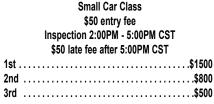
http://www.paradiseamusementsfl.com

DEMOLITION DERBY 7:00 p.m. CST Big Cars, Small Cars, Kids Class, Power Wheels

Big Car Class \$50 entry fee Inspection 2:00PM - 5:00PM CST \$50 late fee after 5:00PM CST 1st\$1500 1st 2nd\$800 2nd 3rd\$500 3rd

free entry!

Pretty Car Contest
Winner gets one night



Kids Class Big and Small \$50 entry fee Inspection 2:00PM - 5:00PM CST \$50 late fee after 5:00PM CST

\$400 plus 100% Payback



Power Wheels
Ages 8 and Under

For information regarding derby contact Brad Russell @ (270) 566-1479

≈ Sunday, June 6 ≈

Free Gate



Car, Tractor, & Motorcycle Show 12:00 CST - 3:00 CST No Entry Fee



For more info contact: Glen Whitis (270) 585-3227

Music in the pavilion Gospel Singing 2:00 pm CST

Russell County Jaycees Pleasure Horse Show 100% PAYBACK!

<u>Sunday June 6, 2021</u>	4
2:00 PM (Central Standard Time)	5
Russell County Fairgrounds	6
1540 Lakeway Drive, Russell Springs, KY	7 Youth Pleasure Walking (11 Year Old and Under)
	8Men's Pleasure Racking
Entry Fee:	9
<u>Classes 1 - 19 = \$10</u>	10Ladies Pleasure Racking
<u>Classes 20 - 22 = \$20</u>	11 Ladies Western Pleasure - Non-Gaited
	12
Payback for all classes:	13 Open Spotted Pleasure Horse
1st - 40%, 2nd - 30%, 3rd - 20%, 4th - 10%	14Ladies Pleasure Walking
	15 Youth Pleasure Racking
All Horses are required to have current Coggins and Health Certificate	16
-Not Responsible for theft or accidents	17
For More Information contact Troy Anderson (270) 585-1415	18 Generation Gap Pairs - At least 10 years difference between riders
	19
<u>Classes</u>	20
1 Stick Horse (Kids 10 & Under - Must bring own stick horse)	21Pleasure Walking Championship
2 Leadline (Kids 6 & Under)	22 Pleasure Racing Championship
BPony Pleasure (16 & Under)	

≈ Sunday, June 6 ≈

Sparkling Stars Special Needs Pageant

Sunday, June 6 * 3pm CST

Russell County Fairgrounds

2000 Lakeway Drive Russell Springs, KV 42642



 Pageant is open to ANY male or female, ages Newborn to 99+ who have an Intellectual, Developmental, or Physical Disability ~

~ Pageant is open to contestants in Russell County and all surrounding counties ~

~ All contestants receive special prizes! ~

FREE ADMISSION FOR BOTH CONTESTANTS AND SPECTATORS!

For more information, please see the rules/guidelines on the Russell County Jaycee Facebook page or contact Kelly Guffey at 606-340-7475

≈ Monday, June 7 ≈



CORPORATE SPONSOR

234 Steve Drive, Russell Springs, KY Open Monday - Friday 8:00am - 4:30pm Call or come by for a quote today! (270) 866-3033

CORPORATE SPONSOR

TARTER

Working Harder Since 1945

P.O. Box 10 • Dunnville, KY 42528 • 606-787-7455

Carnival Opens - 6:00 p.m.

PARADISE AMUSEMENTS

http://www.paradiseamusementsfl.com

Fresh-Off-The-Farm Truck and Tractor Pull

Antique Tractor / Farm Stock Tractor / Truck Pulls
June 7 @ 7:00 PM CST
Weigh-In Starts at 4:30 PM CST
1165 Lakeway Drive
Russell Springs, KY



Hook Fee: \$25 per hook

Weight Classes

Antique: 3,500 lb / 4,500 lb / 5,500 lb / 6,500 lb

Farm Stock: 7,500 lb / 9,500 lb / 11,500 lb / 13,500 lb / 15,000 lb

Trucks: 6,500 lb / 8,500 lb

100% Payout on all classes Payout on top 3 places per class

\$100 guaranteed 1st, \$50 guaranteed 2nd, \$25 guaranteed 3rd.

Classes with 10+entries: Additional \$100 to 1st, \$50 to 2nd, and \$25 to 3rd.

Trophy presented to 1st Place in Each Class.

Multiple Hooks Allowed, But Machine Can Only Place Once!!!!

COME ENJOY A PULL WITH NO POINTS-CHASING OR MEMBERSHIP FEES:
JUST COLD HARD CASH AND BRAGGING RIGHTS!

Please contact me for Rules. Either on Facebook, email swg90@yahoo.com, or at 606-224-3989

~ Tuesday, June 3 ~

FLORAL HALL / 4-H ENTRIES





UNIVERSITY OF KENTUCKY KENTUCKY STATE UNIVERSITY U.S. DEPARTMENT OF AGRICULTURE AND KENTUCKY COUNTIES, COOPERATING

University of Kentucky, College of Agriculture, Cooperative Extension Service Educational programs of the Kentucky Cooperative Extension Service serve all people regardless of race, color, age, sex, religion, disability, or national origin.

RUSSELL CO. EXTENSION OFFICE • 2688 SOUTH HWY. 127 • RUSSELL SPRINGS, KY 42642 • 270-866-4477 • FAX 270-866-8645

4-H Floral Hall Entries June 2021

GENERAL RULES FOR 4-H ENTRIES:

Apply to all 4-H Club Exhibitors and/or Exhibits Russell County Fair 2021

Christy Martin, County Extension Agent for 4-H Youth Development Kentucky State Fair General Rules applying to all 4-H Exhibits except livestock listed previously in the State Fair catalog.

- 1. Age—any 4-H member who has passed his/her 9th birthday or is in the 4th grade as of December 31, 2020 but has not passed his/her 18th birthday as of January 1 of the current year. Juniors are ages 9-13 and seniors are 14-18
- 2. Residence—Entry in the 4-H Section is open only to 4-H members residing in Russell County.
- 3. Exhibitors must conform to the:
- a) General rules listed here plus general rules of the State Fair catalog and b) Specific rules governing the department in which the entries are made.
- 4. 4-Hers can enter in only one unit under each lot #. (Exception: 4-Her can enter in Division A and Division B of Arts and Crafts lot #.) Exhibitors can enter only one item in each class.
- 5. Entries are to be made in the name of 4-H participant and the work of the 4-H member. Neither the Russell County Jaycees nor the Extension Office will be responsible for any loss or damage to the exhibitor or the spectators; however, the utmost care will be used to prevent loss or injury. 6. All entries must meet minimum standards to receive a ribbon. Exhibits unfit for show or of such low standard as to make questionable their right to compete will be declared ineligible and no award will be paid on them. All entries must be identified with labels securely attached.
- 7. The Danish System of judging will be used with the top entry in each class designated. Floral Hall premium money will be determined by the Russell County Jaycees. (Does not apply to livestock.) Class champions receive same premium as a blue ribbon winner in that class (no extra premium paid).
- 8. Exhibit entries which do not meet all of the requirements will be judged and receive a blue, red, or white ribbon but will not be considered for unit or class champions or any other special awards. Any exceptions to this are listed with the rules for the lot to which they pertain.
- 9. All gardening exhibits must be the work of the 4-H member.
- 10. Entries eligible for entry in the Kentucky State Fair will have a special designation.
- 11. Cloverbud entries are non-competitive and will not receive premium money.

4-H Horticulture & Plant Science

All plants should have been grown by the 4-H member. Exhibits should not have pesticide residue. Plants are entered at your own risk of damage. Containers should not use garden soil; plants should be grown in well-drained, disease-free potting soil.

HORT 565 Terrarium made by the 4-H member (Must be in a closed container.)

HORT 567 Vegetable container gardens (grown in container – not dug out of the garden)

HORT 569 House plant grown by the 4-H member

HORT 570 Hanging basket grown by the 4-H member

HORT 571 Herb Container Garden grown by 4-H member

4-H Crops

Grain sample cannot have excess chaff, rodent pellets, mold, musty, foreign materials, or anything that makes it unsuitable for display. Grain must be in one (1) gallon zipper-style bags.

May enter only one exhibit per class. Label sample with variety and yield. CROP 605 Yellow-ear corn, from the previous year's crop, 8 ears shucked, and labeled with variety and yield.

CROP 607 Yellow-shelled corn, from the previous year's crop, 0.5 gallon in a container, and labeled to show variety and yield.

CROP 608 White-ear corn, from the previous year's crop, 8 ears shucked, and labeled with variety and yield.

CROP 610 White-shelled corn, from the previous year's crop, 0.5 gallon in a container, and labeled to show variety and yield.

CROP 611 White Popcorn-ear, from the previous year's crop, 8 ears shucked, and labeled with variety and yield.

CROP 612 Red Popcorn-ear, from the previous year's crop, 8 ears shucked, and labeled with variety and yield.

CROP 613 Yellow Popcorn-ear, from the previous year's crop, 8 ears shucked, and labeled with variety and yield.

CROP 615 Soybeans from the previous year's project crop. Place in 1 gallon zippered plastic bag and label to show variety and yield.

4-H Electric

Exhibits must be made according to the 4-H project book. May enter only one exhibit per class. All exhibits requiring bulbs must have the correct size. No cord that has been bought in a store and later repaired may be entered. The use of molded plug-ins is discouraged.

ELEC 645 Battery-powered series and parallel circuits (Circuits must include both series and parallel, a simple switch and can be no more than 9 volts.)
ELEC 646 Homemade Galvanometer (Must be able to detect the presence of an

ELEC 646 Homemade Galvanometer (Must be able to detect the presence of electrical current)
ELEC 651 Display of wire sizes and types with description and example of

usage (display must contain a minimum of 12 different examples)
ELEC 654 Table, desk, vanity, or floor lamp – original design. (No pop can lamp kits.)

4-H Wood Science

May enter only one exhibit per class. Wood science project must be made by the 4-H youth. Please use appropriate fasteners and sanding.

WOOD 674 Wood Science, Level 1 made from a kit

Simple items which have pre-cut and pre-drilled parts and youth demonstrate knowledge of assembly, selection and use of fasteners (nails, screws, and/or glue), sanding techniques, and appropriate finishes. (Examples: small birdhouse, non-hopper bird feeder) Item must demonstrate skill with fasteners, sanding, and appropriate finish. (No puzzles.)

WOOD 675 Wood Science, Level 1 not from a kit

Simple constructed wood item showing knowledge of hand tools, wood selection, cutting, drilling, use of fasteners, sanding techniques, and appropriate finishes. (Examples: napkin holder, letter holder, simple picture frame, wire wiggly, towel holder, serving tray, jewelry box, small flag holder, 4-H book ends, airplane, hurricane lamp, trivet, pine wood cars) Item must demonstrate skill with fasteners, sanding, and appropriate finish.

WOOD 676 Wood Science, Level 2 from a kit

More elaborate items which require proper cutting, drilling and youth demonstrate knowledge of selection and skill in use of fasteners (nails, screws, and/or glue), sanding techniques, and appropriate finishes. (Examples: pine wood car, large bird house, jewelry box) Item must demonstrate skill with fasteners, sanding, and appropriate finish. (No puzzles.)

WOOD 677 Wood Science, Level 2 not from a kit

More elaborate items that demonstrate mastered skills with hand tools, basic knowledge of power tools, fastening options, appropriate surface preparations, and finish applications. (Examples: foot stool, puzzle, revolving tie rack, 4-H key holder, cutting board, book rack, serving dish, shelf, hopper-type birdfeeder) WOOD 678 Wood Science, Level 3 not from a kit

Items showing a more advanced knowledge of power tools, expertise in cutting, fitting, surface preparation, attention to fastening details, and finish application (Examples: multi-purpose box, corner shelf, book shelf or laminated wood projects, garden bench, planting box, nail and tool box, shop tool rack & shelf, etc.) Original designs are welcome. This exhibit is made up of two parts: 1) the item and 2) a folder containing photographic documentation of the steps taken in order to complete this exhibit.

4-H Entomology

ENTO 687A Insect Collection, 1st year project

Collections must contain 25-50 specimens in at least four different orders. Identification beyond order is not necessary. All specimens must have date and locality label.

ENTO 687B Insect Photography Collection, 1st year

- ? Images must be submitted on a USB memory device (i.e. thumb drive) with no other data except for the images and folders. The USB device must be identified externally with a tag and label, showing "4-Her's last name-County". (Other details must be added if the entry is selected for Kentucky State Fair Exhibit.) The single root folder will be labeled with the same information. Images will be contained inside this folder.
- ? Each image will be in .jpg format, 1920x1080 pixels. Vertical or horizontal black bars may be present to allow for cropped images.
- ? Each image will have a filename that matches the following: "lastname-county-#.jpg." where "#" indicates the number of the image inside the folder. (Ex: Doe-Russell-1.jpg.)
- ? Each image will include a 400x300 pixel (or larger if necessary) white notation box with important information about the photo. This notation field may be

placed anywhere inside the image, including outside the black bars (if present). Fonts may vary based on the 4-Her's software, but we recommend Ariel, 18pt, black, non-bold, or larger. The notation field will include the following information, with one space between each line:

[4-Her's Name, County, Lot Number, Class Number]

[Date of original photo/Location of original photo/ Location may be in the form of street/city/zip code address or GPS coordinates]

[Brand and type of camera or camera phone]

[settings including type of lens, relevant camera settings, and "flash" or "no flash"]

[Insect order – Common name]

Digital insect collections will be penalized if they (1) consist of images that were created by someone other than the 4-Her and (2) are not submitted and labeled according to guidelines. No credit will be given for photographs submitted beyond the number required.

4-H Honey

Honey will show better in oval, flat sided to square clear glass containers. 4-Her's must use standard honey jars. Wide-mouth mason jars or wide-mouth honey jars may be used. The jars and lids must be clean. Fill jars to the "fill line". The "fill line" is the continuous ring that circles the jar and not necessarily the threads that help hold the lid. NOTE: Two jars must be submitted for the following classes.

ENTO 692 Two one pound glass Queenline or Classic jars of white extracted honey

ENTO 693 Two one pound glass Queenline or Classic jars of light amber extracted honey

ENTO 694 Two one pound glass Queenline or Classic jars of amber extracted honey

ENTO 695 Two one pound glass Queenline or Classic jars of dark amber extracted honey

ENTO 696 Two wide mouth pints or Classic jars of chunk honey, any color

4-H Forestry

Exhibitors must have the correct number of specimens requested per class. FORS 703 Leaf Collection

Collection of 10 leaves representing 10 forest trees found in Kentucky. Mounting instructions in the unit 1 forestry project book activity 1 must be followed. Contact Extension Office to obtain instructions.

FORS 704 Leaf Print Collection

Collect and print 10 leaves representing 10 forest trees found in Kentucky. Instructions in the unit 1 forestry project book activity 2 must be followed. Contact Extension Office to obtain instructions.

4-H Arts

May enter only one item per class. All items must have been made since the last Russell Co. Fair.

All items that are easily separated or destroyed may be placed in a clear plastic bag. Junior classes are for ages 9-13; senior classes include ages 14-18. See general rules for determination of 4-H age.

Painting and drawing exhibits should be framed and have an attached wire hanger (State Fair rules). No wire hooks taped to the back. All hangers must support the weight of the item. Pictures should be ready for hanging. Pictures should be mounted on firm mat board with attached hanger. No foam core board or poster board allowed.

Senior exhibits need an artist statement. The artist_i's statement should be written in paragraph form and contain the following information:

Youth; s name

Fair class

Title of the Work

Medium (What materials were used?)

Explanation of where you got your inspiration or ideas to create this artwork

What kind of message were you trying to communicate to the viewer (mood, feeling, emotion, etc.)

How does this piece of art represent you as an artist?

All subject matter should be family friendly, or it will be disqualified.

Drawings and paintings must be mounted on mat board and framed with Plexiglas over the artwork. (No glass.) Painting

ART 727a Jr. Acrylic – use acrylic paints to create a painting

ART 727b Sr. Acrylic – same as junior. Must include artist statement

ART 728a Jr. Water Color – use watercolors and a variety of techniques to complete a painting on water color paper.

ART 728b Sr. Water Color – same as junior Must include artist statement.

ART 729a Jr. Abstract – use acrylic paints experiment with abstract designs to complete a painting

ART 729b Sr. Abstract – same as junior Must include artist statement.

ART 730a Jr. Sand Painting – on 8"x10"x 1/4" sanded plywood or particle board, create a painting using colored sand mixed with glue.

ART 730b Sr. Sand Painting – same as junior Must include artist statement.

ART 731a Jr. Self-Portrait – using a medium of your choice, complete a self-portrait using any drawing or painting technique.

ART 731b Sr. Self-Portrait – same as junior Must include artist statement.

ART 732a Jr. Human Action – use acrylic or watercolor paints to capture human action through the use of vivid colors, lines, and texture to create a painting

ART 732b Sr. Human Action – same as junior Must include artist statement.

ART 733a Jr. Oil Painting – use oils on canvas or canvas board to create a finished painting

ART 733b Sr. Oil Painting – same as junior Must include artist statement.

ART 734a Jr. Oil Pastel – use oil pastels on canvas or canvas board to create a finished work of art.

ART 734b Sr. Oil Pastel – same as junior Must include artist statement.

Printing

ART 735a Jr. Intaglio Collagraph Print – on 8.5"x11" unlined paper, create a collagraph block at least 6" wide and

create any color print using intaglio printing method.

ART 735b Sr. Intaglio Collagraph Print – same as junior Must include artist statement.

ART 736a Jr. Blueprint Paper Print – on blueprint paper create a sun print that is a minimum of 5.5" x 8.5" using cyanotype or light/sun sensitive paper

ART 736b Sr. Blueprint Paper Print – same as junior Must include artist statement.

ART 737a Jr. Etched Plexiglas – create an original print using an etched Plexiglas plate. The print should be at least 5 ½" x 8 ½". Plexiglas etching uses the intaglio method of printing.

ART 737b Sr. Etched Plexiglas – same as junior Must include artist statement.

ART 738a Jr. Wax Resist – create intricate designs for printing using a wax resist method.

ART 738b Sr. Wax Resist – same as junior Must include artist statement.

ART 739a Jr. Tire Stamp Print – cut pieces of inner tube and glue it onto a wood block to create a stamp design. Make a print on paper using the tire stamp and an ink stamp pad.

ART 739b Sr. Tire Stamp Print – same as junior Must include artist statement.

Graphic Design

ART 744a Jr. Computer Drawing – Explore the use of computer tools and techniques to doodle, draw, and replicate images. Print a design showing the use of various tools.

ART 744b Sr. Computer Drawing – same as junior Must include artist statement.

Drawing

ART 745a Jr. Contour Drawing – draw objects using the contour drawing method. Do 2-3 drawings of the same object from different angles.

ART 745b Sr. Contour Drawing – same as junior Must include artist statement.

ART 746a Jr. Two-Point Perspective Drawing – on sketch paper, draw a 2-point perspective that has a perspective point at each end of a horizontal segment.

ART 746b Sr. Two-Point Perspective Drawing – same as junior Must include artist statement.

ART 747a Jr. Circular Shape Drawing – drawing of a subject that fits into a circular shape

ART 747b Sr. Circular Shape Drawing – same as junior Must include artist statement.

ART 748a Jr. Color or Black Pencil Drawing – draw with color or black pencils

ART 748b Sr. Color or Black Pencil Drawing – same as junior Must include artist statement.

ART 749a Jr. Pen and Ink Drawing – sketch animals or other objects/subjects using pen and ink techniques

ART 749b Sr. Pen and Ink Drawing – same as junior Must include artist statement.

ART750a Jr. Calligraphy – On 8.5"x11" unlined paper, rewrite a quote, poem, or pledge using calligraphy. Include the author of the quote, poem, etc.

ART 750b Sr. Calligraphy – same as junior Must include artist statement. ART 751a Jr. Cartooning – using line drawings to show sequential motion, create an original cartoon strip showing motion. Minimum of three cartoon blocks. Final lines on the cartoon should be in ink instead of pencil. Use unlined paper. ART 751b Sr. Cartooning – same as junior. Must include artist statement. Fiber Arts

ART 753a Jr. Cotton Linter Bowl – Experiment with cotton linter using molds and shaping the linter to form a bowl. Enhance the cotton with colored pencils, threads, floss, dried flowers to make a unique creation.

ART 753b Sr. Cotton Linter Bowl – same as junior Must include artist statement.

ART 754a Jr. Batik Fabric – using natural fiber fabric, create a unique fiber artwork using dyes and the wax resist method.

ART 754b Sr. Batik Fabric – same as junior Must include artist statement. ART 755a Jr. Lap Loom Woven Place Mat – using a lap loom and several colors of yarn, create a woven placemat.

ART 755b Sr. Lap Loom Woven Place Mat – same as junior Must include artist statement.

Scuplting

ART 757a Jr. Clay – create an item from clay either self-hardening or firing required

ART 757b Sr. Clay – same as junior Must include artist statement.

ART 758a Jr. Clay Bust – sculpt a head with facial features out of clay

ART 758b Sr. Clay Bust – same as junior Must include artist statement.

ART 759a Jr. Clay Mask – create a mask out of clay emphasizing unique form and texture to portray feelings.

ART 759b Sr. Clay Mask – same as junior Must include artist statement.

ART 760a Jr. Cardboard Sculpture – create a piece of textured relief sculpture using corrugated cardboard stacked and glued together. Sculpt with an Exacto ® knife

ART 760b Sr. Cardboard Sculpture – same as junior Must include artist statement.

ART 761a Jr. Flower Wire Sculpture – using wire and nylon cloth, create a free-standing flower sculpture

ART 761b Sr. Flower Wire Sculpture – same as junior Must include artist statement.

ART 762a Jr. Plaster of Paris Carving – using a plaster of Paris block, carve a form that has a concave and convex surface and allows space to flow around and through it.

ART 762b Sr. Plaster of Paris Carving – same as junior Must include artist statement.

Art Trends

ART 763a Jr. Arts Trends: Mixed Media Canvas – create an art piece that uses more than one medium. Examples include decoupage and paint; pencil and watercolors; fabric, paint, and paper. Canvas size is open to the artist. ART 763b Sr. Art Trends: Mixed Media – same as junior Must include artist statement.

Heritage Arts

ART764a Jr. Heritage Craft – Heritage crafts are passed down through the years or from one generation to another. Some examples may include handmade wooden baskets, handmade brooms, wood carving, handmade heritage musical instruments, etc. To successfully enter this category, the youth must create the Heritage Craft piece since last fair, and attach a description of the piece as follows: (1) Type/Title of Piece, (2) Origin, (3) Materials used, (4) Setting where

the piece was created, and (5) Youth's name, age, county, and class/fair category. ART764b Sr. Heritage Craft – Same as junior. Must include artist statement. ART 764c Jr. Basket Making – basket made from natural materials. (Non-natural materials may be woven into the design.)

ART 764d Sr. Basket Making – same as junior Must include artist statement. ART 764e Jr. Jewelry – one piece of jewelry created by the youth. Item must be jewelry quality and created with glass, clay, or wooden beads (painted or carved). No pony beads or kits permitted.

ART 764f Sr. Jewelry – one set (at least 2 items) of jewelry created by the youth. Jewelry quality only. No kits or pony beads allowed. Glass, clay, or wooden beads (painted or carved) permitted only. Examples: earrings and necklace or bracelet and necklace, etc. Must include artist statement.

ART 764g Jr. Leather Craft – item made from leather. May or may not be tooled. Kits allowed.

ART 764h Sr. Leather Craft – same as junior Must include artist statement.

4-H Photography

May enter only one exhibit per class. All pictures must be made since the last Russell Co. Fair.

All classes with one photograph should be mounted on 10x16" WHITE mat board (no poster board or foam core board). Single photographs are limited to a maximum size of 8x12".

All classes with multiple photographs should be mounted on 16x20" WHITE mat board (no poster board or foam core board). Single photograph categories may also be framed, but if photograph is selected for Kentucky State Fair entry, it must be mounted on mat board.

Each picture should be mounted securely. Photos must be mounted on white mat board. (Mat board can be purchased at craft stores such as Hobby Lobby, Michaels, etc. A limited amount of mat board may be available at the Extension Office for purchase.) Rubber cement or dry mounting tissue is recommended. Do NOT use photo mounting corners. Pictures may be cropped (trimmed). (Suggestion: For best display, single photography categories present best at an 8"x10" size.)

Leave a 2" x 5" section in the lower right corner of the mat board for an identification label.

Labels are REQUIRED for all categories except Horticulture photography. The label should be typed on white unlined paper and placed below the appropriate photograph. The label must have the following info: (1) class, (2) subject, (3) location of photo, (4) skill/equipment used (camera specifics such as point and shoot, cellphone camera, or DSLR; if DSLR is used, list specific lens, tripod use, trigger release use, lighting use, etc.), (4) skill applied from 4-H Photography Curriculum with specific curricula page (contact Russell Co. Extension Office for this information)

Absolutely no writing on the front of the mat board unless it is the labels or identification tag. Any other required materials are to be mounted on the back of the mat board.

Natural Resources

Photo 764a Forest – one photograph showing a forest (large area dominated by trees)

Photo 764b Water – one photograph showing still or moving natural water system

Photo 764c Wildlife – one photograph showing unrestrained and live wildlife in natural habitat. (Pictures of domestic animals are not permitted.)

Photo 764d Natural Scenic – one photograph showing a natural scene (Manmade objects should not be the main subject of the photo.)

764e Native Plants – one photograph of Kentucky native flora in natural habitat (not a garden). This is a plant that occurs naturally in the place where it evolved (i.e. wildflowers in woods)

Photo 764f Insect – one photograph of insect(s) unrestrained and live in natural habitat

Agriculture

Photo 765a Livestock – one photograph that uses livestock as the main subject Photo 765b Crops – one photograph that uses crops as a main focus

Photo 765c Life Cycle – 1-5 photos clearly showing life-cycle as part of the story of crops or livestock

Photo 765d Agriculture Scenic – landscape photograph with agriculture as the main focus

Photo 765e Farm Equipment/Implement – one photograph with agriculture equipment/implement as the main subject

Photo 765f Modern or Historic Practices – 1-5 photos showing a singular, comparison, or advancement in agriculture production.

Leadership

Photo 766a Formal/Candid Portrait – one photograph that shows a person as the main subject (A formal portrait is not a snapshot but a carefully arranged pose under effective lighting conditions; a candid photograph is one captured without creating a posed appearance.)

Photo 766b Urban Scene – one landscape photograph showing an urban setting as the main subject

Photo 766c Event – one photograph with a community event as the focus Photo 766d Service – one photograph that displays service learning (community service) as the main subject

Photo 766e 4-H Event – one photograph of a 4-H event that you attended Photo 766f National/International – one photograph with the focus being a national or international experience

Family and Consumer Sciences

Photo 767a Family – one photograph (formal or candid) of a family (See note of 766a.)

Photo 767b Food Preparation – one photograph showing meal or single food item preparation

Photo 767c Culture – one photograph showing a unique perspective of local or global culture

Photo 767d Fashion Portrait – one portrait photograph of a person modeling fashion as the main subject

Photo 767e Patterns/Design – one photograph showing natural or manmade pattern/design

Science Engineering and Technology

Photo 768a Mechanics – one photograph showing the applied concept of force and energy

Photo 768b Architecture – one photograph showing the product of planning, design, and constructing buildings or any other structures.

Photo 768c Energy – one photograph showing the creation or expulsion of energy

Photo 768d Movement – one photograph of object showing manmade movement

Photo 768e Construction – 1-5 photographs showing the steps of construction for any built structure

Photo 768f Machinery/Equipment – one photograph showing machinery or equipment used in construction

Health

Photo 769a Physical Activity – one photograph showing physical activity as the main subject

Photo 769b Competitive Sports – one photograph showing a sport as the main subject

Photo 769c Healthy Lifestyles – one photograph that expresses healthy lifestyles as the main subject

Photo 769d Healthy Foods – one photo with healthy food as the main focus Photo 769e Careers in Health – one photograph that focuses on careers in healthcare as the main subject

Photo 769f Dealing with Stress – one photograph that illustrates a hobby or interest that helps an individual reduce stress

Communications and Expressive Arts

Photo 770a Music – one photograph showing music (written or performed)
Photo 770b Instrument/Art Utensils – one still life photograph of musical instruments or art equipment as the main subject

Photo 770c Cultural Arts Event – one photograph showing a cultural arts event (i.e. art show, musical performance, theater, etc.)

Photo 770e Created Art in Your Community – one photograph showing local art in your community

Photo 770f Word(s) – one photograph of a single word spelled out using built or natural environment items OR words within the community with personal significance or meaning

Horticulture Photography

PHOTO 771 Single black and white photo of a flower

PHOTO 772 Single color photo of a flower

PHOTO 773 Sequence of four (4) color photographs that show a chronological story of a flower blooming

PHOTO 774 Six (6) photographs of flowers (color or black and white)

4-H Sewing

May enter only one exhibit per class. Items must be clean. The "Clothing Option" classes must be handmade by and constructed for the 4-H member to wear. Doll clothing does not meet the requirement for Clothing Option classes. Items must be hand-made; no ready-to-wear/factory items will be accepted for judging. If a complete outfit is required, it requires item(s) that cover the top and bottom of the body. To be considered a top, a jacket or robe, it must include a front closure. Open front tops that require an under shirt do not count as a complete outfit unless the under shirt is also constructed by the member. Items that are for the home must be entered in the Home Environment unit.

Documentation is only required for the upcycling projects and smart clothing projects. Documentation may be hand-written or printed by computer onto 8.5"x11" paper and placed in a plastic sheet protector. Documentation should be attached to the project with a safety pin or binder clip.

Junior Categories for ages 9-13 include SEW 790 - 799

SEW - 790a Unit 1 Clothing Option

Item must be shorts, pants, or skirt with casing waistline (elastic or drawstring). Items must be made from woven fabric and include the following: straight machine stitching, appropriate visible seam finish, and machine-stitched hem. This class is for ages 9-13.

SEW – 790b Unit 1 Non-clothing option

Item must be an apron, drawstring backpack, shoulder bag or tote bag with fabric handles, or a laundry bag with drawstring (no zippers). Items must be made from woven fabric and include straight machine stitching and a casing or machine stitch hem. This class is for ages 9-13.

Junior Categories for ages 9-13 include SEW 790 - 799

SEW - 790a Unit 1 Clothing Option

Item must be shorts, pants, or skirt with casing waistline (elastic or drawstring). Items must be made from woven fabric and include the following: straight machine stitching, appropriate visible seam finish, and machine-stitched hem. This class is for ages 9-13.

SEW - 790b Unit 1 Non-clothing option

Item must be an apron, drawstring backpack, shoulder bag or tote bag with fabric handles, or a laundry bag with drawstring (no zippers). Items must be made from woven fabric and include straight machine stitching and a casing or machine stitch hem. This class is for ages 9-13.

SEW - 791 Unit 2 Clothing Option

Item must be a skirt, shorts, or pants. Exhibit must be made from woven fabric and include the following: enclosed seams, appropriate seam finish, interfacing, zipper, and a facing or waistband. This class is for ages 9-13.

SEW - 792 Unit 2 Non-clothing Option

Item must be a zippered tote bag/purse, garment bag, or duffle/gym bag. Exhibit must be made from woven fabric and include the following: enclosed seams, appropriate seam finish, interfacing, and 14" or longer zipper. (Pre-quilted woven fabric and recycled woven fabric are acceptable fabric choices but use is not required.) This class is for youth ages 9-13.

SEW - 793 Unit 3 Clothing Option

Item must be a shirt, simple jacket, one piece dress with no waistline, cape with a hood or collar, bathrobe, or vest with lining or facing. Garment must be made from woven fabric and include the following: buttons and button holes. A simple lining, trim, collar, and sleeves may be included but are not required. This class is for ages 9-13.

SEW - 794 Unit 3 Non-clothing option

Item must be a backpack with lining and must have applied trim and a button/buttonhole closure. This class is for ages 9-13.

SEW - 795 Unit 4

Item(s) must be a 1 or 2 piece complete outfit made from knit fabric such as a dress, top and bottom, pajamas, or night shirt. ALL garments must be made from knit fabric with a limited amount of one-way stretch; rib knit may be included for neckband and arm/leg band trim only. This class is for ages 9-13.

SEW - 796 Unit 5

One-piece complete outfit made from woven fabric such as a dress, coveralls, or jumpsuit. The item must include at least a zipper and/or buttons and buttonholes. A waistline, simple lining, trim, collar, and sleeves may be included but are not required. This class is for ages 9-13.

SEW - 799a Upcycle It

Item sewn from recycled/repurposed garments and documentation folder. Sew a garment or fashion accessory from previously worn garments. Recycled fabric is to be the major component

11

of the item. Recycled garments may be cast-offs from the member's family or friends or purchased at a yard sale or similar low-cost source. DOCUMENTA-TION IS REQUIRED. In documentation include the following: your name, your county, the name of the unit, class entered, number of years you have been sewing; a "before" photo of all recycled items used; source of the recycled garment; how the design was created; and any design drawings that were used in the creation. Place documentation in a folder or plastic sheet protector.

"Deconstructed" t-shirts which do not include sewing skills do not fit in this class. Items for the home do NOT fit in this class. Items which do not include sewing as a major means of reconstruction are not eligible for this class. This

class is for ages 9-13 with sewing skills.

SEW 799b Smart Clothing – one soft circuit item created using conductive thread and hand-sewing and/or machine sewing skills, LEDs, and battery pack. Items that can be entered include the following: LED bracelet, an illuminating fashion applique, an illuminating fashion accessory, or an illuminating garment constructed by the 4-H member. Documentation showing the circuitry of the item must be included. Reference website:

http://styleengineers.org/module/smart-clothing/ This class is for age 9-13. Senior Categories for ages 14-18 include SEW 800 – 810

NOTE: Complete outfits REQUIRES item(s) that cover the top and bottom of the body. To be considered a top, a jacket or robe, it must include a front closure. Open front tops that require an under shirt do not count as a complete outfit unless the under shirt is also constructed by the member.

SEW 800 Let's Be Casual Clothing Option

Item(s) must be a 1 or 2 piece complete casual outfit made from knit or woven fabric such as dress, top and bottom, simple pajama, or robe. This class is for ages 14-18.

SEW 801 Let's Be Casual Non-clothing Option

Items must be 2 coordinating fabric accessories from the following list: apron, oven or BBQ mitt, wallet, garment bag, purse, backpack, or duffle bag. This class is for ages 14-18.

SEW 802 Dress It Up

Item(s) must be 1 or 2 piece complete "dressy" outfit, such as a dress, suit, pantsuit, sport coat and slacks. Fabric choice may be woven, knit, or a combination of the two. This class is for ages 14-18.

SEW 803 Match It Up – Clothing Option

3-4 piece coordinated outfit, One item must be made from each group: (1) shorts, pants, or skirt; (2) top, blouse, or shirt; (3) vest, jacket, or sweater. At least one piece is required to have regulation set in sleeves. Fabric choice may be woven, knit, or a combination of the two. An accessory item (i.e. a sewn purse) may be included as the fourth piece. This class is for ages 14-18.

SEW 804 Match It Up – Non-clothing Option

3 or 4 piece coordinating sport/luggage/travel or fashion accessories set. Ideas include, but are not limited to the following: wallet, purse, device carrier, backpack, duffel bag, gym bag, or bag for bicycle or vehicle. Among the items chosen, the set must include the use of applied trim, pockets, and at least one 14-inch or longer zipper. This class is for ages 14-18.

SEW 805 Creative Expression – Clothing Option

Construct a complete outfit for one of the following activities: (1) Halloween, theater, or historic costume; (2) Uniform for medical profession, cheerleader, dancer, etc.; (3) horse riding apparel. This class is for ages 14-18.

SEW 806 Creative Expression – non-clothing option

Select one of the following and construct a: (1) fabric doll or animal with a wardrobe of two outfits or (2) machine appliquéd specialty flag or decorative banner (minimum size of 24" by 24") This class is for ages 14-18.

SEW 807 Leisure Time -- 2 or 3 piece complete outfit. Choose from the following:

(1) Athletic wear such as leotard, cycling wear, warm-up suit, bathing suit and cover-up, tennis wear; (2) pajamas and robe (must use specialty fabric such as terry cloth, flannel, nylon tricot); or (3) raincoat and hat or rain suit. This class is for ages 14-18.

SEW 808 Formal Affair

1 or 2 piece complete outfit (such as a prom dress, bridesmaid dress, or tuxedo). Fabric choice may be woven, knit, or a combination of the two. This class is for ages 14-18.

.SEW 809 Upcycle It (Seniors ages 14-18)

Item sewn from recycled/repurposed garments and documentation folder. Sew a garment or fashion accessory from previously worn garments. Recycled fabric is to be the major component of the item. Recycled garments may be cast-offs from the member's family/friends or purchased at a yard sale or similar low cost source. Additional documentation is required. Additional documentation includes the following: your name, your county name, the name of the unit, class entered, number of years you have been sewing; a "before" photo of all recycled items used; source of the recycled garment; how the design was created; and any design drawings that were used in the creation. Place documents in a folder or plastic sheet protector. "Deconstructed" t-shirts which do not include sewing skills do not fit in this class. Items for the home do not fit in this class. Items that do not include sewing as a major means of reconstruction are not eligible for this class. (This class is for ages 14-18 with sewing skills.) SEW 810 Smart Clothing: one soft circuit item created using conductive thread and hand-sewing and/or machine sewing skills, LEDs, and battery pack. Items that can be entered include the following: LED bracelet, an illuminating fashion applique, an illuminating fashion accessory, or an illuminating garment constructed by the 4-H member. Documentation must show a diagram of the circuitry in the item. Reference website: http://styleengineers.org/module/smart-clothing/ This class is for ages 14-18.

4-H Crochet

May enter only one exhibit per class. Item must be hand-crocheted using traditional crochet skills with crochet hooks. Items must be clean. Attach a copy of the pattern with 4-H member's name and county. Item must have been completed since the last Russell Co. Fair.

CRO 813 Small crochet item(s) made with medium (4) weight yarn – must include rows of single, half double, and/or double crochet stitches. Examples include: scarf (24" minimum), purse, belt, hat, pillow, two wash cloths (made from cotton yarn), or pair of slippers

CRO 814 Large crochet item(s) made of medium (4) weight yarn – must include rows of single, half double, and/or double crochet stitches. Examples include: afghan, shawl, vest

CRO 815 Crochet items made entirely with novelty yarn – Do not use standard medium (4) weight yarn. Must include rows of single (24" minimum), half double, and/or double crochet stitches. Examples include: scarf, purse, belt, hat, pillow, pair of slippers, afghan, shawl, or vest.

Novelty yarn is any yarn other than medium (4) weight yarn.

CRO 816 Crochet item made using the Granny Square technique – May use any weight yarn. May use single or multiple colors of yarn. (Examples include: purse, shawl, afghan, or hat.)

CRO 817 Item(s) made using intermediate skills/pattern crochet stitches. Such as: hat, belt, scarf (24" minimum), pair of mittens, pillow, sweater, vest, shawl, baby blanket, doily (made from bedspread (0) weight thread), or set of five (5) different ornaments (made from bedspread (0) weight thread using intermediate skills/stitches). Item(s) must include one or more pattern stitches – shell, arch, diamond, bobble, snapdragon, popcorn, cross, puff, cluster, or seed/granite. Item(s) can include one or more colors in alternating rows (stripes).

CRO 818 Crochet item using intermediate skills for shaping and fitting multiple pieces together – Item must include increase and decrease. (Examples include: toys or pair of slippers)

CRO 819 Item or pair of items using advanced crochet skills. Item must include one or more of the following advanced skills: beadwork, filet crochet creating plaids, geometric designs or checks; making novelty crochet articles

CRO 820 Item or pair of items using advanced crochet skills to create your own design – Original designs must include a copy of directions, notes and diagrams

used to create the item(s). Suggested items include: multi-colored hat, purse, collar (made with bedspread-weight cotton), sweater, jacket, afghan, or coat.

4-H Hand Embroidery

May enter only one exhibit per class. May enter only one class based on skill level. Items must be clean to be accepted for judging. Items must have been completed since the last Russell Co. Fair. All embroidery projects must be a completed/finished item (examples: framed piece, pillow, wall hanging, pot holder, eye glass holder, etc.) or can be created on a purchased item (i.e. Pillowcase, clothing, tote bag, purse, bib, dishtowel, etc.) Items may be made from purchased kits that meet the individual project guidelines. Please attach copy of pattern with item.

The sizes mentioned in the classes (such as 5" x 7") relate to the amount/surface area of stitching, not the size of the fabric, frame, or finished item.

One type of embroidery stitch

EMBR 821 Redwork: Embroidered item made with a single color of red floss. Must use the stem stitch and have an embroidered area equivalent to 3" x 3" or larger.

EMBR 822 Stamped Cross Stitch: Cross stitched design stamped on plain woven fabric and have an embroidered area equivalent to 3" x 3" or 2"x16" border or larger

Multiple Types of Embroidery Stitches

EMBR 823 Candlewicking: Candlewicking design stamped on plain woven fabric. Must include stem/outline, satin, and colonial knot stitches and have an embroidered area equivalent to 3" x 3" or larger.

EMBR 824 Stamped Embroidery: Embroidery design printed/drawn on plain, woven fabric or felt. Must include three or more of the following different stitches (stem/outline, lazy daisy, running, straight, French knot, satin, blanket, chain, or backstitch). May use more than one color of floss. Must have an embroidered area equivalent to 3"x3" or larger.

EMBR 825 Free Embroidery: Embroidered design used to embellish a base fabric without the design being drawn on the fabric. Must include three or more of the following stitches (stem/outline, lazy daisy, running, straight, French knot, satin, blanket, chain, or back stitch). May use more than one color of floss. Must have an embroidered area equivalent of 3"x3" or larger. Embroidery may embellish design lines on the item.

Charted Embroidery Using Large Cross or Snowflake Stitches

EMBR 826 Cross Stitch on Gingham: Cross stitch on $^{1}\!\!/_{4}$ inch gingham and have an embroidered area equivalent to 5" x 7" or larger

EMBR 827 Counted Cross Stitch on 11 Count Aida Cloth: must have an embroidered area equivalent to 5"x7" or larger.

EMBR 828 Chicken Scratch (on gingham): Chicken scratch (also known as Snowflake embroidery) on ¼" or smaller checked gingham fabric. Must have an embroidered area equivalent to 5"x7" or larger.

Crewel Embroidery

EMBR 829 Crewel Embroidery: Crewel embroidery design on linen or cotton twill fabric using crewel or Persian yarn. Must have an embroidered area equivalent to 5"x7" or larger.

Charted Embroidery Using Specialty Cloth

EMBR 830 Counted Cross Stitch on 14 count Aida Cloth: must have an embroidered area equivalent to 5"x7" or larger.

EMBR 831 Counted Cross Stitch using Waste Canvas: must have an embroidered area equivalent to 5"x7" or larger.

EMBR 832 Huck Embroidery: Huck embroidery on huck towel/toweling creating a minimum 2" wide border design.

EMBR 833 Swedish Weaving: Swedish weaving on monk's cloth creating a minimum of 6" wide border design.

Embroidery using Advanced Skills

EMBR 834 Ribbon Embroidery using silk ribbon for 5 or more embroidery stitches: design may also include use of embroidery floss in addition to silk ribbon.

EMBR 835 Counted Cross Stitch on 18 or 22 count even weave of Aida cloth: Must have an embroidered area equivalent to 5x7 inches or larger.

EMBR 836 English Smocking: smocked area must be equivalent to 4"x 6" or larger. Design must include at least 5 different smocking/embroidery stitches. 4-H Knitting

May enter only one exhibit per class. May enter only one class based on skill level. Items must be clean to be accepted for judging. Items must be hand knit using knitting needles. Attach a copy of the pattern with the completed item. (Machine knitting, arm knitting, finger knitting, and loom knitting are not acceptable in the knitting classes.) Items must have been completed since the last Russell Co. Fair.

KNIT 837 Small/simple knitted item(s)

Hat, small pillow, purse, scarf (24" minimum), belt, or two dish cloths (no larger than 10"x10"): use medium (4)/worsted weight yarn. Solid color yarn only. (NO variegated yarn or color change yarn.) Washcloths should be made from worsted weight cotton yarn. Items are limited to those that include garter stitch, stockinette stitch, and/or ribbing stitch. Items made on a knitting machine or loom do not fit in this class.

KNIT 838 Knitted item created using self-striping or variegated Yarn(s): use medium/worsted/4 weight variegated or self-striping yarn to create a purse, scarf, hat, leg warmers, fingerless mittens.

KNIT 839 Larger/simple knitted item(s) – Create a pair of mittens, pair of slippers, shawl, cowl, or lap/baby blanket. May use yarn other than worsted/medium/4 weight yarn. Multiple colors and at least one pattern stitch may be used in addition to garter stitch, stockinette stitch, and/or ribbing stitch.

KNIT 840 Knitted project focused on Shape – Garment or Fashion Accessory: Exhibit one item or a pair of items using pick up stitches and/or knitting in the round. Item must include increase and/or decrease. May use yarn other than medium (4) worsted weight yarn. Item may include simple color changes (stripes or duplicate stitches). Ideas for exhibit are gloves, mittens, fingerless gloves, hat, socks, leggings, skirt, sweater, or vest.

KNIT 841 Knitted project focused on shape - Stuffed Toy

Exhibit one item using pick up stitches and/or knitting in the round. Items must include increase and decrease. May use yarns other than medium (4) worsted weight yarn. May include simple color changes (stripes or duplicate stitches).

4-H Quilting

QUILT 845 Easy quilt for beginners. Make a table topper or wall hanging. Use strips of varying widths to make a 4 block finished quilt not to exceed 36"x36". Hanging tabs are optional. Quilting lines can be up to 8" apart.

QUILT 846 Wall Hanging – Start with a rectangle piece of "picture fabric." Build quilt by adding borders around the rectangle. Add hanging loops to the top of the piece. Quilt is turned and stitched to form edges of quilt. No added binding is needed. Quilting can be stitch-in-the-ditch or echo quilting up to 6" apart. Finished size should not exceed 30"x36".

QUILT 847 Quilted Table Runner – Machine tack, hand tie, or machine quilt in each 6" block (12"x36") – Exhibit a 1 x 3 four patch runner "quilt." Each four patch must include at least two 6" square patchwork units made with square and/or rectangle pieces (do not include triangle pieces). Piecing technique: stitch by hand or sewing machine. Quilting technique: machine tack or hand tie. QUILT 848 Quilt as You Go Table Topper or Wall Hanging – This quilt can be square or rectangle shaped. Start with a center piece that is a sandwich of face

fabric, batting and backing. Add rows to the edges so that the face fabric, batting and backing are attached to the previous piece. At outer edges, add binding which can be stitched by machine or by hand. There is no additional quilting needed as each row was attached to the previous row. Finished size should not exceed 36"x36".

QUILT 855 Large Quilt – Any quilt larger than 49"x49", any technique. This quilt can be quilted on a long arm machine by the 4-H member or another person.

4-H Foods

Can only enter one item per class. Food should be placed on a white disposable plate and placed inside of a re-closable zipper-style bag. Entries must be made using 4-H recipes which are available at the Russell Co. Extension Office.

Please let all food items cool completely before placing them in zippered bag.

FOOD 842 Three cheese muffins

FOOD 843 Three rolled biscuits

FOOD 845 Three cornmeal muffins

FOOD 848 Three brownies

FOOD 850 Half of one 8" or 9" layer rich chocolate cake

FOOD 852 1/4 of a basic chiffon cake (Do not use variations.)

FOOD 853 One whole double crust apple pie

FOOD 855 Three soft pretzels

FOOD 856 One loaf of oatmeal bread

FOOD 857 One loaf honey whole wheat bread made in a bread machine

FOOD 858 Three (3) pieces classic chocolate fudge

4-H Home Environment

May enter only one exhibit per class. All entries should have been made since the last Russell Co. Fair. All entries must have a functional use in the home. HE 887 Color collage -- A collage of color created by the 4-H member to depict colors liked by the member. On mat board or foam core board, arrange various colored papers, fabrics, wrapping paper, carpet samples, autumn leaves, or other materials of various colors in an artistic arrangement.

HE 888 Texture collage – A texture collage is a collection of textured items or rubbings of textured items artistically arranged and adhered to mat board or foam core board. To make a rubbing, place paper over the surface and rub the paper with a crayon, soft-lead pencil or charcoal pencil until the texture shows through; adhere the paper neatly to mat or foam core board.

HE 889 Transparent finish applied to small wood object. Apply a clear finish such as tung oil or penetrating seal or polyurethane which does not contain stain to a small wood object such as a bowl, tray, cutting board, board game or small box. Items finished with paint do not fit in this category. (Do not put stain on item; it must have a natural finish.)

HE 890 Simple cloth item for the home. (Sewing machine may be used but is not required.) Examples include: decorative pillow, table cloth, laundry bag, place mats, footstool with a seat made of woven fabric, fabric applied to an item such as a box, plate, or lampshade. (Unacceptable items for this category include purses, tote bags, backpacks, duffle bags.)

HE 891 Waste basket; decorated by 4-H member

HE 892 Crate Bookshelf – Begin with 2 unfinished wood crates, 2" wood toy wheels, and 4 wide wood pegs, paints. Paint the crate, wheels, and pegs with one color and allow to dry. Use painter's tape to create geometric designs on the inside and outside of the crate and decorate with paint. Glue wood pegs to corners of crate and allow to dry. Glue toy wheels to center of wide wood pegs and allow to dry. Glue crates together and allow to dry for 24 hours. Try to keep an even paint finish and no paint drips and no glue smudges.

HE 893 Bulletin board (Must be ready to hang with appropriate hardware attached.)

HE 894 Decorative item for the home and photo – Decorative item created by the 4-H member; include a photo showing how the item fits into the home's décor. (Such as latch hook rug, wreaths, etc.) This category does NOT include purses, tote bags, backpacks, duffle bags, or other personal use items. HE 895 Simple wood item refinished by 4-H Youth. Should have straight lines with no elaborate carvings or turnings. EX: refinish a footstool, children's furniture, small box, tray, picture frame, bookshelves, or plant stand. Documentation to include a "before" photo with explanation of how the item was refinished must be securely attached.

HE 896 Cloth item for the home created using a sewing machine – examples for this class include hemmed tablecloth or table runner, wall hanging, pillow case, fabric shower curtain, laundry bag, valance, or curtains. (Unacceptable items include purses, tote bags, backpacks, and duffle bags.)

HE 897 Design an invitation card and thank you letter/note for a sleepover, birthday party, or other occasion of your choice. Cards/letters may be created with computer software or handwritten. Invitation card must be the 4-H member's original artwork, computer-generated art, purchased or found decorative items. The message written in the invitation card is more important than the decorations. Card should be designed on cardstock paper. Write your name and county on the back of the invitation card and place the card in a plastic sheet protector. (Please use fictitious name and address and contact information on the invitation and thank you card.) The envelopes do not need to be included in this exhibit.

HE898 Latch Hook Rug – hand latch hooked rug with documentation showing how the item is used in the home and how the design and colors fit with other furnishings and color used in the home.

HE 901 Old or discarded item made useful in a new way as a home accessory. The exhibit must include the item AND documentation of a "before" photo, an explanation of how the item was made useful again in a new way, the materials used, and cost and time involved in the project. Examples: old silverware flattened and made into wind chimes, scrap wood pieces made into wall art, old lace doily attached to a pillow or framed, old tool box cleaned up and made into a TV stand.

HE 910 Color Wheel Collage - Make an art color wheel with a collection of objects (i.e. paper, fabric, wrapping paper, wallpaper, carpet, or other materials) that are artistically arranged and adhered to mat board or foam core board. HE 911 Home Design Style Board – Some home styles include American Traditional, Shabby Chick, Industrial, Southwestern, Farmhouse, Mediterranean, etc. Identify one style to create a style board that represents that style. The style board can include fabrics, magazines, online photos, furniture, lighting, and room photos, as well as other items that represent the style. The design board must be between 8.5"x11" to 11"x17" and attached to mat board or foam core board. The name of the design style should be visible on the display. HE 912 Bubble Diagram for Home - Bubble diagrams are sketches that help identify and prioritize areas in and around the home that should be included in the plan and how traffic and light flows from one space to into another. These designs are used at the preliminary phase of the design process. This exhibit includes two parts: (A) a mounted color bubble diagram for a home and surrounding space. Each bubble should be labeled according to the spaces intended use. Include arrows or lines to signify the flow of traffic between spaces: (B) a folder of the following documentation – (1) What are the central bubbles in your diagram and why? (2) What style of home best aligns with your bubble diagram? And (3) A legend with color coding, explanation of arrows or lines and other items that show up on your bubble diagram.

HE 915 Bedroom Floor Plan – This exhibit is made up of two parts: (1) a mounted room plan and (2) folder of the documentation described next. Use (scale: 1 square = 1 foot). Include door(s), window(s), and furniture. Minimum size is 8.5"x11" and maximum size is 11"x 17" and mounted on mat board or foam core board. Documentation should include (1) the dimensions, (2) the square feet in the room, and (3) tell about how you worked with the items in the room such as walls, windows, doors, and furniture.

HE 916 House Floor Plan -- This exhibit is made up of two parts: (1) a mounted house plan and (2) folder of the documentation described next. Include bedroom(s), bath(s), living space, kitchen, door(s), and window(s). Minimum size is 8.5"x11" and maximum size is 11"x 17" and mounted on mat board or foam core board. Documentation should answer the following questions: (1) Did you look at other floor plans for inspiration? (2) What type of roof does your house have? (3) Did you consider how a family member who is disabled (i.e. in a wheelchair) might get around in the home?

HE 918 Presentation Board – Color Scheme for One Room -- This exhibit is made up of two parts: (1) a mounted room plan and (2) folder of the documentation described next. Create a presentation board that illustrates a color scheme for any room in the home. On mat board or foam board, mount color pictures or actual swatches of fabric, wall covering, paint, and flooring. (Color pictures may be downloaded and printed or cut from magazines to represent these items. The mounting board should be approximately 16"x20". In the folder, describe the person who lives in the room and the decisions required in selecting the color theme.

4-H Leadership and Workforce

COMM 925 Jr. Resume' – one page resume' created in Microsoft Word using the guidelines in the 4-H Workforce Preparation Curriculum (https://4-h.ca.uky.edu/workforce-prep)

COMM 926 Sr. Resume' – one page resume' created in Microsoft Word using the guidelines in the 4-H Workforce Preparation Curriculum (https://4-h.ca.uky.edu/workforce-prep)

4-H Trends

Clover Photography

Photos have a maximum size of 8"x12". Photo may be mounted on 10"x16" white mat board with rubber cement or framed. 4-leaf clover may be real or created. Photo may be color or black and white. (No 3-leaf clovers will be accepted.)

TREND 1010 Junior Clover Photograph (ages 9-13)

TREND 1022 Senior Clover Photograph (ages 14-18)

Upcycling Project

Upcycling is taking something that you are throwing away and making it into something that maintains or improves the quality of the materials. There are coin purses made from sweaters, earrings cut out of vinyl records, and old travel cases made into clocks. The designs will be judged on quality, use, and creativity

TREND 1050 Junior Upcycling Project TREND 1051 Senior Upcycling Project

4-H Cake Decorating

Entry consists of a decorated Styrofoam cake. Styrofoam MUST be the base for the decorating. Real cakes will not be accepted. Judging is based on decoration only – not taste. Exhibit is not limited to a color or design. Refrigeration will NOT be provided. Exhibit must be limited in size to no taller than 24" and no more than ½ sheet board. 4-H identification card must be attached to the bottom right hand corner of the sheet board (for state fair).

TREND 1060 Jr. 4-H Cake Decorating – cake must include the 4-H clover either in design or decoration

TREND 1061 Sr. 4-H Cake Decorating – cake must include the 4-H clover either in design or decoration

TREND 1062 Jr. General Cake Decorating

TREND 1063 Sr. General Cake Decorating

Non-Traditional Needlework

The objective for these classes is for youth to learn the basic stitches of knitting using non-traditional items like looms or your arms.

TREND 1074 Jr. Loom Knitting

TREND 1075 Sr. Loom Knitting

TREND 1076 Jr. Arm Knitting

TREND 1077 Sr. Arm Knitting

4-H Cloverbud Categories

Cloverbud categories are open to any youth ages 5-8 that resides in Russell County or attends Russell County Elementary Schools in grades K-3 or Russell County Homeschool students in grades K-3. All entries must be the work of the youth. Participation ribbons will be given; 4-H Cloverbud categories are non-competitive and no premium money will be given. 4-H Cloverbud categories are not eligible for entry in the Kentucky State Fair.

CBUD 1 Cloverbud Folk Art - painted gourd, painted stool, or painted box

CBUD 2 Cloverbud Color Drawing -- art made through the use of drawing lines using pen, pencil, pastel, charcoal, markers, or chalk. (Must be in free-standing frame)

CBUD 3 Cloverbud Black and White Drawing -- Art made through the use of drawing lines using pen, pencil, charcoal, markers, or chalk. No additional colors added. (Must be in free-standing frame)

CBUD 4 Cloverbud Painting – watercolor, acrylic, or oil painting. (Must be in free-standing frame.)

CBUD 5 Cloverbud photograph of an animal – must be in a free-standing frame

CBUD 6 Cloverbud still life photograph - must be in a free-standing frame

CBUD 7 Cloverbud photograph of landscape or seascape – must be in a free-standing frame

CBUD 8 Cloverbud scrapbooking -- One scrapbook page including 2-4 pictures and embellishments (i.e. stickers, lettering, designs). Page must include captions or journaling. Page must be placed in a plastic page protector.

CBUD 9 Cloverbud homemade chocolate chip cookies – 3 (place cookies on a disposable plate and enclose in a zipper-style bag; include recipe with the food item)

CBUD 10 Cloverbud sewing – item made using hand or machine stitching

CBUD 11 Cloverbud needlework item – item made from one of the following techniques (hand crochet, hand knitting, or hand embroidery)

CBUD 12 Cloverbud container gardening – house plant or garden plant grown by child in a maximum size 6" container; must use disease-free potting soil (No garden soil.)

CBUD 13 Cloverbud Diorama

CBUD 14 Cloverbud Lego creation

Floral Hall Exhibits General Rules

- 1. All exhibits must be entered on Tuesday, June 8, 2021 from 8:00 AM 12:00 Noon (CST).
- 2. All entries will stay on display from Tuesday, June 8, 2021 until Sunday, June 13, 2021. (Absolutely NO ENTRIES will be permitted to leave during this time).
- 3. All entries must be picked up on Sunday, June 13th from 1-3 P.M. (CST).
- 4. Exhibitors must bring summary sheets to claim exhibits. Volunteers and Jaycees are not responsible for lost, broken, or damaged items, regardless of the value
- 5. Premium money will be distributed Sunday, June 13th from 1-3 P.M. (CST).
- 6. All premium money not claimed by 3 P.M. (CST) June 13th will be returned to the Jaycees. No premiums will be mailed.
- 7. Ribbons, not claimed by 3 P.M. (CST) Sunday, June 13th may be picked up at the Russell County Extension Office, Russell Springs, KY (866-4477).
- 8. Fair workers, volunteers, nor Extension Agents are responsible for items left in Floral Hall after 3 P.M. (CST) Sunday, June 13th.
- 9. Chairman or appointed person has the right to remove items that are perishable
- 10. All items must be made or grown by exhibitor.
- 11. Only exhibits in classes listed in Fair Catalog will be judged.
- 12. Only one exhibit per class per household.
- 13. Judges will select a Grand Champion from the blue ribbon winners in each department. The winning exhibit will receive a grand champion ribbon. No additional premium money will be paid on this award.
- 14. Judges' decisions are final.
- 15. No item can be entered from previous Russell County Fairs.
- 16. All classes pay \$7.00 for 1st place, \$5.00 for 2nd place, and \$3.00 for 3rd place unless otherwise specified. 4-H classes pay \$10.00, \$7.00 and \$5.00.

AGRICULTURE DEPARTMENT

Rules:

- 1. All crops must be grown by the Exhibitor.
- 2. Limit of one exhibit per category per household.

Fruits Department

Categories:

- 1. Apples, Red, 3
- 2. Apples, Yellow, 3
- 3. Apples, Green, 3
- 4. Blackberries, 1 Pint
- 5. Blueberries, 1 Pint
- 6. Pears, Any Variety, 3 bunches
- 7. Plums, 3
- 8. Raspberries, 1 Pint
- 9. Strawberries, 1 Pint
- 10. Grapes, 3 bunches

Field Crops Department

Categories:

15. Hay, Alfalfa, ¼ bale (Clean, no mold, no seed pods)

16. Hay, Clover, 1/4 bale (No weed, seed heads or mold)

17. Hay, Grass, 1/4 bale (No seed heads)

18. Popcorn, Red or Yellow, 1 Pint Jar

19. Wheat, 1 Clear Pint Jar

Vegetable Crops Department

Categories:

25. Beans, Green, Bush, 1 Dozen

26. Beans, Green, Stick, 1 Dozen

27. Beets, 3

28. Broccoli

29. Brussels Sprouts

30. Cabbage, Market Type, 1 Head

31. Cauliflower

32. Carrots, 3

33. Corn, White Sweet, 3 Ears

34. Corn, Yellow Sweet, 3 Ears

35. Cucumbers, Pickling, 3

36. Cucumbers, Slicing, 3

37. Eggplant, Any Variety, 1

38. Garlic, 3 Heads

39. Greens, Any Species

40. Green Peas, 1 Pint

41. Kohlrabi

42. Lettuce, Head

43. Lettuce, Bibb

44. Okra, Any Variety, 6 Pods

45. Onions, Green, 3

46. Onions, Red, 3

47. Onions, Yellow, 3

48. Onions, White, 3

49. Peppers, Cayenne, String of 15

50. Peppers, Bell, 3

51. Peppers, Banana, 5

52. Potatoes, New, Red 3

53. Potatoes, New, White, 3

54. Radishes, Plate of 5

55. Rhubarb, 3 Stalks

56. Squash, Yellow, Summer, 3

57. Tomatoes, Cherry, Red, 1 Pint

58. Tomatoes, Cherry, Yellow, 1 Pint

59. Tomatoes, Best Green, Plate of 3

60. Tomatoes, Red, Plate of 3

61. Asparagus, 5 Spears

62. Zucchini, Market Type

63. Cabbage, Largest by Weight

64. Potatoes, Largest by Weight, 3

65. Zucchini, Largest by Weight

HOME ECONOMICS DEPARTMENT

Arts and Crafts Department

Rule: All work must be done by exhibitor within the past year

Categories:

90. Animals Craft, Handmade

91. Basket, Hand woven

92. Ceramic, Glazed Item

93. Ceramic, Stained Item

94. Christmas, Ceramic Item

95. Christmas, Counted Cross Stitch

96. Christmas, Other

97. Christmas, Tree Ornament

98. Christmas, Wreath

99. Doll, Ceramic

100. Doll, Clothes

101. Doll, Handmade

102. Doll, Porcelain

103. Fabric Covered Item

104. Fabric Painted Item

105. Hat, Decorated

106. Native Materials Item

107. Painted Decorative Item

108. Painted Saw Blade

109. Woodcraft Item, Refinished

110. Painted Gourd

111. Stenciled Item

112. Toys, Handmade

113. Woodcraft Item, Hand Carved

114. Woodcraft Item, Handmade

115. Wreath, Decorated, No Christmas

116. Scrapbook, Cover

117. Scrapbook, Birthday Party*

118. Scrapbook, Wedding*

119. Scrapbook, Baby*

120. Scrapbook, Holiday*

121. Scrapbook, Other*

122. Basket (miniature)

123. Basket (pine needles)

124. Basket (Wooden Base)

125. Sculpture, Wooden

126. Sculpture, Stone

127. Recycled Item

128. Handmade Jewelry

*All scrapbook entries should be one page (front and back)

Baked Foods Department

Rules

- 1. All baked goods must be on strong, white paper plates 8" or larger and covered with clear plastic bags, except pies.
- 2. One-half (½) cake only for cake entries except decorated cakes.
- 3. Pies must be in a sturdy aluminum pie plate. No glass, pottery, or ceramic container will be accepted. Pies must have a home-made crust.
- 4. No mixes except Classes 149, 151 and 155.
- 5. No commercial products accepted.

Categories:

BREADS

- 130. Banana Bread, 1 Loaf
- 131. Biscuits, 3
- 132. Biscuits, Cheese 3
- 133. Cornmeal Muffins, 3
- 134. Corn Sticks, 3
- 135. Pumpkin Bread, 1 Loaf
- 136. Yeast Rolls, 3
- 137. Yeast Bread, 1 loaf
- 138. Zucchini Bread, 1 loaf
- 139. Cinnamon Rolls
- 140. Any Non-Yeast Bread not mentioned above

CAKES

- 144. Angel Food Cake, 1/2 Not Iced
- 146. Carrot Cake, 1/2, Iced
- 147. Chocolate Cake, 1/2, Iced
- 148. Cupcakes, 4
- 149. Novelty Decorated Cake
- 150. Pound Cake, 1/2, Not Iced
- 151. Prettiest Decorated Cake
- 152. White Cake, 1/2 iced
- 153. Italian Cream Cake, 1/2
- 154. Any Cake not mentioned above, ½
- 155. Any altered cake mix, ½

PIES

- 156. Fruit
- 157. Any Berry
- 158. Pecan
- 159. Pumpkin
- 160. Chess
- 161. Any Meringue Topping
- 162. Other, Any Pie not mentioned above

CANDY

- 163. Candy Assortment, 3 kinds (6 Total)
- 164. Brown Sugar Fudge, 3 pieces
- 165. Chocolate Candy, 3 pieces
- 166. Divinity, 3 pieces
- 167. Peanut Butter Candy, 3 pieces
- 168. Vanilla Candy, 3 pieces
- 169. Any Candy not mentioned above, 3 pieces

COOKIES

- 170. Cookie Assortment, 3 kinds (6 Total)
- 171. Blonde Brownies, 3 pieces
- 172. Chocolate Brownies, 3 pieces
- 173. Chocolate Chip Cookies, 3
- 174. Peanut Butter Cookies, 3
- 175. Sugar Cookies, 3
- 176. Oatmeal Cookies, 3
- 177. Any Cookies not mentioned above, 3

MUFFINS

- 178. Poppy Seed
- 179. Strawberry
- 180. Blueberry
- 181. Any Muffin not mentioned above

Clothing And Textiles Department

RULES:

- 1. All items must have been made within the past two years.
- 2. Clothing must be clean and pressed.
- 3. Ready-made clothes are not acceptable except in class 205.

CATEGORIES

- 201. Accessories, Decorative
- 202. Apron
- 203. Blouse/Shirt
- 204. Clothing, Decorative
- 205. Painted Clothing
- 206. Dress, Ladies
- 207. Formal/Evening Wear
- 208. Outfit, Boys, 2 piece
- 209. Boys, 1 piece
- 210. Outfit, Girls, 2 piece
- 211. Girls, 1 piece
- 212. Outfit, Ladies, 2 piece
- 213. Skirt, Ladies
- 214. Jacket
- 215. Clothing, Other

Flower Display Department

RULES:

- 1. Only one entry per household.
- 2. Flowers must be home-grown, but not necessarily by the exhibitor.
- 3. Greenhouse grown plants and flowers are not acceptable.
- 4. Each exhibitor must arrange his/her own flower arrangement.
- 5. Arrangements must be in a vase, bowl or basket.
- 6. Arrangements must contain some flowers to be acceptable.
- 7. Foliage is allowed in all arrangement classes no artificial or dried material will be accepted, except classes 227 and 231.
- 8. Horticulture specimens must be displayed in bottles and must be grown by the exhibitor.
- 9. Miniature flower arrangements must be less than 5" tall and in a container.
- 10. Each potted flower should be tagged with name of plant.

CATEGORIES

FLOWER ARRANGEMENTS

- 225. Dahlias
- 226. Dining Room Arrangement
- 227. Dried Flowers
- 228. Home Arrangement
- 229. Gladiolas
- 230. Marigolds
- 231. Miniature, Dried
- 232. Miniature, Fresh
- 233. Mixed flowers
- 234. Petunias
- 235. Rose Arrangement
- 236. Wildflowers
- 237. Zinnia Arrangement

POTTED PLANTS

- 245. African Violet
- 246. Begonia
- 247. Cactus
- 248. Fern, Asparagus
- 249. Fern, Boston
- 250. Fern, Other
- 251. Geranium
- 252. Hanging Basket
- 253. Most Attractive
- 254. Most Unusual
- 255. Sultana (Impatiens)
- 256. Potted Plant, Other

SPECIMEN FLOWERS

- 265. Gladiolas
- 266. Hybrid Tea (1 bloom & 1 bud)
- 267. Petunia, Large bloom
- 268. Petunia, Small bloom
- 269. Roses (1 bloom & 1 bud)
- 270. Specimen Flowers, Other
- 271. Calla Lilly
- 272. Lily
- 273. Daylily

Food Preservation Department

RULES:

- 1. Only one entry per household.
- 2. Only standard canning jars will be accepted.
- 3. Half pint, pint or quart jars may be used.
- 4. All jars must be clean and sealed.
- 5. Leave screw bands on all jars.
- 6. All canned foods should have name on bottom with masking tape.
- 7. Jellies, jams, pickles, preserves, and relishes may be opened at discretion of indees
- 8. No commercially canned products to be used in preserves, jellies, or jams.
- 9. Paraffin may NOT be used on jellies.

10. Item must not have been entered previously in the Russell County Fair. Foods may have been canned the previous year.

CATEGORIES

FRUITS & VEGETABLES

- 290. Applesauce
- 291. Lima Beans
- 292. String Beans
- 293. String & Shelly Beans
- 294. Beets
- 295. Blackberries
- 296. Corn, Cream style
- 297. Corn, Whole Kernel
- 298. Peaches
- 299. Pears
- 300. Soup Mix
- 301. Tomatoes, red
- 302. Tomato Juice
- 303. Salsa
- 304. Banana Peppers
- 305. Hot Peppers
- 306. Apples

HONEY

- 310. Honey, Light with comb
- 311. Honey, Amber with comb
- 312. Honey, without comb
- 313. Sorghum Syrup

JAMS

(Jams: thick, spreads with crushed or chopped fruit)

Jars may be opened during judging. Jars do not have to be sealed. Use a clean glass jar—½ pint or pints acceptable.

- 320. Jam, Blackberry
- 321. Jam, Raspberry
- 322. Jam, Other than previously mentioned
- 323. Jams, Jellies, Preserves (variety of 3)

JELLIES

(Jellies: Clear, firm sparkling – no fruit)

Jars may be opened during judging. Jars do not have to be sealed. Use a clean glass jar—½ pint or pints acceptable.

- 330. Jelly, Apple
- 331. Jelly, Blackberry
- 332. Jelly, Grape
- 333. Jelly, Plum
- 334. Jelly, Raspberry
- 335. Jelly, Other

FRUIT PRESERVES

(Preserves: Small, whole fruit or uniform size pieces in clear, slightly jelled syrup.

Jars may be opened during judging. Jars do not have to be sealed. Use a clean glass jar—½ pint or pints acceptable.

- 340. Preserves, Blackberry
- 341. Preserves, Peach
- 342. Preserves, Pear
- 343. Preserves, Strawberry
- 344. Preserves, Watermelon
- 345. Preserves, Other

PICKLES

- 350. Pickles, Beet
- 351. Pickles, Bread & Butter
- 352. Pickles, Dill
- 353. Pickles, Sour Cucumber
- 354. Pickles, Sweet Cucumber

RELISH

- 360. Relish, Corn
- 361. Relish, Green Tomato
- 362. Relish, Red Tomato
- 363. Relish, Tomato Ketchup
- 364. Relish, Ground Pepper
- 365. Relish, Sweet Cucumber
- 366. Relish, Pepper, Any variety
- 367. Relish, Other

Home Furnishings and Accessories Department

CATEGORIES

- 375. Chair/Stool, Reseated
- 376. Counted Cross Stitch, Unframed
- 377. Counted Cross Stitch, Framed
- 378. Cross Stitch Picture, Framed
- 379. Cross Stitch Item (No Framed Picture)
- 380. Furniture, Refinished
- 381. Needlepoint or Crewel Embroidered Item
- 382. Pillow Cases
- 383. Place Mats
- 384. Pot Holders
- 385. Rugs, Handmade
- 386. Sofa Pillow, Cross Stitch
- 387. Sofa Pillow, Embroidery
- 388. Sofa pillow, Other
- 389. Table Cloth, Handmade
- 390. Tea/Hand Towel, Decorative
- 391. Table Runner

Knit and Crochet Department

CATEGORIES

CROCHETED

- 400. Crocheted, Baby Afghan
- 401. Crocheted, Clothing

- 402. Crocheted, Doily
- 403. Crocheted, Granny Square
- 404. Crocheted, Ripple Afghan
- 405. Crocheted, Other Afghan
- 406. Crocheted, Other Accessory

KNITTED

- 410. Knitted, Baby Afghan
- 411. Knitted, Afghan
- 412. Knitted, Clothing
- 413. Knitted, Accessory Item

CROCHETED OR KNITTED

- 415. Socks
- 416. Infant Clothing
- 417. Any Crocheted or Knitted Item not mentioned above

PAINTING AND PHOTOGRAPHY DEPARTMENT RULES:

- 1. All work must be done in the last two years BY THE EXHIBITOR.
- 2. All paintings and photographs must be framed or mounted on foam board and FIXED SECURELY FOR HANGING.
- 3. Paint by number pieces not acceptable.
- 4. Minimum size of photographs including frame is 5 x 7".
- 5. Youth Division is for exhibitors ages up to 12 and 13-17.
- Professional painters and photographers may enter in professional categories ONLY. A professional is anyone who has ever received payment for his/her work.
- 7. Sepia will be judged as black and white.

CATEGORIES

PAINTING: ADULT DIVISION AGES 18 & UP

- 420. Acrylic Landscape
- 421. Acrylic, Still Life
- 422. Acrylic, Other
- 423. Drawing, Charcoal or Pencil
- 424. Drawing, Pastels or Colored Pencil
- 425. Drawing, Pen and Ink
- 426. Oil, Landscape
- 427. Oil, Still Life
- 428. Oil, Other
- 429. Portrait, Any Medium
- 430. Water Color, Landscape
- 431. Water Color, Still Life
- 432. Water Color, Other
- 433. Mixed Media, Any
- 434. Greeting Cards, Any Media
- 435. Zentangle
- 436. Other

PAINTING: PROFESSIONAL ONLY

- 437. Acrylic
- 438. Oil
- 439. Oil
- 440. Water Color

PAINTING: YOUTH DIVISION, AGES UP TO 12 YEARS

441. Acrylic

442. Drawing, Charcoal or Pencil

443. Oil

444. Water Color

445. Zentangle

446. Other

PAINTING: YOUTH DIVISION, AGES 13 - 17

447. Acrylic

448. Drawing, Charcoal or Pencil

449. Oil

450. Water Color

451. Zentangle

452. Other

PHOTOGRAPHY (Digital and Film)

ADULT DIVISION: AGES 18 & UP

453. Black & White, Pets or Wild Animals

454. Black & White, Landscape or Scene

455. Black & White, Buildings

456. Black & White, Flowers

457. Black & White, People (Babies & Children 17 years of age & under)

458. Black & White, People Adult

459. Black & White, Adult & Child

460. Black & White, Other

461. Color, Pets or Wild Animals

462. Color, Landscape or Scene

463. Color, Buildings

464. Color, Flowers

465. Color, People (Babies & Children 17 years of age & under)

466. Color, People, Adult

467. Color, Adult & Child

468. Color, Other

469. Collage

PHOTOGRAPHY: PROFESSIONALS ONLY

470. Black & White

471. Color

PHOTOGRAPHY: YOUTH DIVISION, UP TO 12 YEARS OF AGE

472. Black & White, Pets or Wild Animals

473. Black & White, Landscape or Scene

474. Black & White, Buildings

475. Black & White, Flowers

476. Black & White, People (Babies & Children 17 years of age & under)

477. Black & White, People Adult

478. Black & White, Adult & Child

479. Black & White, Other

480. Color, Pets or Wild Animals

481. Color, Landscape or Scene

482. Color, Buildings

483. Color, Flowers

484. Color, People (Babies & Children 17 years of age & under)

485. Color, People, Adult

486. Color, Adult & Child

487. Color, Other

488. Collage

PHOTOGRAPHY: YOUTH DIVISION, AGES 13 - 17

489. Black & White, Pets or Wild Animals

490. Black & White, Landscape or Scene

491. Black & White, Buildings

492. Black & White, Flowers

493. Black & White, People (Babies & Children 17 years of age & under)

494. Black & White, People Adult

495. Black & White, Adult & Child

496. Black & White, Other

497. Color, Pets or Wild Animals

498. Color, Landscape or Scene

499. Color, Buildings

500. Color, Flowers

501. Color, People (Babies & Children 17 years of age & under)

502. Color, People, Adult

503. Color, Adult & Child

504. Color, Other

505. Collage

QUILT DEPARTMENT

RULES:

1. All quilts must be new ones - made in last three years except for Antique

Quilt top class 514, and Antique Quilt class 518.

2. No quilts can be entered in previous Russell County Fairs.

CATEGORIES

TRADITIONAL QUILT, COTTON

506. Quilt, Appliqué

507. Quilt, Mixed Pieces & Appliqué

508. Quilt, Machine or Hand Pieced and Machine or Hand Quilted

509. Quilt, Hand Pieced and Hand Quilted

NOVELTY QUILT

510. Quilt, Baby, Novelty

511. Quilt, Machine Pieced and Machine Quilted

512. Quilted Wall Hanging

513. New Quilt Top

514. Antique Quilt Top (50 Years or Older)

515. Quilt, Cross Stitch

516. Quilt, Unquilted (Tacked or Cathedral)

517. Quilt, Embroidered or Candle Wicking

518. Quilt, Antique (50 Years or Older)

519. Quilt, Christmas Wall Hanging

520. Quilt, Christmas

521. Quilt, Other

ANTIQUES

522. Russell County Fair Artifacts

523. Russell County Artifacts, Other

≈ Tuesday, June 3 ≈



JAYCEES

O S P P O N S A T E



"Each, a local tradition"

DAIRY SHOW - SHOW TIME 10:00am CST - All Breeds Starting with Showmanship

Kiddie Showmanship under the age of 9; Jr. Showmanship 9-14 years of age; Sr. Showmanship 15-21 years of age

- 1. Jr. Calf PAY 25-20-15-10
- 2. Int. Calf PAY 25-20-15-10
- 3. Sr. Calf PAY 25-20-15-10
- 4. Summer Yrlg PAY 25-20-15-10
- 5. Jr. Yrlg PAY 25-20-15-10
- 6. Int. Yrlg PAY 25-20-15-10
- 7. Sr. Yrlg PAY 25-20-15-10
- 8. Jr. Champion PAY 30
- 9. Res. Jr. Champion PAY 15
- 40. 0 - Old 0 - DAY 05 00 45
- 10. 2 yr Old Cow PAY 25-20-15-10
- 11. 3 yr Old Cow PAY 25-20-15-10 12. 3 yr. Old Cow Production - PAY 25-20-15-10
- 13. 4 yr. Old Cow PAY 25-20-15-10

- 14. 4 yr. Old Cow Production PAY 25-20-15-10
- 15. Age Cow PAY 25-20-15-10
- 16. Age Cow Production PAY 25-20-15-10
- 17. Dry Cow PAY 25-20-15-1018.
- 18. Dry Cow Production PAY 25-20-15-1020.
- 19. Grand Champion PAY 50
- 20. Res. Grand Champion PAY 25
- 21. Best 3 Females PAY 25-20-15-10
- 22. Exhibitors Herd PAY 25-20-15-10

Local 4-H and FFA ONLY - 4-H/FFA Money is on Danish 4-H & FFA \$500 Danish System Contact: Dustin Adkins (270) 507-6811

DOUBLE W PULLING

1/4 Scale Tractor & Mini Rod Pull





Tuesday, June 8th 7:00 PM CST 1680 Lakeway Drive, Russell Springs, KY 42642

\$15.00 HOOK FEE (CASH ONLY) - 100% PAYBACK (SPLIT BETWEEN TOP 3)

Classes listed below or any other local classes can be added (if 3 or more tractors pull)

8 HP KIDS (12 AND UNDER)	700 LBS	8 HP FLATHEAD	750 LBS
30 CUBE LITTLE WHEEL	775 LBS	305 OHV	750 LBS
LITTLE WHEEL OPEN	750 LBS	TWIN CYLINDER LITTLE WHEEL	925 LBS
12 HP KIDS (12 AND UNDER)	950 LBS	12 HP STOCK 23" TIRES	1000 LBS
12 HP STOCK 26" TIRES	1000 LBS	STOCK TWIN	1150 LBS
OPEN TWIN	1100 LBS	12 HP OPEN	1050 LBS
SUPER STOCK	1050 LBS	16 HP STOCK ALTERED	1050 LBS
750 CC	1250 LBS	1150 CC	1300 LBS
OPEN CC	1250 LBS	LIGHT OUTLAW	1350 LBS
HEAVY OUTLAW	1400 LBS	OPEN LIGHT	1450 LBS

For information contact Alan Foley (270) 507-6137 John Waldrop (270) 889-4690

≈ Wednesday, June 9 ≈



CORPORATE SPONSOR RUSSELL COUNTY HOSPITAL

Dowell Road - Russell Springs 866-4141

"Care You Can Count On Close To Home"



Carnival Opens - 6:00 p.m.

PARADISE AMUSEMENTS

http://www.paradiseamusementsfl.com

Russell County Fair Dirt Drags June 9th, 7:00pm CST

Bike and ATV Entry Fee ~ \$10 each entry 100% Payback



<u>Classes & Rules</u>
1
2
3
4
5
6
7
8
9250 - 400cc 2-Stroke ATV Stock
10
11
12
13
14
15
16
17551cc & up 4-Stroke ATV no Nos
18
19400cc Mod 4-Stroke Bike and ATV
20

21	c Mod 4-Stroke ATV
22	street bike engines
23	pen no snow mobile
24	25-801cc UTV
25	000cc No turbo UTV
26 Open Outlaw	/ (age 18 & up only)
27	cc Trail Bike & ATV
28	Trail Bike and ATV
29	Open UTV

Must be on age appropriate ATV's. NO STUDS ALLOWED IN TIRES

STOCK RULES: No Struts, No Wheelie bars, No small front tires, No motor mods, No tie downs, No aftermarket pipes or tips, Must have full plastic, No pro wedge or paddle style rear tires.

TRAIL CLASS RULES: No wheelie bars, No drag pipes, No struts, No modified frames.

Must be correct motor frame, must have front and rear plastics, must have front and rear brakes.

~ Wednesday, June 9 ~



CORPORATE SPONSOR

Congratulations Russell County Jaycees

On behalf of Mayor Eddie Thomas
Russell Springs City Council & City Employees



fy 0

~ Thursday, June 10 ~





94 Lakeway Drive | Russell Springs | 270.858.6341 | www.cnbsomerset.com

Carnival Opens - 6:00 p.m.

PARADISE AMUSEMENTS

http://www.paradiseamusementsfl.com

Singer Songwriter / Country Music Artist Sara Simmons & Kevin Key



Kentucky State Fair Talent Classic - 5:00 P.M. CST

https://kystatefair.org/entertainment/talent/

~ Thursday, June 10 ~





DEMOLITION DERBY 7:00 p.m. CST Kids Power Wheels, Small Car Stock Small Car, Stock Big Car

Small Car Class \$50 entry fee Inspection 4:00PM - 6:00PM CST \$50 late fee after 6:00PM CST Stock Small Car \$50 entry fee Inspection 4:00PM - 6:00PM CST \$50 late fee after 6:00PM CST Stock Big Car \$50 entry fee Inspection 4:00PM - 6:00PM CST \$50 late fee after 6:00PM CST

1st\$1500 2nd\$800 3rd\$500

 1st
 \$1000

 2nd
 \$500

 3rd
 \$250

1st\$1500 2nd\$800 3rd\$500

Power Wheels Ages 8 and Under



For information regarding derby contact Brad Russell @ (270) 566-1479

Join us at the 2021 Russell County Fair!



FIRST NATIONAL BANK

Russell Springs

(270) 866-4343 • www.fnbrs.com



Main Office

Downtown Branch

South Branch

W. Steve Wariner Dr. Main &

Main & Wilson Streets

South Highway 127

~ Friday, June 11

CORPORATE SPONSOR

Thank You

We appreciate your business!

270-866-3482 ~ 270-866-3464 Hwy 80 and Main Street in Russell Springs

Carnival Opens - 6:00 p.m.



PARADISE AMUSEMENTS

http://www.paradiseamusementsfl.com

4-H/FFA BEEF SHOW

Russell County Jaycee Fair Beef Show 6:00PM CST

4-H - FFA Beef Show
Showman Classes: pee wee, Junior, Senior Division. Award and Ribbon

Female Show: Breeds: Angus, Charolais, Hereford, other breeds Danish System payout, \$500 Will be judged during open beef show

Open Beef Show
Breeds: Angus, Charolais, Hereford, Other Breeds
A breed must have 8 head to qualify for a division
Premium: 25-20-15-10, Breed Champion 50, Reserve 25
Russell County Farm Bureau Federation Supreme Female and Bull, 250

- 1: Junior Heifer Calf calved after January 1, 2021
- 2: Late senior calf calved between Nov. 1 Dec. 31 2020
- 3: Early senior calf calved between Sept 1 Oct. 31 2020
- 4: Late Summer Yearling calved between Sept 1 Oct. 31 2020
- 5: Early Summer Yearling calved between May 1 June 30 2020
- 6: Late Junior Yearling calved between March 1 April 30 2020
- 7: Junior Yearling calved between January 1 February 29 2019
- 8: Late Senior Yearling calved between Sept. 1, Dec. 31 2019
- 9: Cow and Calf
- 10: Champion Female
- 11: Reserve Champion Female
- 12: Russell County Farm Bureau Federation Supreme Champion Female
- 13: Junior Bull Calf calved after January 1, 2021
- 14: Late Senior Calf calved between Nov. 1 December 31, 2020
- 15: Early Senior Calf calved between Sept. 1 October 31, 2020
- 16: Late Summer Yearling calved between July 1 August 31, 2020
- 17: Early Summer Yearling -calved between May 1 June 30, 2020
- 18: Late Junior Yearling calved between March 1 April 30, 2020
- 19: Junior Yearling calved between January 1 February 29, 2020
- 20: Late Senior Yearling calved between Sept. 1 Dec. 31, 2019
- 21: Two Year Old Bull calved between January 1 August 31, 2019
- 22: Champion Bull
- 23: Reserve Champion Bull
- 24: Russell County Farm Bureau Supreme Champion Bull



ederation

President: Neil Dalton Vice President: Raymond Thompson Directors:

> Trent Roy, Dante Carpenter O.R. Wheat, Victor Rexroat David Holt, Dustin Gosser Bryan Smith

≈ Friday, June 11 ≈

CORPORATE SPONSOR



EDUCATION

HEALTHCARE

Industrial

COMMERCIAL

Congratulations **RUSSELL COUNTY JAYCESS** for another Great Year!!



www.branscumconstruction.com



HTTP://WWW.DONFRANKLINAUTO.COM

(270) 866-9099

Championship Draft Horse Pull

CHAMPIONSHIP DRAFT HORSE PULL - 6:00 P.M. CST

Weigh In Time 1:00 - 5:00 Entry Fee \$20.00 Split over-weight horse pull Both classes may be pulled together **PRIZES**

1st - \$400/Plague *2nd - \$300 *3rd - \$225 *4th - \$200 *5th - \$150 *6th - \$100 7th - \$75 *8th - \$50

Kentucky Law: Mules must have negative blood test for infectious anemia (Coggins Test). Test must be after July 1, 2020. All out of state horses must have a health certificate from an accredited veterinarian within 30 days of pull.

- **RULES**
- 1. Ropes 18 feet apart.
- 2. One best distance out of three tries. Teamsters may spot sled on third pull. No original direction, if team bumps sled past turn around you must go in the opposite direction, no re-spotting.
- 3. Horse classes pull load 27'6" for completed pull. In case of a tie placing reverts back to next best distance on that load.

- 4. Time limit of five minutes to cool and complete all three attempts from time team is hooked to sled.
- 5. After three attempts to hook to sled you will lose one pull.
- 6. Any team considered dangerous or out of control by officials will be dis-
- 7. Only four men per team including driver. Any more than four inside ropes will lose one pull for each offense.
- 8. Only four men per team including driver. Any more than four inside ropes will lose one pull for each offense.
- 9. There will be no whipping or punching allowed in or out of the ring area after the pulling contest starts or you will be penalized one pull for each
- 10. When weighing horses all animals will be weighed facing the same direction.
- 11. When sled stops, whistle will be blown.
- 12. Decisions of Judges will be final.

For more information, contact Eddie Copley at (270) 507-6226

2021 RUSSELL COUNTY JAYCEES FAIR TNT Truck & Tractor Pull 7:00 P.M. CST

Super Modified 2WD Trucks **Light Limited Super Stock Tractors Super Modified 4WD Trucks** 10.000 lb Hot Farm

For all details vist the website http://http://www.tnttruckandtractorpull.com/ Not responsible for accidents or theft



≈ Saturday, June 12 ≈

Join us at the 2021 Russell County Fair!



FIRST NATIONAL BANK

Russell Springs

(270) 866-4343 • www.fnbrs.com FDIC (270)



Main Office

Downtown Branch

South Branch

W. Steve Wariner Dr. Main & Wilson Streets

South Highway 127

2340 S Hwy 127 Russell Springs, KY



CORPORATE SPONSOR *StateFarm*™

Lindsey Wilson Agency

www.RussellCountyInsurance.com

270-866-FARM (3276)

Russell County Jaycees Offroad Challenge **Action Packed!**

June 12 @ 9:00 AM CST

1165 Lakeway Drive Russell Springs, KY

Tube Buggy Side by Sides **Dirt Bikes** 4 Wheelers **Kids Power Wheels** Stock Class Radio Control Course



HELMET AND SEATBELTS ARE REQUIRED

Harness Required in Buggy

Fire Suits and Hand Restraints are recommended, but not required. Contact: Robbie Morgan @ (270) 866-0418 / Chris Luttrell @ (606) 872-0846

≈ Saturday, June 12 ≈



Proud Supporter of the Russell County Jaycee Fair!!

Joe & June Branscum and Family 2408 S. Hwy 127 Russell Springs, KY 42642

Produce	A	Specialty	Foods
o want	\sim	opumny	July

KIDS DAY EVENTS - 10:00 A.M.	30. 50 yard dash
Classes Pay \$3 - \$2 - \$1	31. 50 yard dash
Except bicycle races \$6 - \$4 - \$2	32. 100 yard dash
	33. 100 yard dashBoys 10
1. Three legged race	34. 100 yard dash
2. Three legged raceBoys 7 & 8	35. 100 yard dash
3. Three legged race	36. 100 yard dash
4. Three legged race	37. 100 yard dashBoys 12
5. Three legged race	
6. Three legged race	BRING BICYCLES FOR ALL BICYCLE RACES
7. Three legged race	
8. Sack race	38. Bicycle races
9. Sack race	39. Bicycle races
10. Sack race	40. Bicycle races
11. Sack race	41. Bicycle races
12 Sack race	42. Bicycle races
13. Sack race	43. Bicycle races
14. Sack race	44. Bicycle races
15. Sack raceBoys 11-13	45. Bicycle races
	46. Egg Toss
BRING TRICYCLE FOR ALL TRICYCLE RACES	47. Egg Toss
40 T'	48. Egg Toss
16. Tricycle race	49. Egg Toss
17. Tricycle race	50. Egg Toss
18. Tricycle race	51. Egg Toss
19. Tricycle race	52. Egg Toss
20. Tricycle race	53. Egg Toss
21. Tricycle race Boys 5 22. 50 yard dash Girls under 5	55. Football throw
23. 50 yard dash	56. Football throw
24. 50 yard dash	57. Football throw
25. 50 yard dash	58. Football throw
26. 50 yard dash	59. Football throw
27. 50 yard dash	60. Football throw
28. 50 yard dash	61. Football throw
20.00 yara adolf	on roots and anow



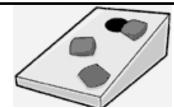
29. 50 yard dash

Horseshoe Pitch 10:00 a.m.



. .Boys 8

Pedal Tractor Pull 12:00 p.m.



Cornhole 1:00pm

≈ Saturday, June 12 ≈

Horse Racing Russell County Derby

HORSE RACING - 2:00 P.M.

Race 1 - \$10 Entry Fee - Run What You Brung
No Thoroughbreds / No Tattooed Horses / No Race Horse
Western Saddle / Bareback Only
1st Place - \$150, 2nd Place - \$100, 3rd Place - \$50
Race 2 - 1/4 Mile Derby - \$15 Entry Fee
Line Start - No Gates
1st Place - \$250, 2nd Place - \$100, 3rd Place - \$75

Race 3 - Buddy Barrel Race - \$10 Entry Fee
Entries Limited by Jaycees - First Come - First Serve
1st Place - \$250, 2nd Place - \$100, 3rd Place - \$75

Race 4 - Free - Kids Stick Horse Race Group 1: Ages 3-5 / Group 2: Ages 6-8 / Group 3: Ages 9-11 Try to bring your own stick horse (limited supply)

Race 5 - \$25 Entry Fee - ½ Mile Derby Start From Starting Gates

1st Place - \$500, 2nd Place - \$200, 3rd Place - \$100

Race 6 - \$15 Entry Fee - 220 Yard Quarter Horse Sprint Line Start

1st Place - \$250, 2nd Place - \$100, 3rd Place - \$50

Race 7 - \$50 Entry Fee - RUSSELL COUNTY DERBY

Start From Starting Gates

 1st
 \$1500 - Trophy - Blanket

 2nd
 \$500

 3rd
 \$250

 4th
 \$100

Carnival Opens - 3:00 p.m.

PARADISE AMUSEMENTS

http://www.paradiseamusementsfl.com

Championship Pony/Mule Pull 6:00 CST

CHAMPIONSHIP MULE PULL - 6:00pm (back track)

Weigh time 1:00 - 5:00 p.m.

Entry Fee \$20.00

950 to 1650 Pound Class Double Overweight 1651 to 2250 Pound Class Double Overweight : 1st - \$400/Plague * 2nd - \$300 * 3rd - \$225 * 4th - \$20

PRIZES: 1st - \$400/Plaque * 2nd - \$300 * 3rd - \$225 * 4th - \$200 5th - \$150 * 6th - \$100 * 7th - \$75 * 8th - \$50

Kentucky Law: Mules/ponies must have negative blood test for infectious anemia (Coggins Test). Test must be after July 1, 2020. All out of state mules/ponies must have a health certificate from an accredited veterinarian within 30 days of pull.

RULES

- 1. Ropes 15 feet apart.
- One best distance out of three tries. Teamsters may spot sled on third pull. No original direction. Light class will pull a distance of 12 feet. Heavy class will pull a distance of 15 feet.
- 3. In case of a tie placing reverts back to next best distance on that load.

- Time limit of five minutes to cool and complete all three attempts from time team is hooked to sled.
- 5. After three attempts to hook to sled you will lose one pull.
- Any team considered dangerous or out of control by officials will be disqualified.
- Only four men per team including driver. Any more than four inside ropes will lose one pull for each offense.
- There will be no whipping or punching allowed in or out of the ring area after the pulling contest starts or you will be penalized one pull for each offense.
- 9. If you are on or over the ropes you will be disqualified for that pull.
- When weighing mules/ponies all animals will be weighed facing the same direction.
- 11. When sled stops, whistle will be blown.
- 12. Decisions of Judges will be final.

For more information, contact Eddie Copley at 270-507-6226

BULLWHIP RODEO

June 12th - 7:00 PM CST

TRICK RIDING
BULL RIDING \$60.00
\$500.00 ADDED IN BULLS
TIE DOWN ROPING \$35.00
BREAK AWAY ROPING \$35.00
JR BULLS \$40.00
TEAM ROPING \$50.00
WILD STEER RIDE (3 PERSON TEAM)
CALF SCRAMBLE (RIBBON TIED TO CALF) AGES 9 -15. \$5.00
PEE WEE BARRELS AGES 8 AND UNDER \$25.00
JR BARRELS AGES 9 TO 15 \$25.00
OPEN BARRELS \$25.00
(BARREL RACERS CAN ONLY RUN ONE HORSE)
MUTTON BUSTIN (SHEEP RIDING) AGES 8 & UNDER FREE
There will be a kids dance worked in the schedule



FUN FOR EVERYONE!



The Russell County Jaycees & WJRS "Committed to Serving Russell County"

Daily Coverage of the Russell County Jaycee Fair on Laker Country, 104.9 fm. WJRS & www.lakercountry.com




Russell County Jaycees Fair

SCHEDULE



<u>SATURDAY, JUNE 5 - \$10.00 GATE</u>	WEDNESDAY, JUNE 9 - \$10.00 GATE
Baby Show	Paradise Amusements Open6:00pm
Tiny Miss11:00am	(rides included with gate admission)
Prince and Princess11:30am	Wrestling USWF (grove)
Miss Pre-Teen	ATV Side by Side Dirt Drag7:00pm
Miss Teen	
Miss Russell County4:30pm	THURSDAY, JUNE 10 - \$10.00 GATE
Mrs. Russell County5:15pm	Kentucky State Fair Talent Classic5:00pm
Paradise Amusements6:00pm	Paradise Amusements Open6:00pm
(rides not included with gate admission)	(rides <u>included</u> with gate admission)
Demolition Derby7:00pm	Sara Simmons (Nashville Singer/Song Writer) .7:00pm
(Kids Power Wheels, Big & Small Kids, Small Car and Big Car)	Demolition Derby7:00pm
	(Kids Power Wheels, Small Car, Stock Small Car & Stock Big Car)
SUNDAY, JUNE 6 - FREE GATE	FRIDAY, JUNE 11 - \$10.00 GATE
Car and Tractor Show	Paradise Amusements Open6:00pm
Gospel Singing2:00pm	(rides included with gate admission)
Horse Show	Beef Show6:00pm
Sparkling Stars Special Needs Beauty Pageant .3:00pm	Championship Draft Horse Pull6:00pm
MOND AV WINE E . 010 00 CATE	TNT Truck and Tractor Pull
MONDAY, JUNE 7 - \$10.00 GATE	1
Paradise Amusements Open	SATURDAY, JUNE 12 - \$10.00 GATE
(rides included with gate admission)	Fair Off Road Challenge9:00am
Karaoke (grove)	Kids Day Events
Fresh Off The Farm Truck and Tractor Pull 7:00pm	Horseshoe Pitching
(Antique and Farm Stock Tractor/Truck Pulls)	Pedal Tractor Pull12:00pm
TUESDAY, JUNE 8 - \$10.00 GATE	Corn Hole Tournament1:00pm
Floral Hall Open Entry	Horse Racing2:00pm
Dairy Show	Paradise Amusements Open
Paradise Amusements Open	(rides <u>included</u> with gate admission)
	`
1	Russell County Derby (horse race)4:30pm
(rides included with gate admission)	Russell County Derby (horse race) 4:30pm Championship Pony/Mule Pull
(rides <u>included</u> with gate admission)	Russell County Derby (horse race)4:30pm Championship Pony/Mule Pull6:00pm Championship Rodeo - Bullwhip7:00pm
(rides included with gate admission)	Russell County Derby (horse race)





FIRST NATIONAL BANK

Russell Springs

Main Office 36 W. Steve Wariner Drive Downtown Branch Main & Wilson Streets S. Branch South Highway 127

www.fnbrs.com • 270.866.4343

