Registration for Volleyball Alberta Insurance -Youth Development Player Try Out (Volleyball Canada Sport Lomo)

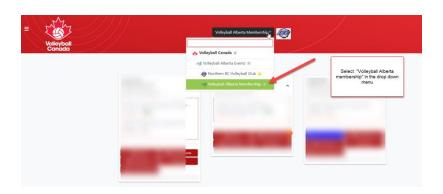
Step 1: Select 2024 Youth Development Player - Tryout



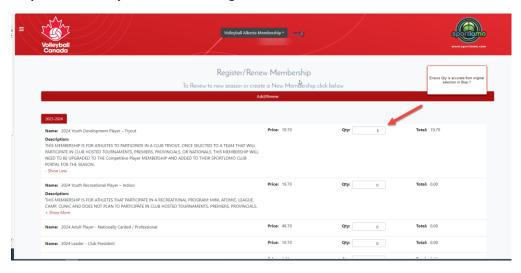
Step 2: Login in with your current account details or if you are registering a new player create a new account.



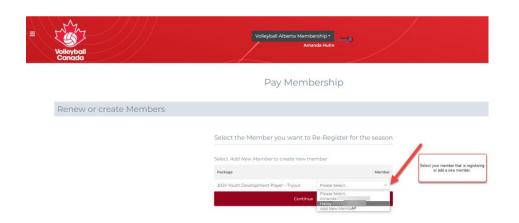
Step 3: For existing members you will need to ensure that you select Volleyball Alberta Membership in the drop down menu; New users will need to select Volleyball Alberta membership also



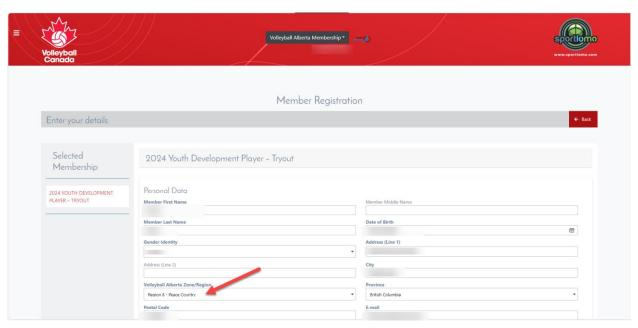
Step 4: Ensure Qty is accurate for registration.



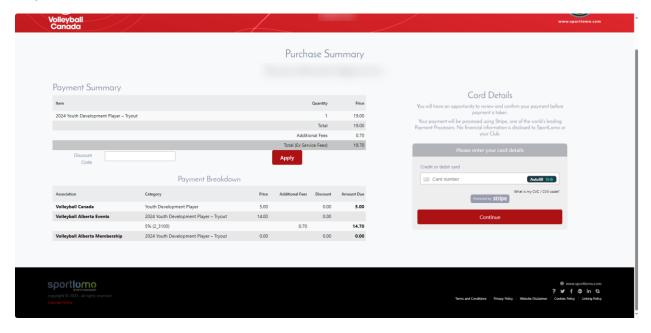
Step 5: Add a new Member or select existing



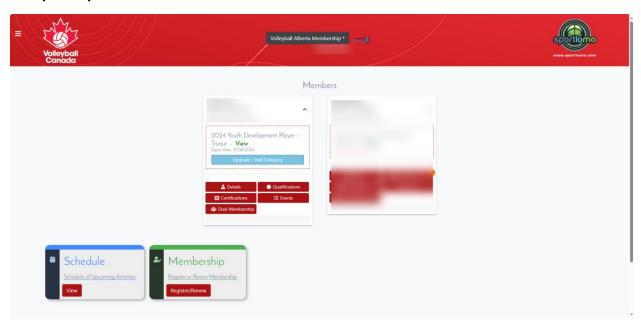
Step 6: Fill in personal data; please select "Region 8-Peace Country", ensure to read all three waivers and assign check mark, apply initials, read the concussion details and assign check mark, read and assign check mark by the Refund policy, type name for receipt.



Step 7: Review final details and submit credit card information



Step 8: You will now see your member is registered for the 2024 Youth Development Player - Volleyball Tryout



A receipt will be emailed to you, please hold on to this for your records. NBCVC will request closer to Tryout registration.