

# EHPT21-30X-UKHSDW

FTC6 **Solar** Pre-Plumbed Cylinder For Ecodan R32 Monobloc Units




### **Key Features:**

- Unvented plug & play pre-plumbed DHW cylinder
- Efficient & rapid heating
- Premium quality insulation
- Flexible 2-zone space heating control
- MELCloud enabled

## **Key Benefits:**

- Minimal installation time
- Excellent hot water recovery times
- Reduced heat losses and running costs
- Improved comfort and reduced energy use
- Remote control, monitoring, maintenance and technical support







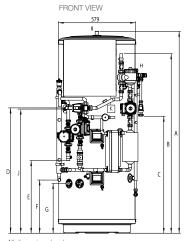
FTC6 Solar Pre-Plumbed Cylinder For Ecodan R32 Monobloc Units

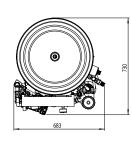
CYLINDER			EHPT21X-UKHSDW	EHPT25X-UKHSDW	EHPT30X-UKHSDW		
NOMINAL HOT WATER VOLUME (LITRES)			210	250	300		
ErP RATING			С	С	С		
HEAT LOSS (kWh/24hrs)			1.57	1.79	1.88		
HEAT LOSS (W)			65	75	78		
WATER		Flow Rate (I/min) - WM 50 / 60 / 85 / 112 / 140	14 / 17 / 24 / 32 / 40	N/A / N/A / 24 / 32 / 40	N/A / N/A / 24 / 32 / 40		
		Primary Circuit Pump	Grundfos UPMGE0 25-85	Grundfos UPMXL GEO 25-125	Grundfos UPMXL GEO 25-125		
		Heating Circuit Pump		Grundfos UPM3 25-70			
		Sanitary Hot Water Pump Grundfos UPSO 15-60 Cil.2					
		Connection Size (mm) Heating / DHW	22 / 22	22 / 22	22 / 22		
		Charge Pressure (MPa (Bar))	0.35 (3.5)	0.35 (3.5)	0.35 (3.5)		
WATER SAFETY	Water Circuit	Control Thermistor (°C)	80	80	80		
	DHW Cylinder	DHW Expansion Vessel (Litres)	18	24	24		
		Control Thermistor (°C)	75	75	75		
		Over Temperature Cut-Out (°C)	80 ± 5	80 ± 5	80 ± 5		
		Temp and Pressure Relief Valve (°C) / (MPa (Bar))	90 / 1.0 (10)	90 / 1.0 (10)	90 / 1.0 (10)		
		Expansion Relief Valve (Cold) (MPa (Bar))	0.8 (8)	0.8 (8)	0.8 (8)		
IMENSIONS (mm)		Width	683	683	683		
		Depth	730	730	730		
		Height	1513	1765	2081		
WEIGHT EMPTY / FULL (kg)			74 / 284	82 / 332	92 / 392		
CYLINDER MATERIAL	Cylinder	Cylinder Material	Stainless Steel	Stainless Steel	Stainless Steel		
	Insulation	Insulation Type	CFC / HCFC-free flame-retardant expanded Polyurethane				
		Insulation Thickness (mm)	60	60	60		
		GWP of Insulation	3.1	3.1	3.1		
		ODP of Insulation	0	0	0		
ELECTRICAL DATA	Control Board -	Electrical Supply	220-240v, 50Hz	220-240v, 50Hz	220-240v, 50Hz		
	optionally powered	Phase	Single	Single	Single		
	by outdoor unit	Fuse Rating - MCB Sizes (A)*1	16	16	16		
	Immersion Heater	Electrical Supply	220-240v, 50Hz	220-240v, 50Hz	220-240v, 50Hz		
		Phase	Single	Single	Single		
		Capacity (kW)	3	3	3		
		Max Running Current (A)	13	13	13		
		Fuse Rating - MCB Sizes (A)*1	16	16	16		
MECHANICAL ZONES				DHW and 1 Heating Zone <sup>*2</sup>			

OPTIONAL SIMPLIFIED WIRELESS ROOM THERMOSTAT AND WIRELESS RECEIVER

- \*\* MCB Sizes BS EN60898-2 & BS EN60947-2 \*2 Optional 2 zone accessory pack available Notes: Cylinder includes: Flow Temperature Controller (FTC6) with Main Controller and Temperature Sensors, Pumps & Valves for Zone 1 and DHW use, Flow Sensor, Plate Heat Exchanger, Scale Trap, 3kW Immersion Heater and Expansion Vessel.

#### EHPT21-30X-UKHSDW DIMENSIONS





UPPER VIEW

Solar coil specification: Solar coll specification: Surface area: 1.1m<sup>2</sup> Coll volume 5.8 litres Pressure drog: 8.6 kPa (0.036 bar) Output rating: 30kW at 80°C flow temperature, 15 litres/minute flow rate Connections: 22mm compression / 3/4" BSP male Dedicated solar volume: 75 litres

Letter	Pipe Description			Connection size/type		
A B C D E F G H I J K	Overall Height Heat pump flow connection Tundish outlet connection Heat pump return connection Heating circuit flow connection Solar coil connections Cold water inlet connection Hot water outlet connection THWSA sensor pocket Wi-Fi adapter			22mm O/D copper 22mm compression 22mm O/D copper 22mm O/D copper 22mm O/D copper 22mm compression / 3/4" BSP M 22mm compression 22mm compression / 3/4" BSP M included, installer to locate and mount		
Capac	ity	210	250		300	
A		1513		1765	2081	
В		1346	1346		1346	
C		877	1129		1444	
D		935		935	935	
E		545		545	545	
F		400		400	400	
G		372		372	372	
J		933		1008	1198	
K		Installer to locate and mount				

PAR-WT50-E Controller and PAR-WR51-E Receiver

All dimensions (mm)



Telephone: 01707 282880 email: heating@meuk.mee.com heating.mitsubishielectric.co.uk









Mitsubishi Electric Living Environmental Systems UK 

BLOG thehub.mitsubishielectric.co.uk

UNITED KINGDOM Mitsubishi Electric Europe Living Environment Systems Division, Travellers Lane, Hatfield, Hertfordshire, AL10 8XB, England. Telephone: 01707 282880 Fax: 01707 278881 IRELAND Mitsubishi Electric Europe, Westgate Business Park, Ballymount, Dublin 24, Ireland. Telephone: (01) 419 8800 Fax: (01) 419 8890 International code: (003531)

Country of origin: United Kingdom - Japan - Thailand - Malaysia. @Mitsubishi Electric Europe 2020. Mitsubishi and Mitsubishi Electric are trademarks of Mitsubishi Electric Europe B.V. The company reserves the right to make any variation in technical specification to the equipment described, or to withdraw or replace products without prior notification or public announcement. Mitsubishi Electric is constantly developing and improving its products. All descriptions, illustrations, drawings and specifications in this publication present only general particulars and shall not form part of any contract. All goods are supplied subject to the Company's General Conditions of Sale, a copy of which is available on request. Third-party product and harned names may be trademarks or registered trademarks of their respective owners.

Note: The fuse rating is for guidance only. Please refer to the relevant databook for detailed specification. It is the responsibility of a qualified electrician/electrical engineer to select the correct cable size and fuse rating based on current regulation and site specific conditions. Mitsubishi Electric's air conditioning equipment and heat pump systems contain a fluorinated greenhouse gas, R410A (GWP-2088), R32 (GWP-675), R407C (GWP:1774), R134a (GWP:1430), R513A (GWP:631), R454B (GWP:465), R407C (GWP:1774), R134a (GWP:1430), R513A (GWP:137), R454B (GWP:455), R407C (GWP:1650) or R134a (GWP:1300).

Effective as of August 2020



