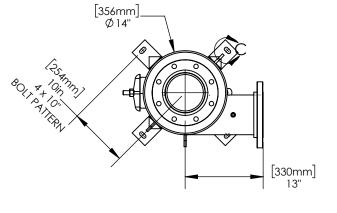
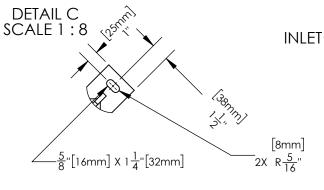
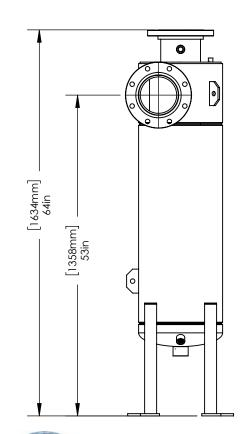
## **GENERAL WATER SYSTEMS** THIS DRAWING IS FOR SPATIAL CONSIDERATION ONLY, AND SUBJECT TO CHANGE W/O PREVIOUS NOTICE, DO NOT PRE-PLUMB TO THESE DIMENSIONS **SEPARATOR** OUTLET-

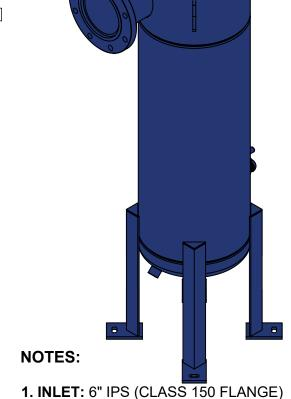


CLEAN OUT 4" X 6"









2. OUTLET: 6" IPS (CLASS 150 FLANGE)

3. MAXIMUM PRESSURE: 150 PSI @ 250F

4. FLOW RANGE: 751-1100 GPM

5. PURGE: 1.50" IPS (NPT THREAD)

6. SHIPPING WEIGHT: 375 LBS (170 KG)

\*UNLESS OTHERWISE SPECIFIED -ALL DIMENSIONS ARE IN INCHES

PART NUMBER: PAGE: PREPARED BY: PEI-CHI(JASON) WU P7849 **RELEASED BY:** DATE:

PURGE

12-12-2019

REV: В

General Water Systems | P. O. Box 444 | Desert Hot Spring | CA | 92204 www.gwslp.com | info@gwslp.com | 951.213.9506 | 386.255.3909

CS-6T-FLG