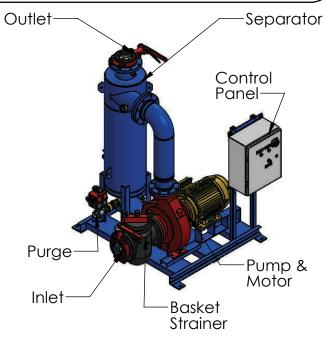
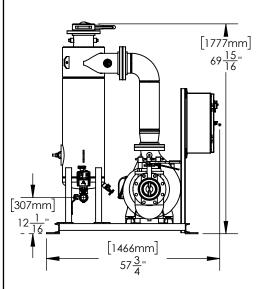
## **GENERAL WATER SYSTEMS**



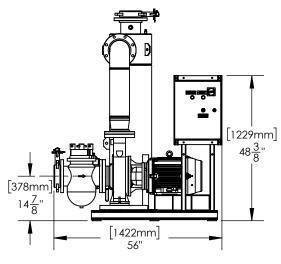


RELEASED BY:

[1232mm]  $48\frac{1}{2}$ "

CSS

978mm 38 1 "



REV:

Α

THIS DRAWING IS FOR SPATIAL CONSIDERATION ONLY, AND SUBJECT TO CHANGE W/O PREVIOUS NOTICE, DO NOT PRE-PLUMB TO THESE DIMENSIONS

825 GPM (US) @ CS-6T-FLG, Carl Carbon Steel (W Carbon Steel (W  460/60 1750 34 36  Flooded Suction Cast Iron 304 EPDM - Carbon	bon Steel, Powder Celded), Pow	Coated
CS-6T-FLG, Car Carbon Steel (W Carbon Steel (W  460/60 1750 34 36  Flooded Suction Cast Iron 304 EPDM - Carbon	bon Steel, Powder Celded), Pow	230/60 1750 68
Carbon Steel (W  460/60 1750 34 36  Flooded Suction Cast Iron 304 EPDM - Carbon	25 575/60 1750 27 29 Required	230/60 1750 68
460/60 1750 34 36 Flooded Suction Cast Iron 304 EPDM - Carbon	25 575/60 1750 27 29 Required	230/60 1750 68
460/60 1750 34 36 Flooded Suction Cast Iron 304 EPDM - Carbon	25 575/60 1750 27 29 Required	230/60 1750 68
1750 34 36  Flooded Suction Cast Iron 304 EPDM - Carbon	575/60 1750 27 29 Required	1750 68
1750 34 36  Flooded Suction Cast Iron 304 EPDM - Carbon	1750 27 29 Required	1750 68
34 36 Flooded Suction Cast Iron 304 EPDM - Carbon	27 29 Required	68
36 Flooded Suction Cast Iron 304 EPDM - Carbon	29 Required	
Flooded Suction Cast Iron 304 EPDM - Carbon	Required	70
Cast Iron 304 EPDM - Carbon A	•	
Cast Iron 304 EPDM - Carbon A	•	
304 EPDM - Carbon A	/ Ceramic	
EPDM - Carbon	/ Ceramic	
Cast Iron	/ Ceramic	
Stainless Steel w		
Stainless Steel with 1/4" perforations		
6" FLG (150#)	•	-
Labeled. Manufa	actured to UL 50	)8A)
NEMA 4 (STD) -		•
NEMA 4X (Optio		Wuei Coaleu
TIEWA TX (Optio		
Thermal Overload Starter, HOA, XFMR, "RUN"		
_		
6" FLG (150#) - F	Rutterfly Valve	
0 1 20 (10011)	satterny varve	
6" FLG (150#) - F	Rutterfly Valve	
alve)	sattorny valve	
-		
	1	
	C - 50°C)	
		OPERATING
DIVI		1817(824)
	Light, Door Disco 6" FLG (150#) - E 6" FLG (150#) - E alve) 24-240V AC/DC Female NPT 1.5" ng 100 psi (6.9 bar) 150 psi (10.3 bar erating 34°F - 122°F (1°C DRY	Light, Door Disconnect, Contacto  6" FLG (150#) - Butterfly Valve  6" FLG (150#) - Butterfly Valve  alve)  24-240V AC/DC  Female NPT 1.5"  ng  100 psi (6.9 bar)  150 psi (10.3 bar)  erating  34°F - 122°F (1°C - 50°C)

PREPARED BY: VINH PAGE: DATE:

**BOB KAZANJY** 

12/18/2018





\*UNLESS OTHERWISE SPECIFIED -ALL DIMENSIONS ARE IN INCHES