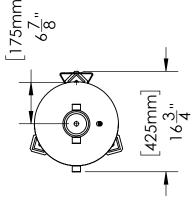
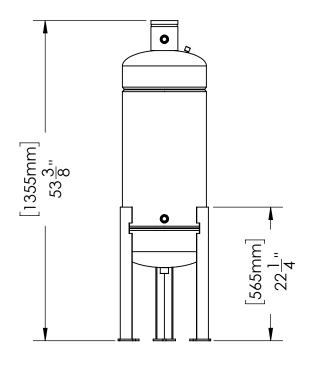
## **GENERAL WATER SYSTEMS**

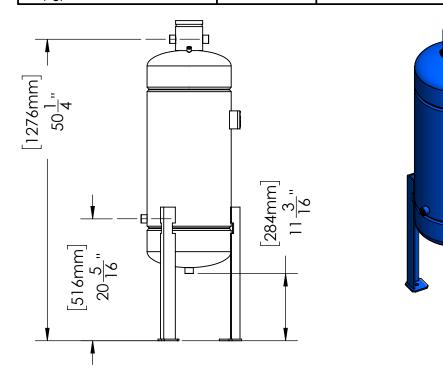
THIS DRAWING IS FOR SPATIAL CONSIDERATION ONLY, AND SUBJECT TO CHANGE W/O PREVIOUS NOTICE, DO NOT PRE-PLUMB TO THESE DIMENSIONS

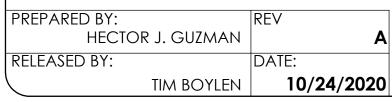
FEEDER			
	$[175mm]$ $6\frac{7}{8}"$	mm]	





DB-18-GE-CS-Z				
Operating Point	Up to 500 Gallon System Volume			
Pot Feeder - Size & Style	Dome Bottom 18 Gallon Safety Bar			
Construction	Carbon Steel (Welded)			
PROCESS INLET				
Connection - Type & Size	NPT 3/4"			
PROCESS OUTLET				
Connection - Type & Size	NPT 3/4"			
PRESSURE - Maximum Operating				
Vessel	150 psi (10.3 bar)			
TEMPERATURE - Maximum Operating				
System	34°F - 122°F (1°0	C - 50°C)		
WEIGHTS	DRY	SHIPPING	OPERATING	
lbs (kg)	TBD	TBD	TBD	







General Water Systems | P.O Box 444 | Desert Hot Springs |CA | 92204 www.gwslp.com | info@gwslp.com |951.213.9506| 386.255.3909