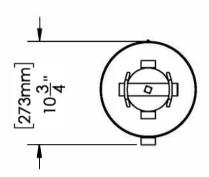
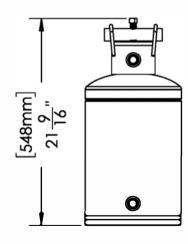
GENERAL WATER SYSTEMS

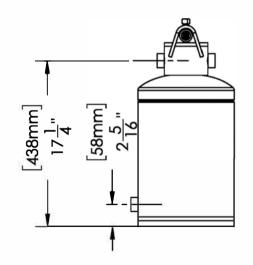
THIS DRAWING IS FOR SPATIAL CONSIDERATION ONLY, AND SUBJECT TO CHANGE W/O PREVIOUS NOTICE, DO NOT PRE-PLUMB TO THESE DIMENSIONS

POT	
FEEC)ER



FB-5-SB-CS-Z				
Operating Point	Up to 5000 Gallon S	System Volume		
Pot Feeder - Size & Style	Flat Bottom 5 Gallo	Flat Bottom 5 Gallon Safety Bar		
Construction	Carbon Steel (Weld	Carbon Steel (Welded)		
PROCESS INLET	/ No.			
Connection - Type & Size	NPT 3/4"			
PROCESS OUTLET				
Connection - Type & Size	NPT 3/4"			
PRESSURE - Maximum Operating				
Vessel	180 psi (17.2bar)	180 psi (17.2bar)		
TEMPERATURE - Maximum Operating				
System	34°F - 250°F	34°F - 250°F		
WEIGHTS	DRY	SHIPPING	OPERATING	
lbs	35	37	75	







PREPARED BY:		REV
HECTOR	R J. GUZMAN	A
RELEASED BY:		DATE:
	TIM BOYLEN	10/31/2020

