





Revised April 2022

Welcome to TalentLMS!

DebbieTheTeacher has chosen this platform to provide you with training. Here, you'll learn how to navigate your account and manage your experience.

Your learning experience is based on the specific courses and choices your Instructor makes.

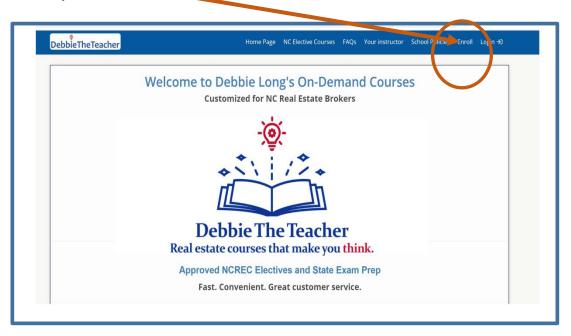
Contents:

- How to log in to the platform
- How to enroll in courses
- How to navigate courses
- How to view your progress
- FAQs

In TalentLMS, you are referred to as a **Learner**. As a **Learner**, you can view, select and complete courses, check your own progress and engage with your Instructors from your computer or mobile phone.

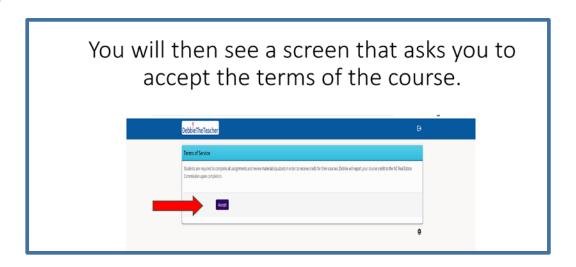
First go to the DebbieTheTeacher.talentlms.com site.

Then, enroll: -



Create an account:

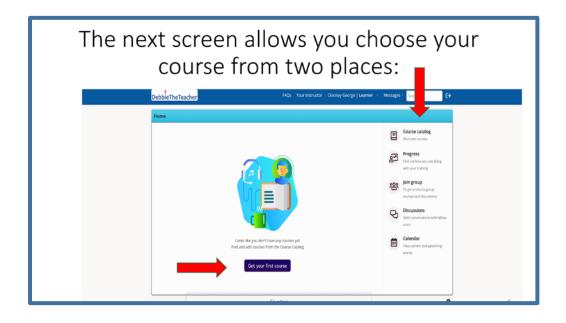
Fill in the information on the screen. If you don't have a license	FIRST NAME George LAST NAME Clooney
number, just fill in 0000.	EMAIL ADDRESS George@clooney.com USERNAME GeOrge PASSWORD
	LICENSE NUMBER (OR 000000 IF NOT LICENSED) 00001 PHONE NUMBER 9195930761 Create account
0 0 0 6 6 6 6	Enroll with social media Log in 4



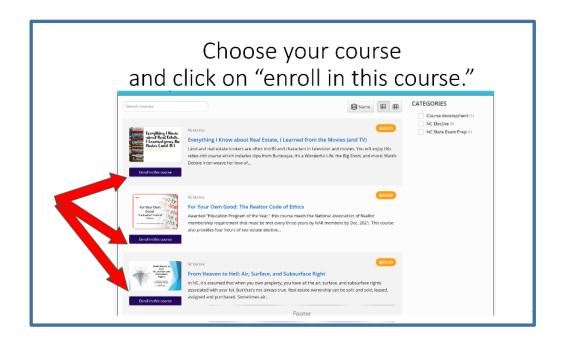
Choose a course:

Browse the **Course catalog** for courses made available by your teacher. Take any you'd like but remember there are three different types of classes. Make sure you enroll in the RIGHT program for you:

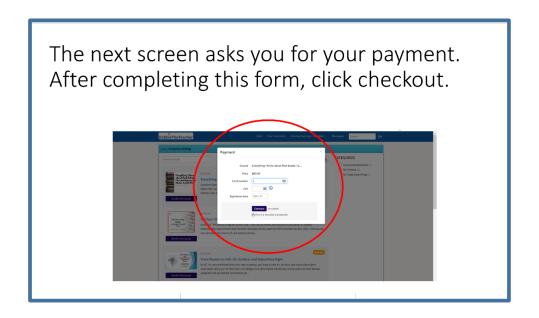
- 1) NC electives for brokers;
- 2) state exam prep for license candidates; or
- 3) teacher development programs.



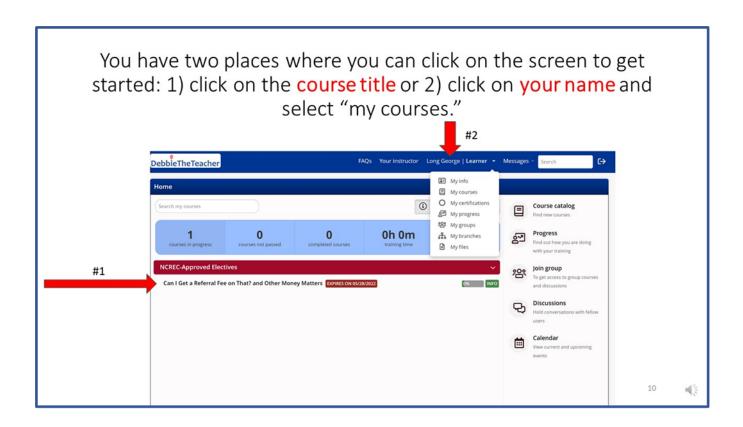
Click on enroll:



Pay for the course and checkout:



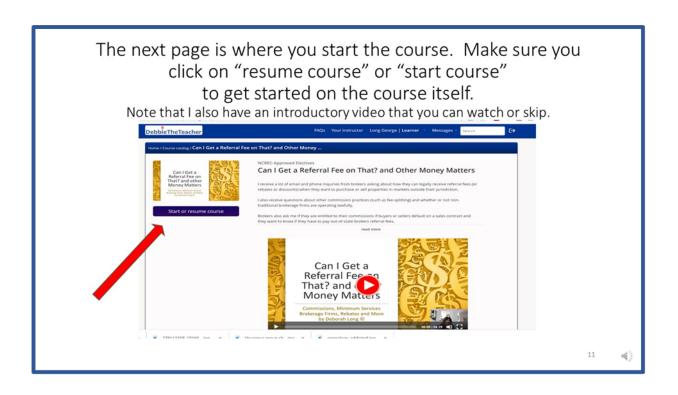
Get started:



There is a third option. Some of my students tell me that when they want to start the course, they see something like this:



When they try to click on "NC State Exam Prep," nothing happens. In that case click on the arrow. You should be able to start the course when the arrow takes you to the first lesson. (See red arrow above).



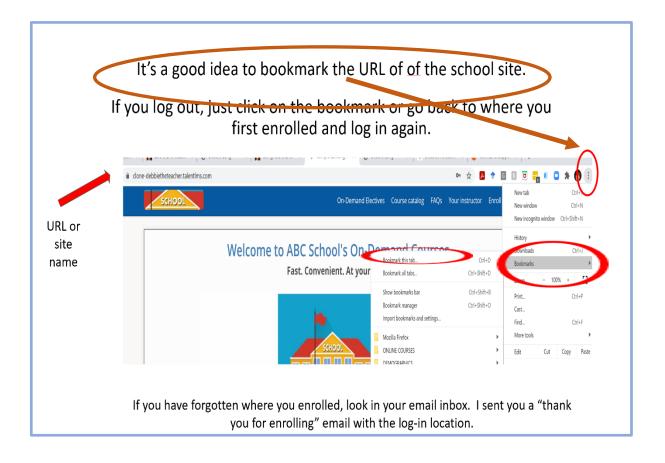
Logging in to and out of your account

If you leave the site, you will have to log back in with your username or email and your password.

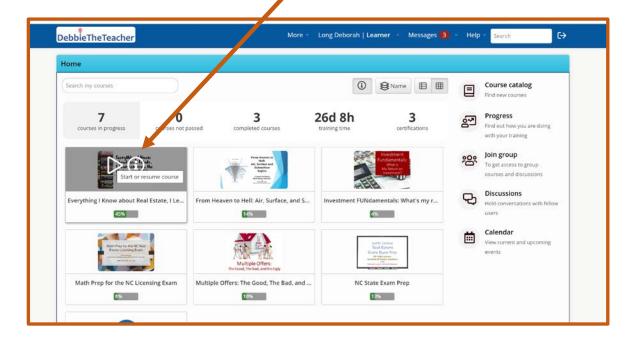


Go to the URL (website address) where you found the course you wanted.

- a. The URL is probably https://debbietheteacher.talentlms.com/
- b. But it could be through one of my clients, such as GoSchool, the Durham Association, etc.
- c. If you are a teacher taking my instructor development programs, your URL is teachers-debbietheteacher.talentlms.com
- d. You will receive a confirmation with the correct URL after you enroll.



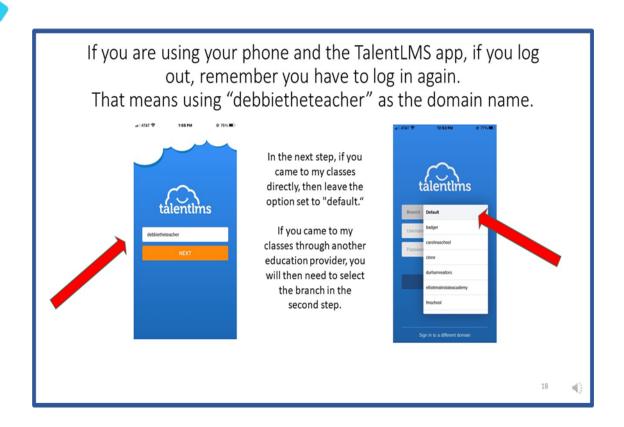
Once you have logged back in, click on arrow of the course you have chosen and you will go to where you left off.

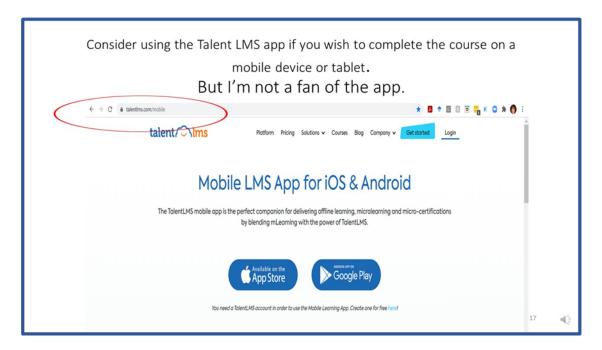


If you are having trouble finding the screen above, make sure you are:

- 1. Going to the right URL: for example, https://debbietheteacher.talent.com
- 2. Log in (although your computer probably recognizes you)
- 3. Look on the blue bar and click on LEARNER next to your name. There will be a drop down menu.
- 4. On the drop down menu, click on COURSES.
- 5. Now there is a listing of the course you are enrolled in, so good to the far right and you will see an arrow. Click on the arrow, and it should take you to where you left off. See the example on the top of page 6.

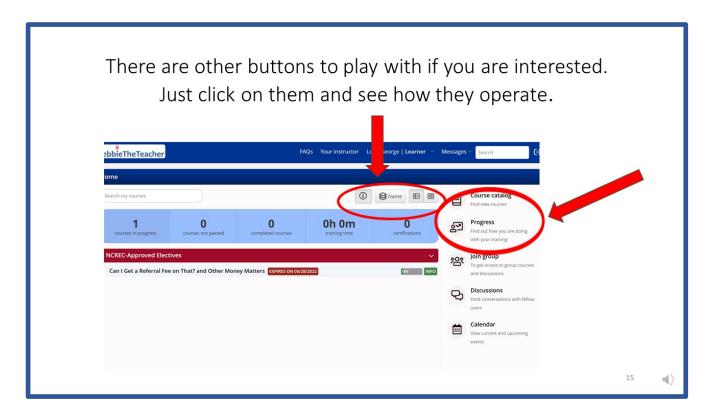
Keep reading.





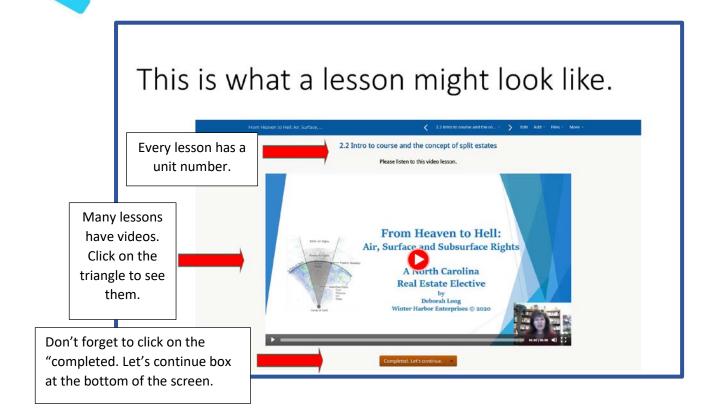
Keep reading.

Navigating courses



To complete a full course, you'll typically need to complete different types of units, like live training, tests, or assignments.

Cont. on next page.



HOW TO COMPLETE GENERAL UNITS

Typically, a course will consist of different units. To complete a unit you might need to:

- Go to the bottom of a screen and click the **Complete** button.
- Sometimes you have to answe a question. If your answer is correct, you'll move to the next unit.

Cont. on next page

NAVIGATING TESTS & ASSIGNMENTS

Tests	Assignments
You'll need to answer all questions to move on.	You'll be prompted to submit a reply.
Graded automatically. You'll immediately know if your attempt was successful or unsuccessful.	Might need to be graded by an Instructor.

COMPLETING A COURSE

Once you have completed all units of a course successfully, a pop-up window will appear indicating you have completed the course.

If the course has been set up to lead to a certification, you'll be prompted to download the certificate.

Remember, however, that I will send you an official certificate for the NCREC within 24 hours of course completion.

Viewing your progress

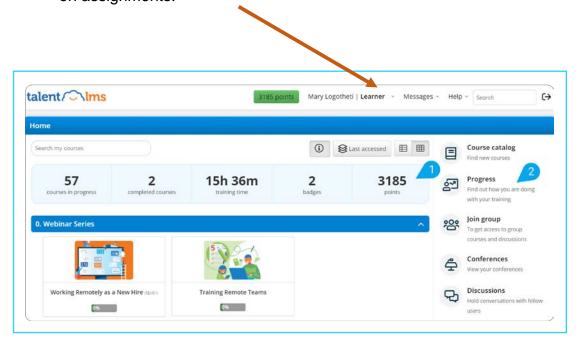
You can keep track of your training from different spots on the platform.

- 1. On your dashboard, you'll find the right-hand **bar** showing some general stats.
- 2. From your dashboard, go to **Progress** on the right panel to access more detailed reports.

You can easily navigate through units and revisit Completed ones from the top menu.

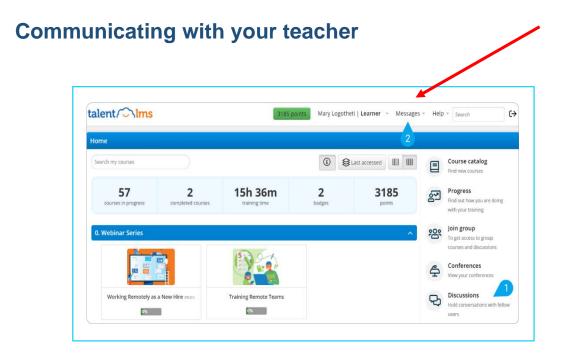
Cont. on next page.

3. Also click on **Learner** by your name to see more information, such as grades on assignments.



HERE YOU'LL FIND:

- Overview your training progress at a glance
- Courses stats about your progress in each course you are enrolled in
- Certificates all the certifications you have received, and the option to download them
- Timeline a detailed log of all the actions related to your profile

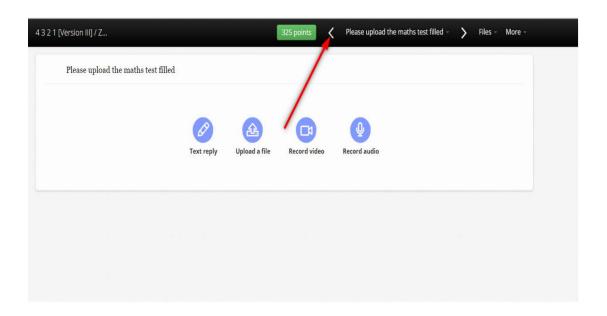




You can send direct (and private) messages to other learners, as well as your Instructor/s or Administrator/s.

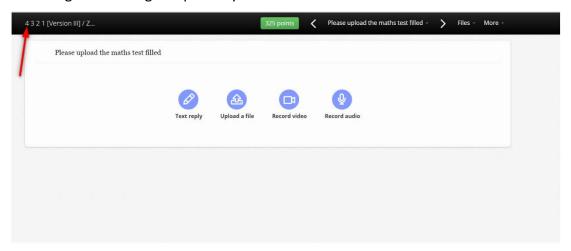
How do I go back to a previous lesson?

1. You have two ways to return to a previous screen/screens::



OR

You can go back using this part of your screen:



Cont. on next page

Frequently Asked Questions

How do I reset my password?

To reset your password, you will need to use your username or email as an identifier. Click here for a step-by-step guide.

What type of email notifications will I receive?

You can expect to receive emails related to actions your instructor has taken and would like to communicate with you--for example, when they have added some new information to a course or an alert that feedback from your submitted assignments is ready.

The email address you'll see is noreply@talentlms.com.

If these emails end up in your Spam folder, mark this email address as 'safe' in your email provider.

Where do I access files that have been shared with me?

There are two places to look for files shared with you:

- a) From the course you are viewing. Click on **Files** at the top right to access files shared.
- b) From your user profile. Hover over your name at the top of the page, click **My files** and view any files shared directly with you.

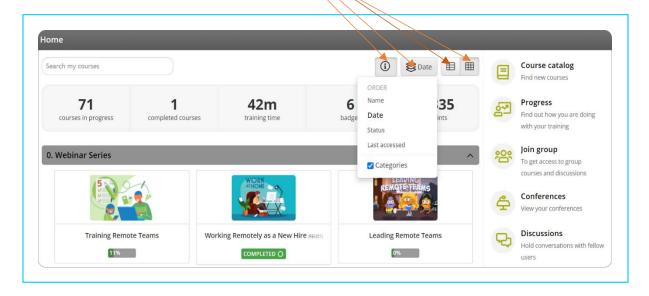
What happens if my computer shuts down or my connection is lost while I'm completing a course?

You can abandon and resume a course at any point. Just return to the course, click **Resume**, and you'll be able to continue from the last unit you accessed. If you were in the middle of a test, you'd be able to resume from the last pending question.

Cont. on next page

Can I change the order in which my information is displayed?

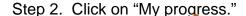
Yes! From your dashboard, click on the various icons to make changes in your display.

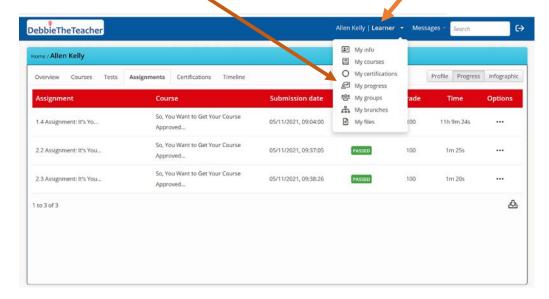


You can also display your completed courses separately from courses still in progress. Click on the **completed courses** tab of the micro-stat bar, and you'll only see those. Click on the **completed courses** tab again to return to the default view with all courses.

If you would like to review the teacher's feedback on assignments

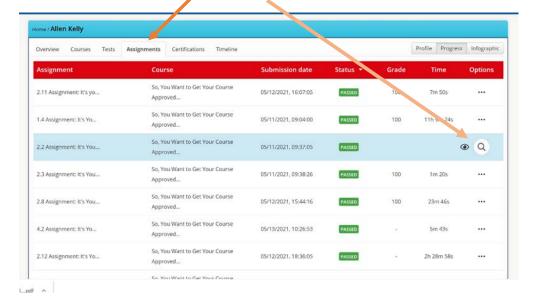
Step 1. Go to your dashboard and at the top bar, click on "learner." A menu will drop down.





Step 3. Click on "assignments."

Step. 4. Click on the magnifying glass icon.



Thank you for enrolling in my course!

