Catholic Mutual Safety Education Solutions

Be Smart - Drive Safe

End-User Instructions

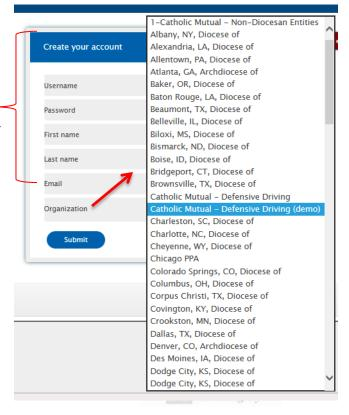
Self-Register:

- 1. Open your browser and navigate to www.catholicmutual.org. Compatible browsers include Internet Explorer 8 or higher, Firefox, Chrome, and Safari. Training is not compatible with portable devices such as iPods, tablets or smart phones at this time. If you view the training on one of these devices, you will not be able to take the test at the end and will not get credit for the training.
- 2. Select the 'Defensive Driving' Icon. This will direct you to the Safety Education Solutions platform. Click on "Register here".

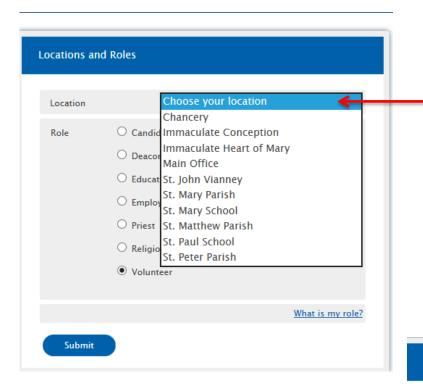


- 3. Complete the requested information, noting the following:
 - Because every user across the entire in2vate system must have a unique Username, we recommend that you use your complete email address.
 - b. Create a password that is at least 6 characters long.
 - c. You are able to change your password at any time by clicking "Update My Account" in the upper righthand corner of the screen. Type your new password and hit "save".
 - d. If you do not have an email account, choose a highly unique User Name and enter noaddress@example.com in the Email area.
- 4. Select your Organization (your Arch/Diocese). Click "Submit".





4. You will be asked to identify your primary Location (parish) and Role.



Locations and Roles



- <u>Priests/Deacons</u> Religious order or diocesan priests/deacons in active or supply ministry (including "retired" clerics who continue to celebrate occasional sacraments), including diocesan priests/deacons who are living outside of the diocese.
- <u>Candidates for Ordination</u> All men in formation, including seminarians and those preparing for the permanent diaconate;
- <u>Educators</u> Paid teachers, principals, and administrators in diocesan/eparchial and parish schools
- Employees Paid persons (other than priests/deacons or educators).
 This includes any individual employed by and working directly for the diocese/eparchy or parishes/schools. Examples include central office/chancery/pastoral center personnel, youth ministers who are paid, parish ministers, school support staff, rectory personnel, etc.
- Volunteers Unpaid persons who actively assist the diocese/eparchy (including parishes and schools) such as catechists, youth ministers, coaches, etc.



Submit

- 5. The system will refresh and ask you to login with your new Username and Password.
- 6. Once logged into your account read the Acceptable Use Policy and click "continue" to accept. You will be able to select and complete the *Be Smart Drive Safe* module. Click the green checkmark to launch the training.

Available Online Training Modules

☐ CM Be Smart Drive Safe

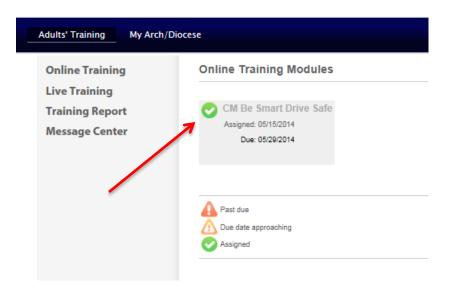
CM Be Smart Drive Safe (Spanish)

☐ CM Church Transportation

CM Passenger Vans

Add to Assigned Modules





Congratulations upon completing Be Smart - Drive Safe!

The completion of your training will be available to your parish system administrator.

Please contact in2vate at 1-800-205-5262 for technical questions, web assistance, or site functionality. For all other questions, please call Lori Kortright at 1-800-228-6108 ext. 2385.



