



Welcome to Legend Cabinetry. A proud, small town, American-made cabinetry company.

We offer quality craftsmanship and custom-stock solutions, priced right.

At Legend Cabinetry you don't have to choose [<] between quality and cost. Affordable, high-quality, **American-made cabinetry;** built for today's lifestyles.

Door Style: FO Teton 5pc Wood: Rustic Birch Finish: Mist

<u>B</u>ro



. . .

. . .

.

H

11-11





Door Style: FO Rushmore Wood: Birch Finish: Flint

Floating Shelves Wood: HDF Finish: White

• •

8

Walls Door Style: FO Rainier Wood: HDF Finish: Pebble

HAT

Bases Door Style: FO Rainier 5pc Wood: HDF Finish: Granite



GRR

2





Door Style: FO Niagara 5pc Wood: Birch Finish: Flint











Door Style: FO Teton 5pc Wood: Birch Finish: Canyon

1

11

THE .

THE TAX HAVE THE REPORT





Walls/Talls Door Style: FO Rainier 5pc Wood: HDF Finish: Stone

Bases Door Style: FO Rainier 5pc Wood: Birch Finish: Ember










FO FO Denali 5PC

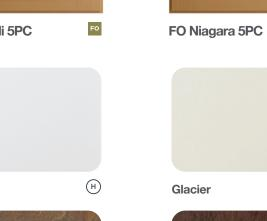


FO Rainier





BRB





White





Canyon



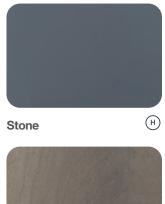
FO Teton

FO



FO Teton 5PC

FO






Mist

BRB



FO FULL OVERLAY B BIRCH (RB) RUSTIC BIRCH H HDF





Flint

BRB



Note: Accessory photos are stock images and may not represent door/finish options available from Legend Cabinetry.



Base Filler Pull Out



Pull Out Mini Pantry Base



Cutlery Tray Insert



Deluxe Corner Super Susan Base Cabinet with Two Rotating Trays



Wall Filler Pull Out

21

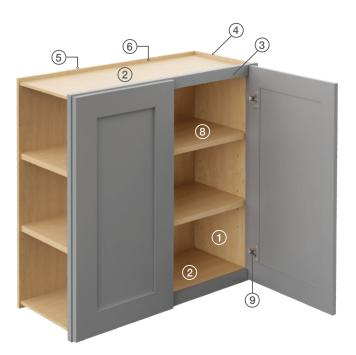


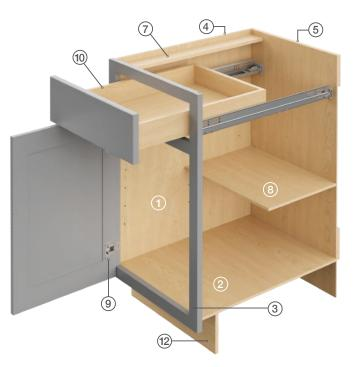
Base Cabinet with One or Two Waste Baskets



Wood Knife Block Insert

General Specifications





(1) Interior

- Natural birch interior

2 Top & Floor

- 1/2" plywood with natural birch interior

Face Frame

- Face frame is 3/4" solid wood
- 3" Wide center stile standard on 42" Wide cabinets
- Butt door cabinets 24-36" Wide have no center stile

4 Side

(3)

- 1/2" plywood with natural birch interior; 1/4" scribe
- Sides are unfinished and do not match cabinet face. Specify finished ends for all exposed ends.

5 Back

(7)

(8)

(9)

- 1/4" full plywood back with natural birch interior

(6) Hang Rail

- 1/2" Plywood hanging rail behind 1/4" back

I-Beam Construction

- Locks in front face frame and back

Shelves

- 3/4" birch veneer plywood
- Adjustable 1 1/4" on center
- Standard wall cabinets have full depth shelves
- Standard base and vanity cabinets have one half depth shelf and are drilled for both half and full depth shelves

Hinges

- Six-way adjustable cup hinge with integrated soft close; hinge opens 108°

(10) Drawer Box & Glides

- 5/8" birch veneer concealed dovetail drawer box with under mount full extension soft close glides

(11) Roll Out Tray & Glides

- 5/8" birch veneer concealed dovetail drawer box with under mount full extension soft close glides

(12) Toe Kick

- Recessed toe is 1/2" plywood
- Nominal toe kick size: 3 1/2" Deep x 4 1/2" High
- Matching plywood toe kick material is required

Additional Notes

- Doors
- Single door cabinets will be hinged left
 unless specified on order
- Standard Depths & Heights
- Wall: 12" Deep
 Base: 24" Deep x 34 1/2" High
- Tall: 24" Deep
- Vanity: 21" Deep x 34 1/2" High
- Universal Design
- Base: 24" Deep x 32 1/2" High

CABINETRY

MADE IN USA

LEGEND CABINETRY, LLC 67 EAST 2ND STREET COTTONWOOD, MN 56229

LEGENDCABINETRY.COM