$See \ discussions, stats, and author \ profiles \ for \ this \ publication \ at: \ https://www.researchgate.net/publication/322782473$

Nano-Rectenna Powered Body-Centric Nanonetworks in the Terahertz Band

Article *in* Healthcare Technology Letters · January 2018 DOI: 10.1049/htt.2017.0034

CITATIONS	;	READS 527	
4 autho	rs, including:		
B	Zhichao Rong The University of Warwick 4 PUBLICATIONS 63 CITATIONS SEE PROFILE	P	Mark Leeson The University of Warwick 260 PUBLICATIONS 2,468 CITATIONS SEE PROFILE
	Yi Lu The University of Warwick 24 PUBLICATIONS 203 CITATIONS SEE PROFILE		

Some of the authors of this publication are also working on these related projects:

The Design and Analysis of Quartic Double Well Potential with Stochastic Resonance for Communication Systems View project



12th IEEE-IET Intern. Symposium on COMMUNICATION SYSTEMS, NETWORKS AND DIGITAL SIGNAL PROCESSING -20-22 July 2020, Porto, PORTUGAL [https://csndsp2020.av.it.pt/] View project

This article has been accepted for publication in a future issue of this journal, but has not been fully edited. Content may change prior to final publication in an issue of the journal. To cite the paper please use the doi provided on the Digital Library page.

Nano-Rectenna Powered Body-Centric Nanonetworks in the Terahertz Band

Zhichao. Rong¹, Mark. S. Leeson¹, Matthew. D. Higgins² and Yi. Lu²

¹ School of Engineering, University of Warwick, Coventry, CV4 7AL, UK ² WMG, University of Warwick, Coventry, CV4 7AL, UK E-mail: Z.Rong@warwick.ac.uk

E-mail: Z.Kong@warwick.ac.uk

A wireless body-centric nanonetwork consists of various nano-sized sensors with the purpose of healthcare application. One of the main challenges in the network is caused by the very limited power that can be stored in nano batteries in comparison with the power required to drive the device for communications. Recently, novel rectifying antennas (rectennas) based on carbon nanotubes (CNTs), metal and graphene have been proposed. At the same time, research on simultaneous wireless information and power transfer (SWIPT) schemes has progressed apace. Body-centric nano-networks can overcome their energy bottleneck using these mechanisms. In this letter, a nano-rectenna energy harvesting model is developed. The energy harvesting is realized by a nano antenna and an ultra-high-speed rectifying diode combined as a nano-rectenna. This device can be used to power nanosensors using part of the terahertz (THz) information signal without any other system external energy source. The broadband properties of nano-rectennas enable them to generate direct current (DC) electricity from inputs with THz to optical frequencies. We calculate the output power generated by the nano-rectenna and compare this with the power required for nanosensors to communicate in the THz band. The calculation and analysis suggest that the nano-rectenna can be a viable approach to provide power for nanosensors in body-centric nanonetworks.

1. Introduction: Recent developments in nanoscale sensors have led to increasing interest in the interconnection of such devices with established macroscale networks to form the Internet of Nano-Things (IoNT) [1], [2]. In an IoNT system, a number of nanosensors equipped with fundamental computing and communication abilities can be distributed in the environment for data processing and exchange in the monitoring system. The communication among nanosensors is capable of expanding their abilities to accomplish some more complex tasks [1], [2]. The connected nanosensor network will enable the application of the IoNT in healthcare, military and environmental applications [1]. In the domain of healthcare applications, the purpose is to develop a therapeutic nano-device network which is capable of working either on or inside the human body so as to support immune system monitoring, health monitoring, drug delivery systems and biohybrid implants [3]. There are two main approaches for wireless communications at the nanoscale, i.e. molecular and electromagnetic (EM) communications [4]. The latter commonly operates in the terahertz (THz) band (0.1-10 THz) and is a promising technique for supporting data exchange in nanosensor networks for healthcare application or body-centric nano-networks. For the expected size of nanosensors, the frequency radiated by their antennas would ordinarily be in the optical range, resulting in a very large channel attenuation that might render nanoscale wireless communication infeasible. To overcome this limitation, graphene based antennas have been developed, which are able to resonate in the THz band with sizes of just a few μm , at a frequency up to two orders of magnitude lower than a metallic antenna of the same dimensions [5]. A body-centric nanonetwork, shown in Fig. 1, provides communication among nanosensors either distributed on the body, inside the body or off the body. For example, implantable nano-medical devices, wearable medical sensors and medical information exchange terminals. For the purpose of body-centric nanonetworks, communication and information exchange among implantable nanosensors is the most significant as it enables the control and monitoring of the molecular release or flow, biochemical compounds and other important functions inside human body. Information collected from the body area can be then sent via micro-interface to a healthcare centre.

One of the major challenges in body-centric nanonetworks is caused by the very limited power storage of a nano battery. Traditional harvesting mechanisms such as solar cells can convert light waves into a direct current (DC) signal, however, at the nanoscale, the limited size makes the efficiency of solar cells extremely low and they cannot therefore meet the energy demand within body-centric nanonetworks. Moreover, sunlight is not available for implant nanosensors and some other parts of the body. Recently, some new energy harvesting methods for powering nanodevices have been proposed [6]–[9]. For instance, in [6], a piezoelectric based nanoscale energy harvesting system was experimentally demonstrated. While Jornet and Akyildiz [10], [11] have proposed an energy harvesting system for nanonetworks based on a piezoelectric nano-generator. Recently, an ultrasound driven piezoelectric nano-generator has also been described for powering in-body nanosensors [12]. However, a piezoelectric energy harvesting system is limited to some parts of the body because the power source of this technique is mechanical stress or vibration. For implanted devices in-body, the energy harvesting system requires outside powering such as ultrasound which is not part of THz communication nanonetworks. In contrast, wireless power transfer mechanisms based on rectifying-antennas (rectennas) offer another promising technique for powering nanodevices in the nanonetwork [7]-[9]. Unlike traditional photovoltaic energy harvesters which rely entirely on sunlight, rectennas can operate at THz and microwave frequencies, which enables them to work during the night. Since EM waves carry not only information but also energy [13], nano-rectennas can therefore share the same signal that is used for transporting information within nanonetworks. As a result, simultaneous wireless information and power transfer (SWIPT) becomes a pivotal technique for powering nanonetworks and is a promising solution to energy bottlenecks [13]–[15]. Research on SWIPT has been widely investigated in traditional EM wireless communications [14]–[17], but there are still no existing studies in the area of THz band communication at the nanoscale. In this letter, we focus on the design of nano-rectennas which will be the key elements of SWIPT systems in the THz band. A major advantage of the technique is that the proposed nano-rectennas are able to convert an EM signal into a DC current without any external system power source. Moreover, the achievable energy conversion efficiency for a rectenna in principle is very high. For example, efficiencies of around 85% have been reported in [18].

Content may change prior to final publication in an issue of the journal. To cite the paper please use the doi provided on the Digital Library page. nanonetwork. Our findings show that the proposed system offers a Nano Link Micro-Interfaces On-body senso n-body senso

Fig. 1 Architecture for Wireless Body-centric Nanonetworks. Different nanosensors distributed around and inside the body are used to gather and exchange data. Nanosensors are equipped with nanorectennas for harvesting energy and nano antennas for processing information. A wireless interface among micro devices and nanosensors are used to collect these data for healthcare centre.

A rectenna, shown schematically in Fig. 2 (a), is a combination of an antenna and a rectifying device, usually a diode. For the purpose of energy harvesting in nanonetworks, the EM waves are received by a nano antenna and then coupled to a rectifier to complete the rectenna configuration. Therefore, the core components of a nano-rectenna are a high speed rectifier (diode) and a nanoscale antenna, which can be used for harvesting energy from THz and higher frequencies. As nano-sized antennas operate in the THz band, their associated rectifying diodes need a fast response so that they can react appropriately to the incoming THz signal and deliver a DC signal. The nano antenna collects high frequency freely propagating EM which it converts into AC current to the ultrafast diode, which then converts this current to DC. In [7]-[9], different kinds of nano-rectenna have been demonstrated experimentally, in [7], a bowtie dipole gold nanoantenna with a metal-insulator-metal (MIM) diode has been fabricated and measured. The rectenna, which operates around 28.3 THz and higher frequencies, can harvest energy from the THz signal or from waste energy in the ambient environment. The device comprised an insulator copper oxide (CuO) sandwiched between gold (Au) and copper (Cu) to make the Au/CuO/Cu MIM structure and had a responsivity at zero bias of 5 AW⁻¹. A carbon nanotube (CNT) based rectenna has been proposed in [8] which consisted of millions of CNTs operating as nano-antennas with their tips fabricated with Insulator-Metal (IM) to behave as diodes. The CNT rectenna showed great potential for wireless EM powering body-centric nanodevice applications.

In this letter, a novel application of an energy harvesting method for nanosensors based on a nano-rectenna is proposed for healthcare nanonetworks. The available energy that a nano-rectenna can harvest at a nanosensor is calculated and the potential output power is computed. For both the CNT rectenna array and the Au/CuO/Cu rectenna array, we present analytical expressions for the time taken to charge a super-capacitor and compare the performance with the existing system (piezoelectric with ultrasound). Our results show that a 25-element Au/CuO/Cu rectenna array provide the best performance and are able to meet the energy requirement in a body centric considerable advantage over the existing system. The rest of the letter is organized as: Section 2 introduces the

energy harvesting system with different nano-rectennas. The following section demonstrates the power output of energy harvesting system and the corresponding performance; numerical results for comparison among different systems are also presented. Finally, Section 4 concludes the key findings and the future work of the letter.

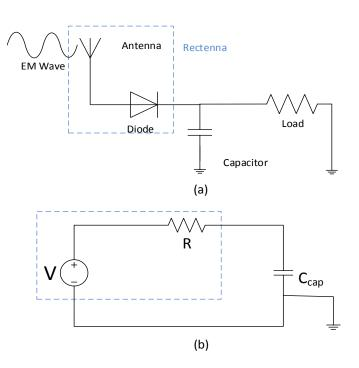


Fig. 2 Schematic diagram of a rectenna: (a) antenna and diode coupled as a rectenna; (b) simplified system equivalent RC circuit.

2. Energy Harvesting Using Nano-Rectenna: In this section, we study the nanonetwork energy harvesting system using a CNT nanorectenna and an Au/CuO/Cu nano-rectenna. As stated above, since traditional energy harvesting schemes are not available for bodycentric nanonetworks a rectenna-based scheme is promising. If we treat the rectenna as a nano-generator as shown in Fig. 2 (b), it consists of the nano-rectenna e.g. a nanotube rectenna and an ultrananocapacitor. The rectenna is represented by its series resistance Rand output voltage V, (from an EM wave), which is rectified by the diode to supply a DC charging current to a ultra-nanocapacitor C_{cap} .

For example in [8], the CNT rectenna is as shown in Fig. 3, and the CNTs behave as antennas with their small tip areas acting as rectifying diodes. When the CNTs absorb EM radiation, a DC current will be generated after rectification by the tip area. This converted current is used to charge a capacitor [8]. The conversion process continues using the THz signal within the system and ambient free EM so the energy source of such a nano-rectenna generator needs no other specific external power source.

In [7], [9], [19], [20], bowtie dipole nano-rectennas have been proposed, and have the form shown in Fig .4; they are fabricated in gold with lengths of approximately 5-6 µm with two 2-3 µm triangular sections. The antenna thickness is 100 nm, and the nano diodes, made from graphene [9], [19] or MIM [7], are located in the middle of the bowtie antenna gap area, producing the rectenna action. A series of these rectennas can be connected to form a nano-rectenna array shown in Fig. 4. The bowtie dipole antenna receives EM

The diode then rectifies the AC electricity to DC electricity. When connected to an ultra nanocapacitor as is shown in Fig. 2, the rectified DC electricity can be harvested and used by nanosensors.

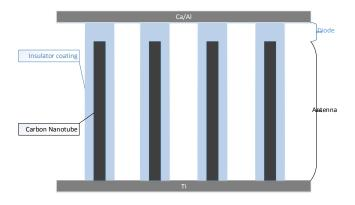


Fig. 3 Schematic diagram of the CNT rectenna. Insulator-coated CNTs are vertically aligned at a density of 10^{10} cm⁻² on a coated metal (Ti) substrate, and with their tips capped with Ca/Al. The CNTs behave as antennas which collect EM waves to the tip areas (which act as diodes), where the waves are converted to direct current.

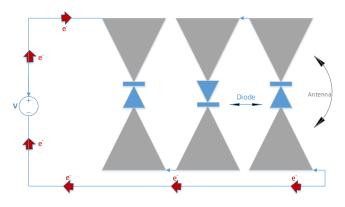


Fig. 4 Schematic diagram of bowtie nano-rectenna array

For the THz frequency range, the nano-rectenna can be analysed using the classical formulas for macroscale devices [21]. The performance of a nano-rectenna is mainly determined by three characteristics, the first and the most important one is responsivity which is defined as the direct current generated by the induced EM radiation power over the rectenna. It represents the amount of DC current that can be induced for a given input AC EM wave power and can be calculated as [22]:

$$\beta = \frac{1}{2} \frac{I''(V_{bias})}{I'(V_{bias})} \tag{1}$$

which is the ratio of the second to the first derivative of the current. For the purpose of energy harvesting, the bias voltage will be set to zero.

The diode resistance is the second important characteristic which determines the performance of the rectenna. Therefore, resistance matching between the antenna and the diode is important. For instance, in [7], the reported rectenna has an antenna resistance of 100

Content may change prior to final publication in an issue of the journal. To cite the paper please use the doi provided on the Digital Library page. radiation and converts the signal to AC current flow to the nano diode. Ω and a diode resistance of 500 Ω which results in a relatively good match.

> Thirdly, the diode's cut-off frequency is another important characteristic. The rectenna EM wave absorption efficiency is limited by this cut-off frequency, all frequencies lower than this frequency can be harvested. Moreover, for a nano antenna, the required frequency is in the THz range. The cut-off frequency of a rectenna can be calculated using:

$$f_c = \frac{1}{2\pi R_{rec} C_p} \tag{2}$$

where R_{rec} is the rectenna's equivalent resistance, C_D is the capacitance of the diode (determined from the standard expression in terms of the device permittivity and physical dimensions).

The DC current that generated by the rectenna can be calculated from:

$$I = [I(V_{bias}) + \frac{1}{2} \frac{\beta}{R_{s}} V_{ac}^{2}]$$
(3)

where V_{ac} is the input AC voltage and R_d is the rectifier differential resistance.

Otherwise, the current generated by the rectenna can also be calculated based on the input power from:

$$I = P_{in} A_{eff} \eta_a \beta \eta_c \tag{4}$$

where P_{in} is the input EM wave power, A_{eff} is the effective area of the antenna, η_a is the absorption efficiency of the antenna and η_c is the rectenna coupling efficiency.

$$\eta_{c} = 4 \frac{\frac{R_{a}R_{d}}{\left(R_{a} + R_{d}\right)^{2}}}{1 + \left(2\pi f \frac{R_{a}R_{d}}{R_{a} + R_{d}}C\right)^{2}}$$
(5)

where f is the frequency of the radiation received by the antenna and R_a is the resistance of the antenna.

The DC voltage generated from the rectenna can be calculated as:

$$V_{D} = -\frac{1}{2}\beta V_{opt}^{2}$$
(6)

where *V*_{opt} is the AC output voltage of the antenna.

Therefore, the output power of the rectenna can be calculated from the formula below:

$$P_{out} = -\frac{\beta^2 V_{opt}^4}{16R_d} \tag{7}$$

3. Output Power Analysis and Comparisons: According to the results reported in [8], the output voltage generated by the CNT rectenna is of the order of tens of millivolts. For instance, the output 3

Content may change prior to final publication in an issue of the journal. To cite the paper please use the doi provided on the Digital Library page. power using a 1064 nm input EM wave can be calculated based on the results obtained from [8], which are $V_{opt} = 68 \text{ mV}$, $\beta = 0.4$ A W⁻¹, and $R_d = 80 \Omega$, permitting calculation of the output power of the rectenna from (7) as 2.67 nW. In accordance with [3], [23], a femtosecond pulse based channel access scheme will be applied to the nanonetwork, shown in Fig.5, those digits "1" are transmitted using 100 fs (i.e. $T_p=100fs$) long pulse while digits "0" are transmitted as silence. For example, in Fig.5 the sequence "110100" is transmitted. According to [14], the required peak pulse power is reported to be 1 to $10 \,\mu\text{W}$ (i.e. 10^{-18} J of energy). As the separation time among adjacent bits (symbol duration) is 1000 times the pulse duration (T_s =100ps), the average power will be brought back to the nW level [12]. Thus, the output power of the CNT rectenna is able to satisfy the power requirement of the system. In [7], the reported rectenna performs with a responsivity of 5 A W⁻¹ and resistance of 500 Ω at zero bias. The contact area of the diode is $0.0045 \,\mu\text{m}^2$, with a 7 nm thickness and relative dielectric constant of CuO is 18.1. Using these values gives the diode's capacitance as 10⁻¹⁶ F. The rectenna coupling efficiency can, therefore, be calculated from (3) to be 17.4% operating with a 28.3 THz EM input. As is reported in [24], the effective area of the antenna is 37.5 μ m² and the absorption efficiency is 37%. When 49 $mW \cdot mm^{-2}$ power input to the rectenna, according to (4), the output DC current is 0.47µA and hence the calculated power output of this single nano-rectenna is 0.11 nW.




Fig. 5 Transmitting the sequence "110100" with a pulse duration of 100 fs and symbol duration of 100 ps.

According to the previous results computed for the CNT rectenna, it can generate a power output of nearly 3 nW with CNT area of 5×10^{-5} cm^2 or 5000 μm^2 which contains about 10⁸ nanotube rectennas. While the single bowtie rectenna is 10.6 µm long with a 50° bow angle and the size is reported to be around $37.5 \,\mu\text{m}^2$. However, the target size of the implantable nanosensors is expected to be 10 to 1000 μ m², hence, the CNT rectenna is better for use in powering on body devices whilst the bowtie rectenna can be used for implantable nanodevices. As the power output of a single bowtie rectenna is 0.11 nW, if we use an array of these rectennas the required power and size can be satisfied. More elements connected in series can increase the production of current and power, Fig. 6 illustrates the energy production ability for different number of array elements. We assume that the rectenna array consists of 25 elements, which are all perfectly coupled to give a maximum output power of 2.75 nW. As is shown in Fig. 1, the rectenna is treated as a generator with an ideal power source V and resistance R. The charging voltage to the ultra-capacitor is

$$V_{c} = V(1 - e^{-\frac{t}{RC_{cap}}})$$
(8)

The energy that is stored in the ultra-nanocapacitor is then calculated as:

$$E = \frac{1}{2} C_{cap} V_c^2 \tag{9}$$

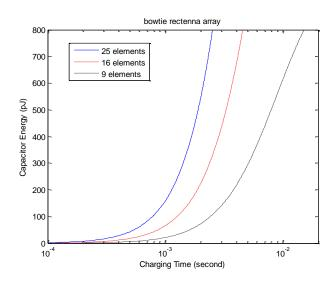


Fig. 6 Energy production ability compassion among different number of array elements for bowtie rectenna

In [10], a 9nF ultra-nanocapacitor (with the areal capacitance of $0.9 \text{mF} \cdot \text{cm}^{-2}$ and a size of 1000 μ m²) was used and the resulting maximum capacity from (9) is about 800 pJ. The harvesting system based on piezoelectric technique takes 50 seconds to charge a 9 nF nanocapacitor for 50Hz external vibrations (i.e. ultrasound) and some 42 minutes using 1 Hz external vibrations [10]-[12]. For a CNT rectenna device, the maximum output voltage reported is 68 mV and for a 25-element bowtie rectenna array it is 170 mV. Therefore, according to (9), bowtie rectenna array delivers more charge than the CNT rectenna. As shown in Fig.7, when both these rectenna devices are used to charge the same ultra-nanocapacitor (9nF) it is apparent that the CNT rectenna takes more time (over 6 minutes) because of its very high junction resistance. While for the bowtie rectenna, the resistance is comparably very small thus it just takes about 6 ms to supply more energy for the capacitor. In [25], a novel 3D structure ultra-capacitor has been demonstrated, which supports an areal capacitance of over 100 mF \cdot cm⁻², for instance, we used a 350 μ m² sized capacitor to compare the charging time for different energy harvesting devices i.e. a CNT rectenna, a 25-element bowtie array rectenna and a piezoelectric nano-generator. According to the results shown in Fig.8, it takes 30 minutes to charge the capacitor reaching 800 pJ energy for a CNT rectenna, and 2.2 seconds, 86 seconds, 71.7 minutes for a 25-element bowtie array rectenna, a piezoelectric nanogenerator with 50 Hz and 1 Hz external vibration, respectively. Therefore, the smallest sized 25-element bowtie rectenna is the most efficient and moreover, this rectenna does not need any external system energy source while producing DC directly from EM signals of broadband frequencies as well as the CNT rectenna. While a piezoelectric generator requires external system driving power (ultrasound) which is a big drawback in contrast to nano-rectennas. However, the piezoelectric nano-generator supplies the highest output voltage i.e. 0.42 V, which enables the application of more requirements for nanosensors. Furthermore, in contrast to an RF rectenna where its antenna and rectifier work independently, the two components of both CNT rectenna and bowtie rectenna are fabricated compactly which can reduce the propagation loss and achieve a good conversion efficiency [7], [8]. Table 1 shows the general properties of different schemes. Note that the total size of a piezoelectric nano-

Content may change prior to final publication in an issue of the journal. generator is comprised of an area of 1000 μm² nanowires, 1000 μm² ambient EM signal without any other system external power source. ultra-capacitor and space for wiring. Finally, our overall aim was to examine the options for nanoscale

Table 1. General	properties	of differe	nt nanoscale	e energy	harvesting
schemes					

Schemes	Size	Output	Energy
		voltage	Source
Piezo(50 Hz)	$>2000 \ \mu m^2$	0.42 V	Ultrasound
			(system
			external)
Piezo(1 Hz)	$>2000 \ \mu m^2$	0.42V	Ultrasound
			(system
			external)
CNT Array	$\sim 5000 \ \mu m^2$	68mV	THz to
	-		optical
Bowtie Array	$\sim 1000 \ \mu m^2$	170mV	~28THz
(25 elements)	-		

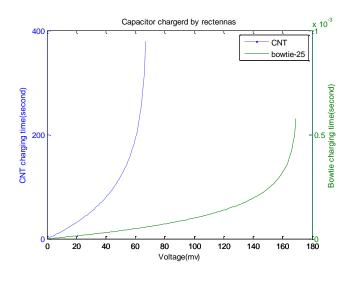


Fig. 7 Time taken for CNT rectenna and 25-element bowtie rectenna array charging the ultra-nano-capacitor, the bowtie rectenna array produce a higher voltage output.

4. Conclusion: In this letter, the options for energy harvesting systems based on nano-rectennas for wireless body-centric nanonetworks have been investigated. The energy harvesting scheme for body-centric nano-networks is developed based on nanoscale rectennas which act as generators in the system. Along with the continuing advancement of the SWIPT technique, the pioneering CNT array rectenna and the bowtie array nano-rectenna open the door for the wireless powering of nanosensors. Since a nano-rectenna is able to power nanosensors without any external system source and its broadband property enables rectenna to be a very efficient and promising way to power implanted and body area nanodevices. The letter has briefly analysed the new energy harvesting mechanism and its application in nanosensor network. The CNT array rectenna can successfully supply the required power of the wireless body-centric area at around 27.5 nW. Moreover, the bowtie array rectenna is of a much smaller size but provides similar power. In this letter, we have also compared the two nano-rectennas with a piezoelectric nano-generator. Although nano-rectennas cannot provide as high a voltage when compared with a piezoelectric nanogenerator, a bowtie nano-rectenna array is much more efficient while producing DC directly from the THz signal within the system and ambient EM signal without any other system external power source. Finally, our overall aim was to examine the options for nanoscale energy harvesting that could be used in healthcare. Thus we have employed relatively simple models for the devices to establish their underlying features. We therefore acknowledge that there is work to be done in the development of simulation models for the rectennas.

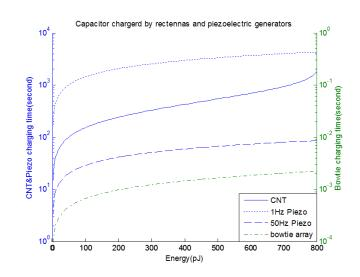


Fig. 8 Time taken for CNT rectenna and 25-element bowtie rectenna array and Piezoelectric nano-generators charging the ultra-nanocapacitor, the bowtie rectenna array is the most efficient while Piezoelectric nano-generator supply the highest output voltage.

6. References:

- I. F. Akyildiz and J. M. Jornet, "The Internet of nano-things," *IEEE Wireless Communications*, vol. 17, no. 6, pp. 58–63, 2010.
- [2] S. Balasubramaniam and J. Kangasharju, "Realizing the Internet of Nano Things: Challenges, Solutions, and Applications," *Computer*, vol. 46, no. 2, pp. 62–68, 2013.
- [3] K. Yang *et al.*, "Numerical Analysis and Characterization of THz Propagation Channel for Body-Centric Nano-Communications," *IEEE Transactions on Terahertz Science and Technology*, vol. 5, no. 3, pp. 419–426, 2015.
- [4] I. F. Akyildiz and J. M. Jornet, "Electromagnetic wireless nanosensor networks," *Nano Communication Networks*, vol. 1, no. 1, pp. 3–19, 2010.
- [5] J. M. Jornet and I. F. Akyildiz, "Channel Modeling and Capacity Analysis for Electromagnetic Wireless Nanonetworks in the Terahertz Band," *IEEE Transactions on Wireless Communications*, vol. 10, no. 10, pp. 3211–3221, 2011.
- [6] S. Xu, B. J. Hansen, and Z. L. Wang, "Piezoelectricnanowire-enabled power source for driving wireless microelectronics," *Nat Commun*, vol. 1, p. 93, 2010.
- [7] M. N. Gadalla, M. Abdel-Rahman, and A. Shamim, "Design, optimization and fabrication of a 28.3 THz nano-rectenna for infrared detection and rectification.," *Scientific reports*, vol. 4, p. 4270, 2014.

- Content may change prior to final publication in an issue of the journal. To cite the paper please use the doi provided on the Digital Library page. A. Sharma, V. Singh, T. L. Bougher, and B. A. Cola, "A 1754, 2014. carbon nanotube optical rectenna." *Nature nanotechnology*
- carbon nanotube optical rectenna.," *Nature nanotechnology*, vol. 10, no. 12, pp. 1027–1032, 2015.

[8]

- [9] Z. Zhu, S. Joshi, and G. Moddel, "High Performance Room Temperature Rectenna IR Detectors Using Graphene Geometric Diodes," *IEEE Journal of Selected Topics in Quantum Electronics*, vol. 20, no. 6, pp. 70–78, 2014.
- [10] J. M. Jornet and I. F. Akyildiz, "Joint Energy Harvesting and Communication Analysis for Perpetual Wireless Nanosensor Networks in the Terahertz Band," *IEEE Transactions on Nanotechnology*, vol. 11, no. 3, pp. 570–580, 2012.
- [11] J. M. Jornet, "A joint energy harvesting and consumption model for self-powered nano-devices in nanonetworks," in *Communications (ICC), 2012 IEEE International Conference* on, pp. 6151–6156.
- [12] M. Donohoe, S. Balasubramaniam, B. Jennings, and J. M. Jornet, "Powering In-Body Nanosensors With Ultrasounds," *IEEE TRANSACTIONS ON NANOTECHNOLOGY*, vol. 15, no. 2, 2016.
- [13] L. R. Varshney, "Transporting information and energy simultaneously," in 2008 IEEE International Symposium on Information Theory, pp. 1612–1616.
- [14] X. Zhou, R. Zhang, and C. K. Ho, "Wireless Information and Power Transfer: Architecture Design and Rate-Energy Tradeoff," *IEEE Transactions on Communications*, vol. 61, no. 11, pp. 4754–4767, 2013.
- [15] P. Grover and A. Sahai, "Shannon meets tesla: Wireless information and power transfer," in *IEEE International Symposium on Information Theory - Proceedings*, 2010, pp. 2363–2367.
- [16] Y. Chen, R. Shi, W. Feng, and N. Ge, "AF Relaying with Energy Harvesting Source and Relay," *IEEE Transactions on Vehicular Technology*, vol. 9545, no. c, pp. 1–1, 2016.
- [17] Y. Chen, R. Shi, W. Feng, and N. Ge, "AF Relaying With Energy Harvesting Source and Relay," *IEEE Transactions on Vehicular Technology*, vol. 66, no. 1, pp. 874–879, 2017.
- [18] S. Young-Ho and C. Kai, "A high-efficiency dual-frequency rectenna for 2.45- and 5.8-GHz wireless power transmission," *IEEE Transactions on Microwave Theory and Techniques*, vol. 50, no. 7, pp. 1784–1789, 2002.
- [19] Z. Zhu, S. Joshi, S. Grover, and G. Moddel, "Graphene geometric diodes for terahertz rectennas," *Journal of Physics D: Applied Physics*, vol. 46, no. 18, p. 185101, 2013.
- [20] M. N. Gadalla and A. Shamim, "28.3THz bowtie antenna integrated rectifier for infrared energy harvesting," in *Microwave Conference (EuMC)*, 2014 44th European, pp. 652–655.
- [21] S. Grover and G. Moddel, "Applicability of Metal/Insulator/Metal (MIM) Diodes to Solar Rectennas," *IEEE Journal of Photovoltaics*, vol. 1, no. 1, pp. 78–83, 2011.
- [22] B. M. Kale, "Electron Tunneling Devices In Optics," *Optical Engineering*, vol. 24, no. 2, p. 242267-242267-, 1985.
- [23] J. M. Jornet and I. F. Akyildiz, "Femtosecond-Long Pulse-Based Modulation for Terahertz Band Communication in Nanonetworks," *IEEE Transactions on CommunicationsCommunications*, vol. 62, no. 5, pp. 1742–

- [24] F. J. González and G. D. Boreman, "Comparison of dipole, bowtie, spiral and log-periodic IR antennas," *Infrared Physics & Technology*, vol. 46, no. 5, pp. 418–428, 2005.
- [25] A. Ferris, S. Garbarino, D. Guay, and D. Pech, "3D RuO2 Microsupercapacitors with Remarkable Areal Energy," *Advanced Materials*, vol. 27, no. 42, pp. 6625–6629, 2015.