Standard In ALL PREMIER Buildings

30-year metal roofing. 2"x 6" floor joists set into notched 4"x 6" ground skids. 5/8" tongue and groove flooring. 3/4" tongue and groove flooring in All Garages. 3/8" industry leading siding. All buildings are sprayed with colored urethane coating. Truss plates on doors & trusses for maximum durability. Standard wooden doors are 70" wide and double-opening. Diamond-Plate thresholds. Excluding Cabins

We Accept Credit Cards - No Extra Fees!*





CREATE YOUR OWN PORTABLE BUILDING!

DO YOU NEED A SPECIALIZED BUILDING?

Use our online tool to customize your own shed!

Fully customize the Style, Size, Doors, Windows, Exterior, Colors and Flooring & Interior!

shedview.premierbuildings.us

PERMIT INFORMATION:

Premier Buildings is not responsible for building permits and homeowners association rules and covenants. It is up to the customer to get permits prior to placing order. Customer should be aware of any setbacks and right of ways on property. Customer will incur charges if Premier has to come back and move your building.

DELIVERY INFORMATION: 10-15 business days for on-lot, and 25-30 BUSINESS DAYS (weather and business flow pending) for custom builds. A delivery professional will contact you a few days to schedule your delivery date and time. Premier Buildings is not responsible for for permits, code restrictions, damage to yards, driveways, or underground utilities. It is up to the customer to ensure that ground conditions are suitable. Free Delivery includes one trip within 50 mile radius of any Premier dealer location. Pressure-Treated Wooden Blocks for leveling up to 18 inches are provided. Concrete blocks may be used but must be provided by customer.

RENT TO OWN:

RENT TO OWN (RTO) was established as an alternative to mini-warehousing. Our no-strings plan allows you to have your own storage facility, extra office space, or even your own get-away right in your backyard. No matter what your need or when, the low monthly rental rates are comparable to mini-warehousing rates per square foot. You are not required to fill out a credit application, nor are you required to keep your building. All Rent To Own payment prices include Basic RTO Payment Protection Plans. Ask dealer for details.

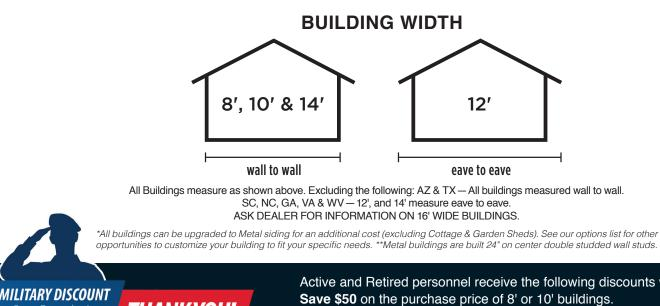
5 YEAR PROTECTION PLUS+ CASH COST: \$220 PAYMENT: \$10.19/36 MONTHS PAYMENT: \$9.17/48 MONTHS 4 YEAR - CASH COST: \$120 3 YEAR - CASH COST: \$108 PAYMENT: \$5/48 MONTHS PAYMENT: \$5/36 MONTHS

RTO ASSURANCE PLUS+ COVERAGE. What does that mean to you and your building?

Add RTO Assurance Plus+ for a small monthly fee and take the worry out of unseen mishaps with your building. Coverage includes replacement of destroyed building with the same model number. Customer pays for material and RTO Assurance Plus+ covers labor front to back but not limited to: Broken Windows, Busted Siding, Damaged Roof, Door Handles (Mailed at No Cost), Door Knobs (Mailed at No Cost), Hinges, Tie Rods, One Time Building Re-Leveling

WARRANTY PHONE: (844) 879-1468

RTO Assurance



OPTIONAL DOOR & WINDOW UPGRADES



18"x23" Window 3'x3' Window \$100.00 \$105.00 2'x3' Window *\$90.00*





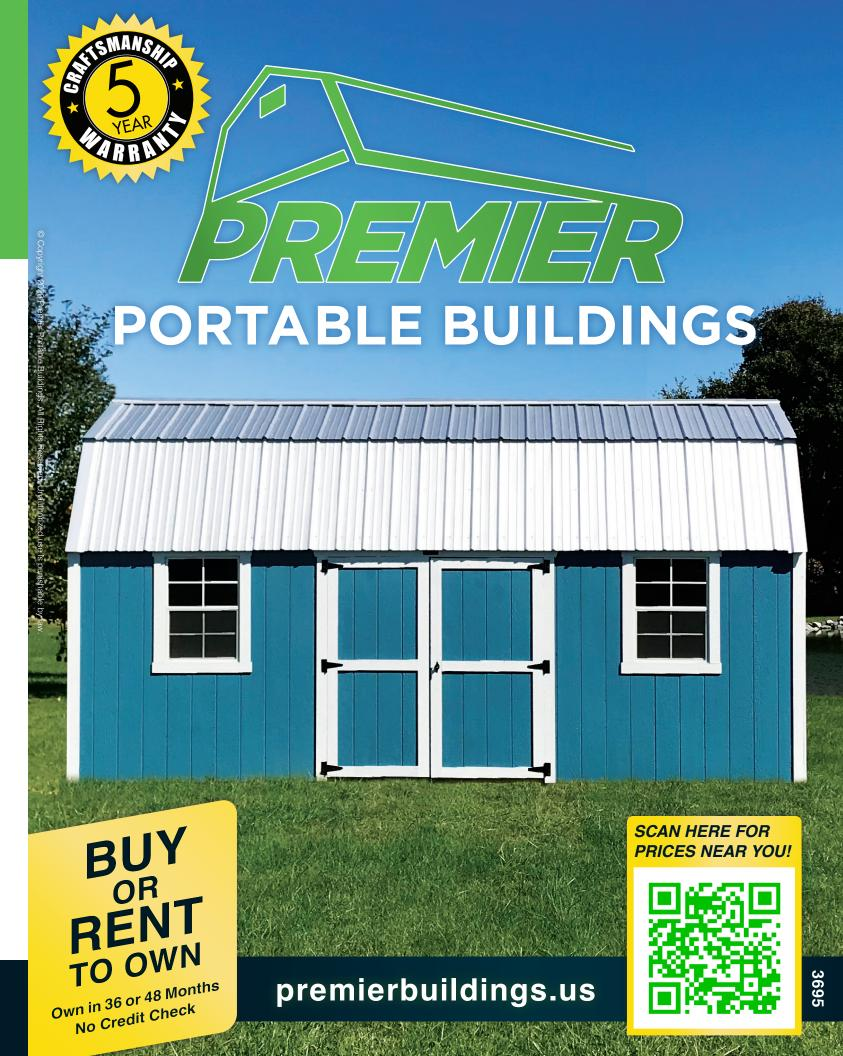
OPTIONS & PRICING





ADD A 3 YEAR or 4 YEAR STANDARD PLAN FOR AS LITTLE AS \$5 PER MONTH! Building must be deemed completely destroyed for replacement of building. Pictures required. Does NOT include personal contents

Active and Retired personnel receive the following discounts with Military ID: Save \$100 on the purchase price of 12' or larger buildings. Military discount not available on used buildings or combined with other discounts.






BUY OR RENT TO OWN!



SCAN ME!

NO CREDIT CHECK!





SCAN ME!

URETHANE COLOR OPTIONS (Colors may vary)



6'–8' Wide	\$100	14'\$40	0
10'	\$200	16'\$50	0
12'	\$300		

Center Cabin CC

Standard Features: The Center Cabin includes 8' Wide Porch (option to upgrade to a 12' Wide Porch) with Increased Porch Height, Low Pitched Gable Roof, 92" Interior Wall Height, Three 2'x3' Windows with Latches/Screens, and 9-Lite 36"x78" Door with Lock and Keys. Center porch location creates a great natural separation inside. Add some special touches to your own Center Cabin today! Also available in Center Lofted Barn Cabin ask your dealer for details.

with Latches/Screens with New Optimal

Cross Wind Location on Both Sides of the

Building, 78" 9-Lite Door with Lock and Keys.







Standard Features: The Center Lofted Cabin includes a 8' wide porch with increased porch height. Three 2'x3' windows with latches and screens as well as a 78" 9-Lite door with lock and keys. Two Reinforced Lofted spaces located on opposite ends of the interior.



SCAN ME!

METAL COLOR OPTIONS (Colors may vary)



UPGRADE TO METAL SIDING

Upgrade 8'-10' Wide Building to Metal\$500.00	Upgrade 14' Wide Building to Metal\$900.00
Upgrade 12' Wide Building to Metal\$700.00	

Metal upgrade includes Fiberglass Double Door Option, wall studs on 24" centers, and OSB Walls.

*16' Wide Metal Upgrade only available in certain regions, ask dealer for details. Trim color matches Roof color. Actual colors may vary from those displayed.